

San Francisco Community College District City College of San Francisco

Human Resources Department

HIRING DATA REPORT

Fall 2015 - Spring 2016 & Fall 2016 (as of 08/25/16)

&

EMPLOYEE DATA REPORT Fall 2015



Copyright 2016 CCSF – Human Resources Department

FALL 2015, SPRING 2016 & FALL 2016 (as of 08/25/16)

HIRING DATA REPORT & EMPLOYEE DATA REPORT

EXECUTIVE SUMMARY

The Human Resources Department (HR) oversees the hiring process for all District personnel. The *Fall 2015, Spring 2016, and Fall 2016* (as of 8/25/16) Hiring Data Report contains data reflecting new employee hires by employee type, gender, ethnicity, and EEOC categories: disabled, gay/lesbian, and veteran. The EEO data is generated from the volunteer demographic data provided by applicants during the application stage of a hiring process, and from the volunteer demographic data provided by new hires during the onboarding process.

Data representing the hiring of Full-time Tenure-Track positions for the FPAC 2014 and FPAC 2015 cycles is also included.

The *Fall 2015 Employee Data Report:* is formatted from the data provided to the State Chancellor's Office by the District's IT and Research & Planning Departments. This data represents the number of current employees for the specified term, sorted by department, employee type, gender, and ethnicity.

The Human Resources Department has actively recruited for administrative, faculty and classified positions. We advertise in various advertising media with the goal of increasing and diversifying our applicant pools. These include, but are not limited to: California Community College Registry, education publications such as the *Chronicle of Higher Education*, newspapers, trade journals, and on various employment websites and job boards: Insidehighered.com, Higheredjobs.com, sfbay.craigslist.org, AsiansinHigherEd.com, IMDiversity.com, BlacksinHigherEd.com, HispanicsinHigherEd.com., etc. Additionally, the HR staff works with the hiring departments to identify targeted, discipline-specific advertisement in trade journals, job boards, websites, etc.

Nonetheless, we are experiencing smaller applicant pools than in prior years. We believe this may be due to the District's accreditation status as well as the Bay Areas and state's low unemployment rate.

Additionally and most notable in the hiring of classified employees, ongoing salary increases by the City and County of San Francisco impact the College's ability to compete and retain employees. New hires use employment with the District as a foothold into the City and County of San Francisco Civil Service System, transferring their employment with the College to other City and County of San Francisco departments.

FALL 2015, SPRING 2016 & FALL 2016 (as of 08/25/16)

HIRING DATA REPORT & EMPLOYEE DATA REPORT

HIRING DATA REPORT Pages 1 - 93

The tables and pie charts depicted on pages 1-30 depict data representing the Fall 2015, Spring 2016, and Fall 2016 (as of 08/25/16) hires of administrators, faculty and classified staff, identified by gender, ethnicity, and the following EEO categories: disabled, gay/lesbian, and veteran.

Included in the data represented on pages 11 and 12 is the hiring of Full-time Tenure-Track positions for the FPAC 2014 and FPAC 2015 cycles.

The Administrative and Classified data also includes a table and pie chart representing position movement reflecting promotions and changes in job classifications for current College employees including, but not limited to, Civil Service status change and expired, limited tenure.

The Classified hiring has focused on the classified positions prioritized through the VRG process as follows: 2013/14: 16 positions; 2014/15: 13 positions; and 2015/16 14 positions. This data is reflected on pages 17-28.

The **Applicant Status Screening Reports** contain a breakdown of the applicant statuses for full-time faculty positions and administrative positions.

Positions Applicant Status Screening Reports pages 31 - 91

For EEO purposes, applicants are tracked by gender and ethnicity at each hiring process. This process commences from the beginning of a hiring process - total applications received --and continues at various stages until a finalist(s) is selected for the position(s).

Search Committee Composition Report pages 92 - 93

The **Search Committee Members Report** contains a breakdown of committee members by ethnicity and gender that served on the full-time faculty and administrative hiring committees.

F15 - EMPLOYEE DATA REPORT Pages 94 - 106

The *Employee Data Report: F15* contains statistics on the number of employees sorted by employee type, gender, and ethnicity and is provided to the State Chancellor's Office by the District's IT and Research & Planning Departments. This data is compiled in November of every year. The Fall 2016 data will be compiled this November 2016 and reflected in the Fall 2016 – Spring 2017 Employee Data Report.

TABLE OF CONTENTS

Hiring Data Report	Pages 1 - 12
FT Faculty Data	Pages 1 - 12
PT Faculty Data	Pages 13 - 16
Classified Employee Data	Pages 17 - 28
Administrative Hiring Data	Pages 29 – 30
Applicant Status Screening Reports	Pages 31 - 91
FT Tenure-Track Faculty Postings	Pages 31 – 59
Administrative Job Postings	Pages 60 - 75
Applicant by Ethnicity by Job Postings	Pages 76 - 91
Search Committee Composition Report	Pages 92 – 93
Fall 2015 Employee Data Report	Pages 94 - 106

HIRING DATA REPORT

Fall 2015
Spring 2016
Fall 2016 (as of 08/25/16)

FPAC 2014 FT Tenure-Track hires FPAC 2015 FT Tenure-Track hires

FULL-TIME FACULTY NEW HIRES (FALL 2015 - SPRING 2016)

NEW FULL-TIME FACULTY

HIRING SUMMARY

FALL 2015

Total Full-Time New Hires:	21	
Tenure-Track	18	86%
Long-Term Substitute	2	10%
Categorically-Funded	1	5%
Full-Time New Hires:	18	
Female	12	67%
Male	6	33%
Asian	4	22%
Caucasian	9	50%
Latino/a	2 3	11%
Other/Unknown	3	17%
Disabled	0	
Gay/Lesbian	3	17%
Veteran	0	
Long-Term Substitute:	2	
Female	2	100%
Caucasian	1	50%
Latino/a	1	50%
Categorically Funded FT Hire:	1	
Female	1	100%
Latino/a	1	100%
Latino, a	1	10070

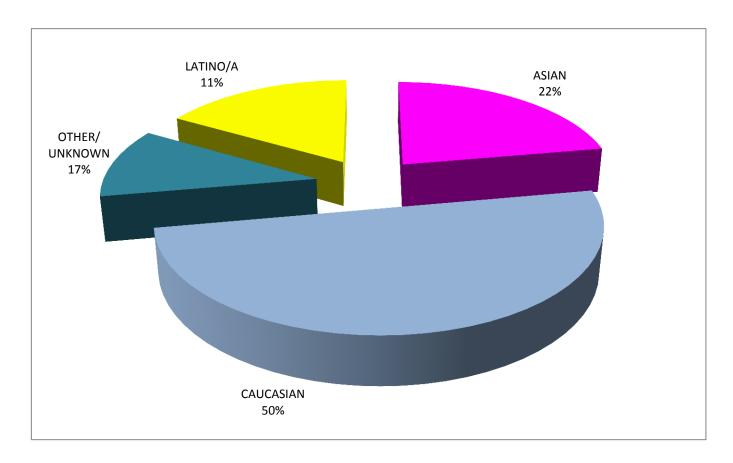
TENURE-TRACK NEW HIRES

Fall 2015

ETHNICITY / GENDER / EEO DATA

		ICAN RICAN	AS	IAN	CAUC	CASIAN	FILI	PINO	LAT	INO/A		TIVE RICAN	OTI UNKN	HER/ NOWN		IFIC NDER		HEAST SIAN	_	L FILLED ITIONS
	#	PCT.	#	PCT.	#	PCT.	#	PCT.	#	PCT.	#	PCT.	#	PCT.	#	PCT.	#	PCT.	#	PCT.
FEMALE	0	0%	3	17%	5	28%	0	0%	1	6%	0	0%	3	17%	0	0%	0	0%	12	67%
MALE	0	0%	1	6%	4	22%	0	0%	1	6%	0	0%	0	0%	0	0%	0	0%	6	33%
TOTAL	0	0%	4	22%	9	50%	0	0%	2	11%	0	0	3	17%	0	0	0	0	18	100%
DISABLED	0	0%	0	0%	0	0%	0	0%	0	0%	0	0%	0	0%	0	0%	0	0%	0	0%
GAY/LESBIAN	0	0%	0	0%	2	11%	0	0%	1	6%	0	0%	0	0%	0	0%	0	0%	3	17%
VETERAN	0	0%	0	0%	0	0%	0	0%	0	0%	0	0%	0	0%	0	0%	0	0%	0	0%

Note: Percentages may not be exact due to rounding.



LONG-TERM SUBSTITUTE FACULTY NEW HIRES

Fall 2015

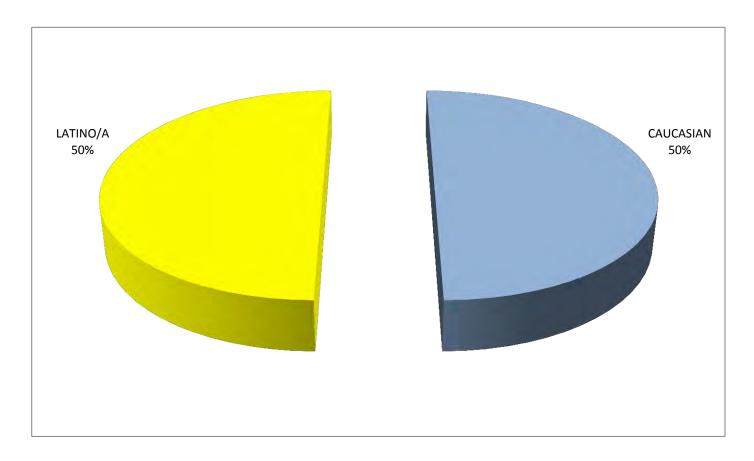
ETHNICITY / GENDER / EEO DATA

		RICAN									NAT		ОТН		_			-	_	L FILLED
	AME	RICAN	AS	IAN	CAUC	ASIAN	FILI	PINO	LAT	INA/O	AME	RICAN	UNKN	IOWN	ISLAN	DER	AS	IAN	POS	SITIONS
	#	PCT.	#	PCT.	#	PCT.	#	PCT.	#	PCT.	#	PCT.	#	PCT.	#	PCT.	#	PCT.	#	PCT.
FEMALE	0	0%	0	0%	1	50%	0	0%	1	50%	0	0%	0	0%	0	0%	0	0%	2	100%
MALE	0	0%	0	0%	0	0%	0	0%	0	0%	0	0%	0	0%	0	0%	0	0%	0	0%
TOTAL	0	0%	0	0%	1	50%	0	0%	1	50%	0	0%	0	0%	0	0%	0	0%	2	100%
DISABLED	0	0%	0	0%	0	0%	0	0%	0	0%	0	0%	0	0%	0	0%	0	0%	0	0%
GAY/LESBIAN	0	0%	0	0%	0	0%	0	0%	0	0%	0	0%	0	0%	0	0%	0	0%	0	0%
VETERAN	0	0%	0	0%	0	0%	0	0%	0	0%	0	0%	0	0%	0	0%	0	0%	0	0%

CAUCA LATINO,

TOTAL 50% 50%

Note: Percentages may not be exact due to rounding.



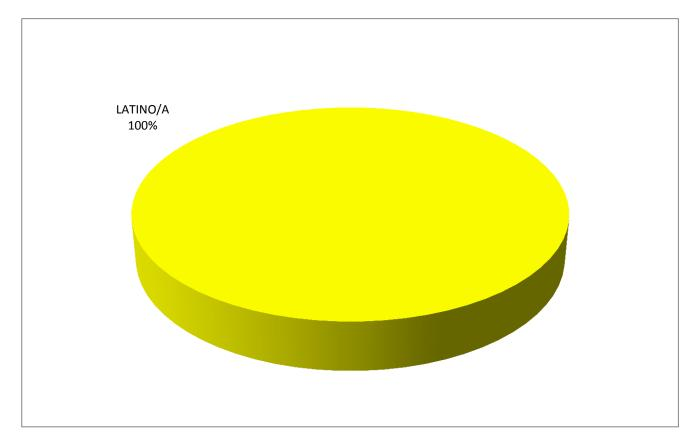
CATEGORICAL FUNDED FT FACULTY NEW HIRES

Fall 2015

ETHNICITY / GENDER / EEO DATA

		RICAN RICAN	AS	IAN	CAUC	SASIAN	FILI	PINO	LAT	INA/O	NAT AMER		OTH UNKN		_	_		HEAST IAN	_	L FILLED SITIONS
	#	PCT.	#	PCT.	#	PCT.	#	PCT.	#	PCT.	#	PCT.	#	PCT.	#	PCT.	#	PCT.	#	PCT.
FEMALE	0	0%	0	0%	0	0%	0	0%	1	100%	0	0%	0	0%	0	0%	0	0%	1	100%
MALE	0	0%	0	0%	0	0%	0	0%	0	0%	0	0%	0	0%	0	0%	0	0%	0	0%
TOTAL	0	0%	0	0%	0	0%	0	0%	1	100%	0	0%	0	0%	0	0%	0	0%	1	100%
DISABLED	0	0%	0	0%	0	0%	0	0%	0	0%	0	0%	0	0%	0	0%	0	0%	0	0%
GAY/LESBIAN	0	0%	0	0%	0	0%	0	0%	0	0%	0	0%	0	0%	0	0%	0	0%	0	0%
VETERAN	0	0%	0	0%	0	0%	0	0%	0	0%	0	0%	0	0%	0	0%	0	0%	0	0%

Note: Percentages may not be exact due to rounding.



NEW FULL-TIME FACULTY

HIRING SUMMARY

SPRING 2016

Total Full-Time New Hires: 17

Tenure-Track Long-Term Substitute Categorically-Funded	16 1 0	94% 6%
Full-Time New Hires: Female Male	16 12 4	75% 25%
African American Asian Caucasian Latino/a	4 1 9 2	25% 6% 56% 13%
Disabled Gay/Lesbian Veteran	2 0 0	13%
Long-Term Substitute:	1	
Female Latino/a	1 1	100% 100%
Disabled	1	100%

0

0

Gay/Lesbian

Veteran

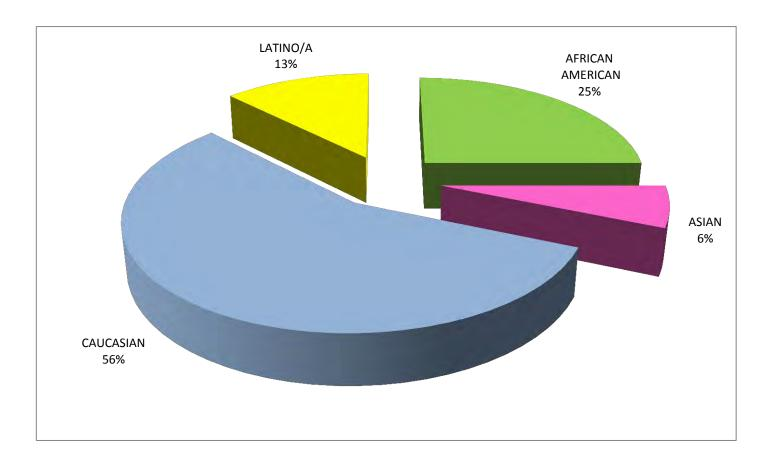
TENURE-TRACK NEW HIRES

Spring 2016

ETHNICITY / GENDER / EEO DATA

		ICAN RICAN	AS	IAN	CAUC	CASIAN	FILI	PINO	LAT	INO/A	,	TIVE RICAN	OTH UNKN	IER/ NOWN	PAC ISLA			HEAST SIAN	_	L FILLED ITIONS
	#	PCT.	#	PCT.	#	PCT.	#	PCT.	#	PCT.	#	PCT.	#	PCT.	#	PCT.	#	PCT.	#	PCT.
FEMALE	4	25%	0	0%	6	38%	0	0%	2	13%	0	0%	0	0%	0	0%	0	0%	12	75%
MALE	0	0%	1	6%	3	19%	0	0%	0	0%	0	0%	0	0%	0	0%	0	0%	4	25%
TOTAL	4	25%	1	6%	9	56%	0	0%	2	13%	0	0	0	0%	0	0	0	0	16	100%
DISABLED	1	6%	0	0%	0	0%	0	0%	1	6%	0	0%	0	0%	0	0%	0	0%	2	13%
GAY/LESBIAN	0	0%	0	0%	0	0%	0	0%	0	0%	0	0%	0	0%	0	0%	0	0%	0	0%
VETERAN	0	0%	0	0%	0	0%	0	0%	0	0%	0	0%	0	0%	0	0%	0	0%	0	0%

Note: Percentages may not be exact due to rounding.



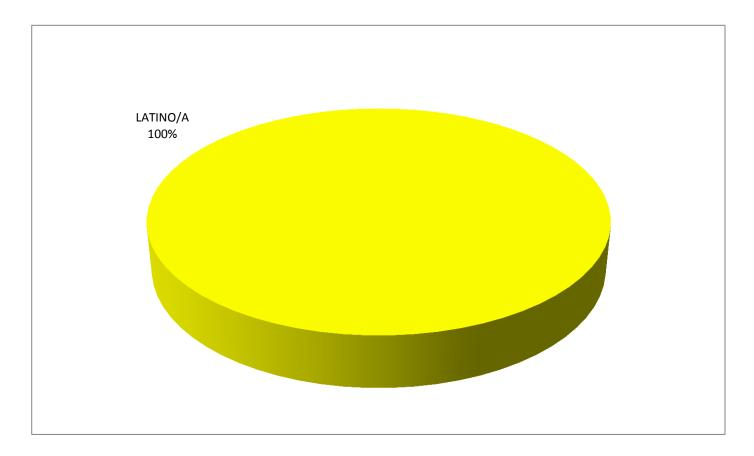
LONG-TERM SUBSTITUTE FACULTY NEW HIRES

Spring 2016

ETHNICITY / GENDER / EEO DATA

	AFR	RICAN									NAT	TIVE	ОТН	ER/	PAC	IFIC	SOUTI	HEAST	TOTA	L FILLED
	AME	RICAN	AS	IAN	CAUC	ASIAN	FILI	PINO	LAT	INA/O	AMEI	RICAN	UNKN	IOWN	ISLAN	DER	AS	IAN	POS	SITIONS
	#	PCT.	#	PCT.	#	PCT.	#	PCT.	#	PCT.	#	PCT.	#	PCT.	#	PCT.	#	PCT.	#	PCT.
FEMALE	0	0%	0	0%	0	0%	0	0%	1	100%	0	0%	0	0%	0	0%	0	0%	1	100%
MALE	0	0%	0	0%	0	0%	0	0%	0	0%	0	0%	0	0%	0	0%	0	0%	0	0%
TOTAL	0	0%	0	0%	0	0%	0	0%	1	100%	0	0%	0	0%	0	0%	0	0%	1	100%
DISABLED	0	0%	0	0%	0	0%	0	0%	0	0%	0	0%	0	0%	0	0%	0	0%	0	0%
GAY/LESBIAN	0	0%	0	0%	0	0%	0	0%	0	0%	0	0%	0	0%	0	0%	0	0%	0	0%
VETERAN	0	0%	0	0%	0	0%	0	0%	0	0%	0	0%	0	0%	0	0%	0	0%	0	0%

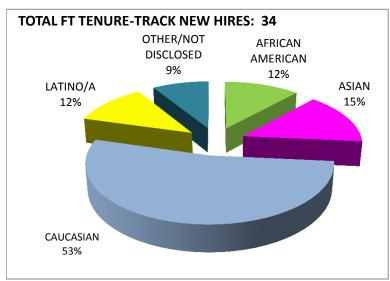
Note: Percentages may not be exact due to rounding.

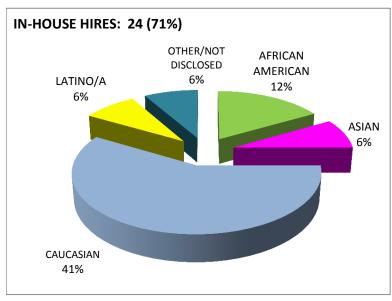


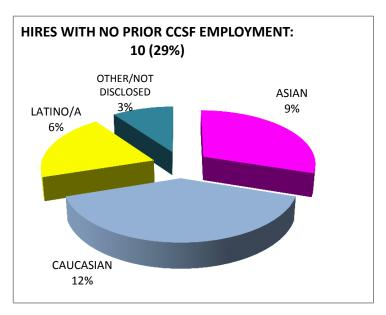
FT TENURE-TRACK FACULTY HIRES

Fall 2015 - Spring 2016

	AFR	ICAN									NAT	TIVE	OT	HER/	PAC	CIFIC	SOUT	HEAST	TOTA	L FILLEI
	AME	RICAN	AS	IAN	CAUC	CASIAN	FILI	PINO	LATI	NO/A	AMEI	RICAN	UNK	NOWN	ISLA	NDER	AS	IAN	POS	SITIONS
TOTAL HIRES	#	%	#	%	#	%	#	%	#	%	#	%	#	%	#	%	#	%	#	%
FEMALE	4	12%	3	9%	11	32%	0	0%	3	9%	0	0%	3	9%	0	0%	0	0%	24	71%
MALE	0	0%	2	6%	7	21%	0	0%	1	3%	0	0%	0	0%	0	0%	0	0%	10	29%
TOTAL	4	12%	5	15%	18	53%	0	0%	4	12%	0	0%	3	9%	0	0%	0	0%	34	100%
INHOUSE HIRES	#	%	#	%	#	%	#	%	#	%	#	%	#	%	#	%	#	%	#	%TOT *
FEMALE	4	12%	1	0%	9	26%	0	0%	2	6%	0	0%	2	6%	0	0%	0	0%	18	53%
MALE	0	0%	1	0%	5	15%	0	0%	0	0%	0	0%	0	0%	0	0%	0	0%	6	18%
TOTAL	4	12%	2	6%	14	41%	0	0%	2	6%	0	0%	2	6%	0	0%	0	0%	24	71%
OUTSIDE HIRES	#	%	#	%	#	%	#	%	#	%	#	%	#	%	#	%	#	%	#	%TOT *
FEMALE	0	0%	2	6%	2	6%	0	0%	1	3%	0	0%	1	3%	0	0%	0	0%	6	18%
MALE	0	0%	1	3%	2	6%	0	0%	1	3%	0	0%	0	0%	0	0%	0	0%	4	12%
TOTAL	0	0%	3	9%	4	12%	0	0%	2	6%	0	0%	1	3%	0	0%	0	0%	10	29%
		l l			1							1		1						.1







SFCCD-HR Page 7 B

NEW FULL-TIME FACULTY

HIRING SUMMARY

FALL 2016 (as of 08/25/16)

Total	Full-	Time	New	Hires:	22
--------------	-------	------	-----	--------	----

Tenure-Track Long-Term Substitute Categorically-Funded	21 1 0	95 % 5 %
<u>Full-Time New Hires:</u> Female Male	21 11 10	52% 48%
African American Asian Caucasian Latino/a Pacific Islander Southeast Asian	1 4 13 1 1	5% 19 % 62% 5% 5% 5%
Disabled Gay/Lesbian Veteran	1 2 0	5% 10%
Long-Term Substitute:	1	
Male Latino/a	1	100% 100%
Disabled Gay/Lesbian Veteran	0 1 0	100%

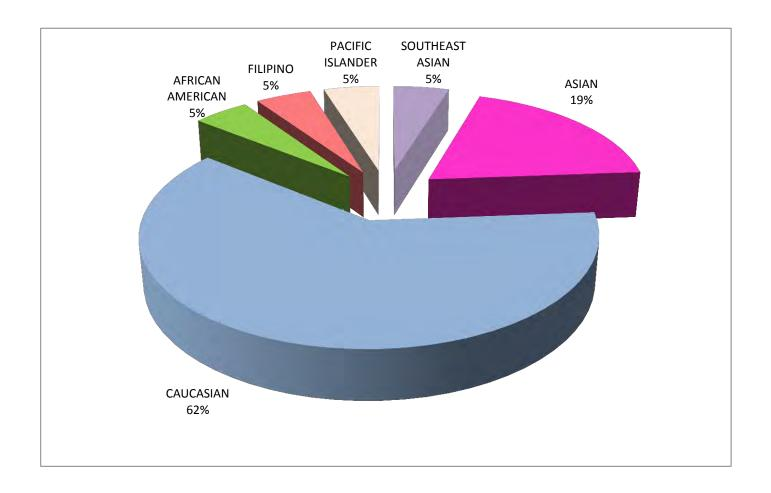
TENURE-TRACK NEW HIRES

Fall 2016 (as of 08/25/16)

ETHNICITY / GENDER / EEO DATA

		ICAN RICAN	AS	IAN	CAUC	CASIAN	FILI	PINO	LAT	INO/A		TIVE RICAN		HER/ NOWN		IFIC NDER		HEAST SIAN	_	L FILLED ITIONS
	#	PCT.	#	PCT.	#	PCT.	#	PCT.	#	PCT.	#	PCT.	#	PCT.	#	PCT.	#	PCT.	#	PCT.
FEMALE	1	5%	3	14%	5	24%	1	5%	0	0%	0	0%	0	0%	0	0%	1	5%	11	52%
MALE	0	0%	1	5%	8	38%	0	0%	0	0%	0	0%	0	0%	1	5%	0	0%	10	48%
TOTAL	1	5%	4	19%	13	62%	1	5%	0	0%	0	0	0	0%	1	5%	1	5%	21	100%
DISABLED	0	0%	0	0%	1	5%	0	0%	0	0%	0	0%	0	0%	0	0%	0	0%	1	5%
GAY/LESBIAN	0	0%	0	0%	1	5%	0	0%	0	0%	0	0%	0	0%	1	0%	0	0%	2	10%
VETERAN	0	0%	0	0%	0	0%	0	0%	0	0%	0	0%	0	0%	0	0%	0	0%	0	0%

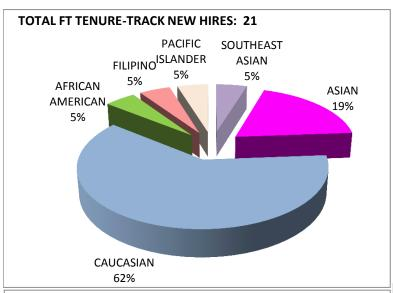
Note: Percentages may not be exact due to rounding.

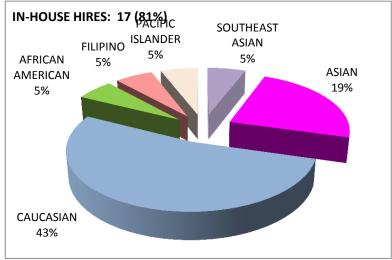


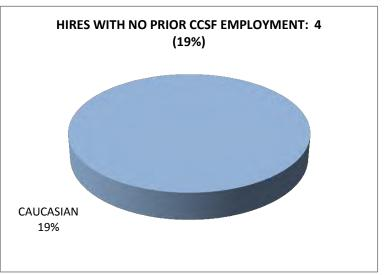
FT TENURE-TRACK FACULTY HIRES

Fall 2016 (as of 08/25/16)

		ICAN										TIVE	_	HER/	_	_		-	-	L FILLED
	AME	RICAN	AS	IAN	CAUC	CASIAN	FILI	PINO	LATI	NO/A	AMEI	RICAN	UNK	NOWN	ISLA	NDER	AS	IAN	POS	SITIONS
TOTAL HIRES	#	%	#	%	#	%	#	%	#	%	#	%	#	%	#	%	#	%	#	%
FEMALE	1	5%	3	14%	5	24%	1	5%	0	0%	0	0%	0	0%	0	0%	1	5%	11	52%
MALE	0	0%	1	5%	8	38%	0	0%	0	0%	0	0%	0	0%	1	5%	0	0%	10	48%
TOTAL	1	5%	4	19%	13	62%	1	5%	0	0%	0	0%	0	0%	1	5%	1	5%	21	100%
INHOUSE HIRES	#	%	#	%	#	%	#	%	#	%	#	%	#	%	#	%	#	%	#	%TOT *
FEMALE	1	5%	3	0%	4	19%	1	5%	0	0%	0	0%	0	0%	0	0%	1	5%	10	48%
MALE	0	0%	1	0%	5	24%	0	0%	0	0%	0	0%	0	0%	1	5%	0	0%	7	33%
TOTAL	1	5%	4	19%	9	43%	1	5%	0	0%	0	0%	0	0%	1	5%	1	5%	17	81%
OUTSIDE HIRES	#	%	#	%	#	%	#	%	#	%	#	%	#	%	#	%	#	%	#	%TOT *
FEMALE	0	0%	0	0%	2	10%	0	0%	0	0%	0	0%	0	0%	0	0%	0	0%	2	10%
MALE	0	0%	0	0%	2	10%	0	0%	0	0%	0	0%	0	0%	0	0%	0	0%	2	10%
TOTAL	0	0%	0	0%	4	19%	0	0%	0	0%	0	0%	0	0%	0	0%	0	0%	4	19%







SFCCD-HR Page 9 B

NEW FULL-TIME FACULTY

HIRING SUMMARY

FPAC 2014 & FPAC 2015 (as of 08/25/16)

	FPAC		FPAC	
	2014		2015	
Female	16	62%	19	58%
Male	10	38%	14	42%
Total	26	100%	33	100%
African American			3	9%
Asian	7	27%	5	15%
Caucasian	13	50%	21	64%
Filipino			1	3%
Latino/a	4	15%		
Other/Not Disclosed	2	8%		
Pacific Islander			1	3%
Southeast Asian			1	3%
Totals	26	100%	33	100%
Disabled			1	3%
Gay/Lesbian	4	15%	2	6%
Veteran				

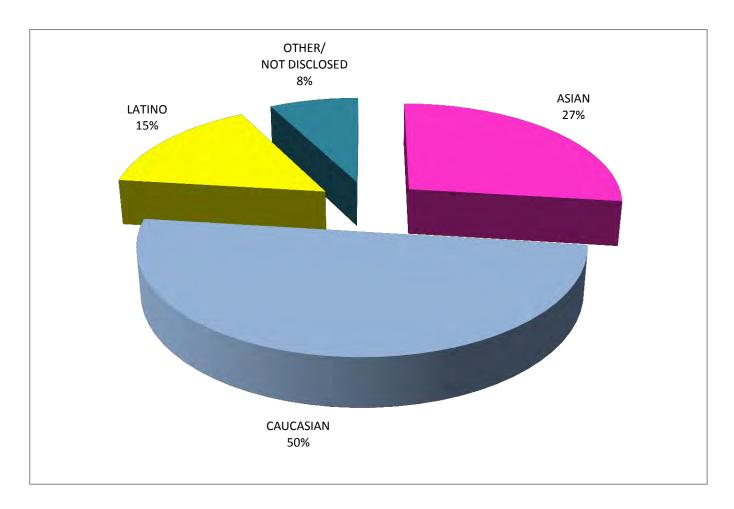
TENURE-TRACK NEW HIRES

FPAC 2014 cycle

ETHNICITY / GENDER / EEO DATA

		ICAN RICAN	AS	IAN	CAUC	CASIAN	FILII	PINO	LAT	INO/A	NAT AMER			HER/ SCLOSE	_	TIFIC NDER		HEAST SIAN	_	L FILLED ITIONS
	#	PCT.	#	PCT.	#	PCT.	#	PCT.	#	PCT.	#	PCT.	#	PCT.	#	PCT.	#	PCT.	#	PCT.
FEMALE	0	0%	6	23%	7	27%	0	0%	1	4%	0	0%	2	8%	0	0%	0	0%	16	62%
MALE	0	0%	1	4%	6	23%	0	0%	3	12%	0	0%	0	0%	0	0%	0	0%	10	38%
TOTAL	0	0%	7	27%	13	50%	0	0%	4	15%	0	0	2	8%	0	0%	0	0%	26	100%
DISABLED	0	0%	0	0%	0	0%	0	0%	0	0%	0	0%	0	0%	0	0%	0	0%	0	0%
GAY/LESBIAN	0	0%	0	0%	4	15%	0	0%	0	0%	0	0%	0	0%	0	0%	0	0%	4	15%
VETERAN	0	0%	0	0%	0	0%	0	0%	0	0%	0	0%	0	0%	0	0%	0	0%	0	0%

Note: Percentages may not be exact due to rounding.



30 positions approved through FPAC; 26 hired; 8 started SP15; 17 started F15; and 1 started F16

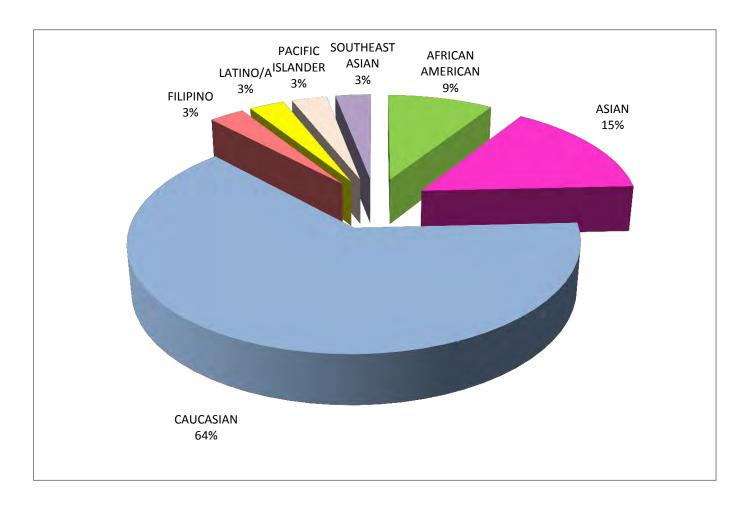
TENURE-TRACK NEW HIRES

FPAC 2015 cycle

ETHNICITY / GENDER / EEO DATA

		ICAN RICAN	ASI	IAN	CAUC	CASIAN	FILII	PINO	LAT	INO/A	NAT AMER			HER/ SCLOSE	_	TIFIC NDER		HEAST SIAN	_	L FILLED ITIONS
	#	PCT.	#	PCT.	#	PCT.	#	PCT.	#	PCT.	#	PCT.	#	PCT.	#	PCT.	#	PCT.	#	PCT.
FEMALE	3	9%	3	9%	10	30%	1	3%	1	3%	0	0%	0	0%	0	0%	1	3%	19	58%
MALE	0	0%	2	6%	11	33%	0	0%	0	0%	0	0%	0	0%	1	3%	0	0%	14	42%
TOTAL	3	9%	5	15%	21	64%	1	3%	1	3%	0	0	0	0%	1	3%	1	3%	33	100%
DISABLED	0	0%	0	0%	1	3%	0	0%	0	0%	0	0%	0	0%	0	0%	0	0%	1	3%
GAY/LESBIAN	0	0%	0	0%	1	3%	0	0%	0	0%	0	0%	0	0%	1	0%	0	0%	2	6%
VETERAN	0	0%	0	0%	0	0%	0	0%	0	0%	0	0%	0	0%	0	0%	0	0%	0	0%

Note: Percentages may not be exact due to rounding.



50 positions approved through FPAC; 33 hired as of 08/25/16 14 started SP16; 19 started F16

PART-TIME FACULTY NEW HIRES (FALL 2015 - SPRING 2016)

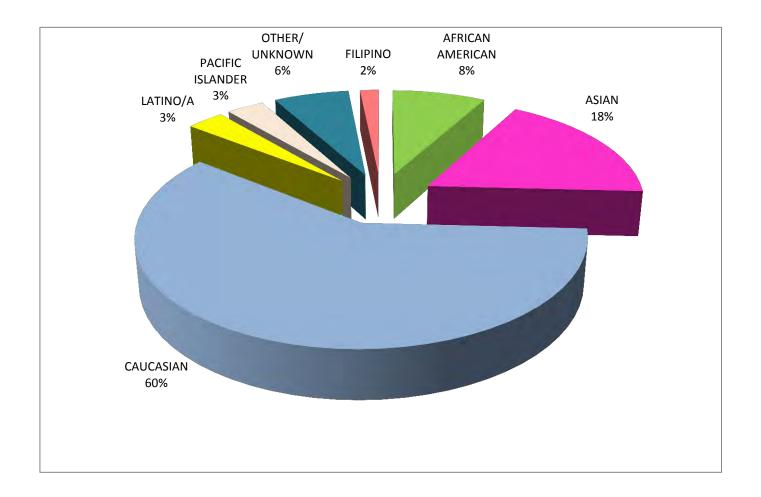
PART-TIME NEW HIRES

Fall 2015

ETHNICITY / GENDER / EEO DATA

		ICAN RICAN	AS	IAN	CAUC	CASIAN	FILI	PINO	LAT	NO/A		ΓΙVE RICAN		HER/ SCLOSED				HEAST SIAN		L FILLED
	#	PCT.	#	PCT.	#	PCT.	#	PCT.	#	PCT.	#	PCT.	#	PCT.	#	PCT.	#	PCT.	#	PCT.
FEMALE	4	6%	6	10%	22	35%	2	3%	2	3%	0	0%	3	5%	1	2%	0	0%	40	65%
MALE	1	2%	5	8%	15	24%	0	0%	0	0%	0	0%	1	2%	0	0%	0	0%	22	35%
TOTAL	5	8%	11	18%	37	60%	2	3%	2	3%	0	0%	4	6%	1	2%	0	0%	62	100%
DISABLED	0	0%	0	0%	0	0%	0	0%	0	0%	0	0%	1	2%	0	0%	0	0%	1	2%
GAY/LESBIAN	0	0%	0	0%	2	3%	0	0%	0	0%	0	0%	0	0%	0	0%	0	0%	2	3%
VETERAN	0	0%	0	0%	0	0%	0	0%	0	0%	0	0%	0	0%	0	0%	0	0%	0	0%

Note: Percentages may not be exact due to rounding.

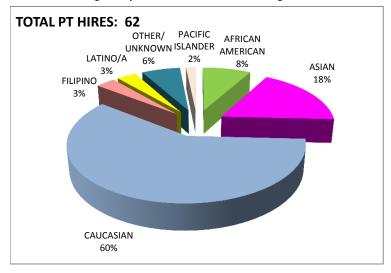


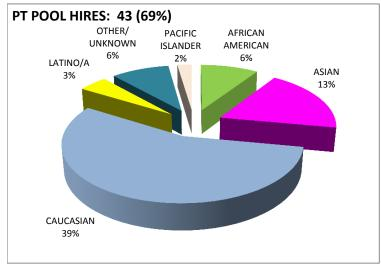
PT FACULTY HIRES

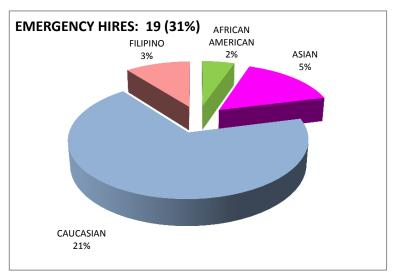
Fall 2015

	AFR	ICAN									NAT	TIVE	ОТ	HER/	PAC	IFIC	SOUT	HEAST	TOTA	L FILLED
	AME	RICAN	AS	IAN	CAUC	CASIAN	FILI	PINO	LATI	INO/A	AMEI	RICAN	OT DI	SCLOSE	ISLA	NDER	AS	SIAN	POS	SITIONS
TOTAL HIRES	#	%	#	%	#	%	#	%	#	%	#	%	#	%	#	%	#	%	#	%
FEMALE	4	6%	6	10%	22	35%	2	3%	2	3%	0	0%	3	5%	1	2%	0	0%	40	65%
MALE	1	2%	5	8%	15	24%	0	0%	0	0%	0	0%	1	2%	0	0%	0	0%	22	35%
TOTAL	5	8%	11	18%	37	60%	2	3%	2	3%	0	0%	4	6%	1	2%	0	0%	62	100%
POOL HIRES	#	%	#	%	#	%	#	%	#	%	#	%	#	%	#	%	#	%	#	%TOT *
FEMALE	3	5%	3	0%	13	21%	0	0%	2	3%	0	0%	3	5%	1	2%	0	0%	25	40%
MALE	1	0%	5	0%	11	18%	0	0%	0	0%	0	0%	1	2%	0	0%	0	0%	18	29%
TOTAL	4	6%	8	13%	24	39%	0	0%	2	3%	0	0%	4	6%	1	2%	0	0%	43	69%
EMERG. HIRES	#	%	#	%	#	%	#	%	#	%	#	%	#	%	#	%	#	%	#	%TOT *
FEMALE	1	2%	3	5%	9	15%	2	3%	0	0%	0	0%	0	0%	0	0%	0	0%	15	24%
MALE	0	0%	0	0%	4	6%	0	0%	0	0%	0	0%	0	0%	0	0%	0	0%	4	6%
TOTAL	1	2%	3	5%	13	21%	2	3%	0	0%	0	0%	0	0%	0	0%	0	0%	19	31%

Note: Percentages may not be exact due to rounding.







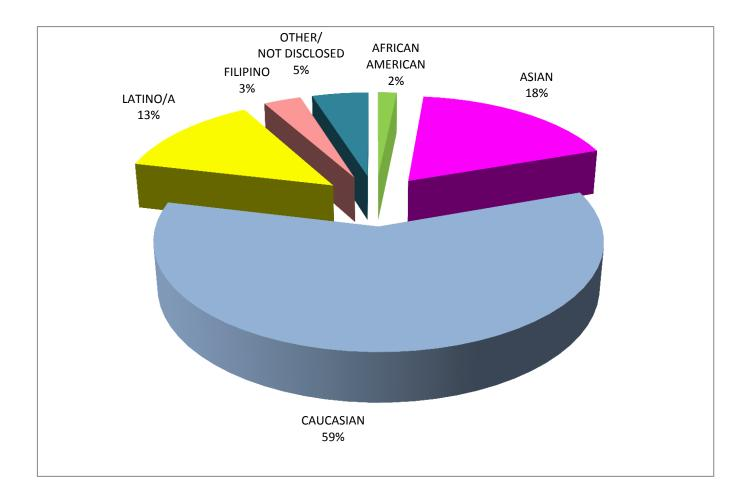
PART-TIME NEW HIRES

Spring 2016

ETHNICITY / GENDER / EEO DATA

		ICAN RICAN	AS	IAN	CAUC	CASIAN	FILI	PINO	LATI	NO/A		TIVE RICAN	_	HER/ SCLOSED				HEAST SIAN		L FILLED
	#	PCT.	#	PCT.	#	PCT.	#	PCT.	#	PCT.	#	PCT.	#	PCT.	#	PCT.	#	PCT.	#	PCT.
FEMALE	1	2%	6	10%	30	49%	2	3%	1	2%	0	0%	2	3%	0	0%	0	0%	42	69%
MALE	0	0%	5	8%	6	10%	0	0%	7	11%	0	0%	1	2%	0	0%	0	0%	19	31%
TOTAL	1	2%	11	18%	36	59%	2	3%	8	13%	0	0%	3	5%	0	0%	0	0%	61	100%
DISABLED	0	0%	0	0%	1	2%	0	0%	0	0%	0	0%	0	0%	0	0%	0	0%	1	2%
GAY/LESBIAN	0	0%	0	0%	1	2%	0	0%	0	0%	0	0%	1	2%	0	0%	0	0%	2	3%
VETERAN	0	0%	0	0%	0	0%	0	0%	0	0%	0	0%	0	0%	0	0%	0	0%	0	0%

Note: Percentages may not be exact due to rounding.

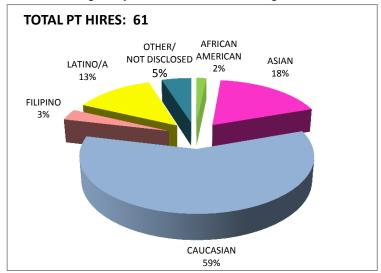


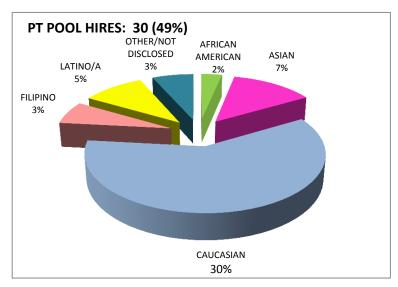
PT FACULTY HIRES

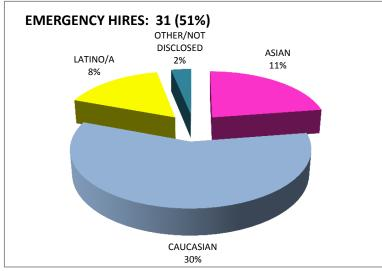
Spring 2016

	AFR	ICAN									NAT	TIVE	ОТ	HER/	PAC	IFIC	SOUT	HEAST	ТОТА	L FILLED
	AME	RICAN	AS	IAN	CAU	CASIAN	FILI	PINO	LATI	NO/A	AMEI	RICAN	NOT DI	SCLOSED	ISLA	NDER	AS	IAN	POS	SITIONS
TOTAL HIRES	#	%	#	%	#	%	#	%	#	%	#	%	#	%	#	%	#	%	#	%
FEMALE	1	2%	6	10%	30	49%	2	3%	1	2%	0	0%	2	3%	0	0%	0	0%	42	69%
MALE	0	0%	5	8%	6	10%	0	0%	7	11%	0	0%	1	2%	0	0%	0	0%	19	31%
TOTAL	1	2%	11	18%	36	59%	2	3%	8	13%	0	0%	3	5%	0	0%	0	0%	61	100%
POOL HIRES	#	%	#	%	#	%	#	%	#	%	#	%	#	%	#	%	#	%	#	%TOT *
FEMALE	1	2%	1	0%	16	26%	2	3%	1	2%	0	0%	1	2%	0	0%	0	0%	22	36%
MALE	0	0%	3	0%	2	3%	0	0%	2	3%	0	0%	1	2%	0	0%	0	0%	8	13%
TOTAL	1	2%	4	7%	18	30%	2	3%	3	5%	0	0%	2	3%	0	0%	0	0%	30	49%
EMERG. HIRES	#	%	#	%	#	%	#	%	#	%	#	%	#	%	#	%	#	%	#	%TOT *
FEMALE	0	0%	5	8%	14	23%	0	0%	0	0%	0	0%	1	2%	0	0%	0	0%	20	33%
MALE	0	0%	2	3%	4	7%	0	0%	5	8%	0	0%	0	0%	0	0%	0	0%	11	18%
TOTAL	0	0%	7	11%	18	30%	0	0%	5	8%	0	0%	1	2%	0	0%	0	0%	31	51%

Note: Percentages may not be exact due to rounding.







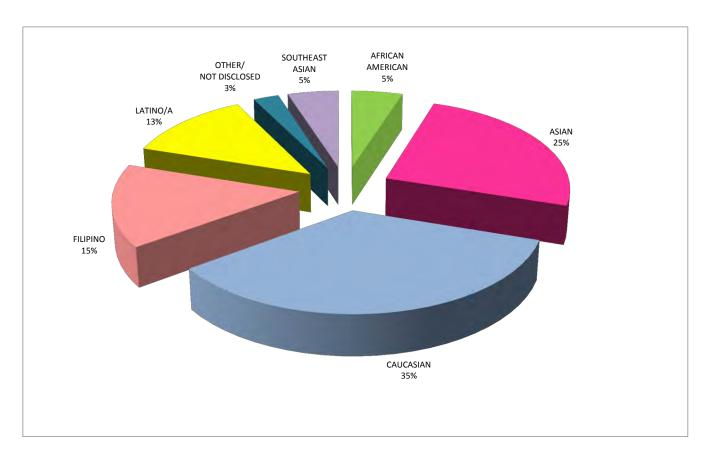
CLASSIFIED NEW HIRES (FALL 2015 - SPRING 2016)

CLASSIFIED NEW HIRE Fall 2015

ETHNIC / GENDER / AFFIRMATIVE ACTION DATA

	AFR	ICAN									NA	ΓIVE	OTI	HER/	PAC	CIFIC	SOUT	HEAST	TOTAL	FILLED
	AMEI	RICAN	AS	IAN	CAUC	ASIAN	FILI	PINO	LATI	NO/A	AME	RICAN	NOT DIS	CLOSED	ISLA	NDER	AS	IAN	POSI	ITION
	#	PCT.	#	PCT.	#	PCT.	#	PCT.	#	PCT.	#	PCT.	#	PCT.	#	PCT.	#	PCT.	#	PCT.
FEMALE	0	0%	6	15%	7	18%	4	10%	4	10%	0	0%	1	3%	0	0%	1	3%	23	58%
MALE	2	5%	4	10%	7	18%	2	5%	1	3%	0	0%	0	0%	0	0%	1	3%	17	43%
TOTAL	2	5%	10	25%	14	35%	6	15%	5	13%	0	0%	1	3%	0	0%	2	5%	40	100%
DISABLED	0	0%	0	0%	0	0%	0	0%	0	0%	0	0%	0	0%	0	0%	0	0%	0	0%
VETERAN	0	0%	0	0%	0	0%	0	0%	0	0%	0	0%	0	0%	0	0%	0	0%	0	0%
GAY/LESBIAN	0	0%	0	0%	0	0%	0	0%	0	0%	0	0%	0	0%	0	0%	0	0%	0	0%

Note: Percentages may not be exact due to rounding



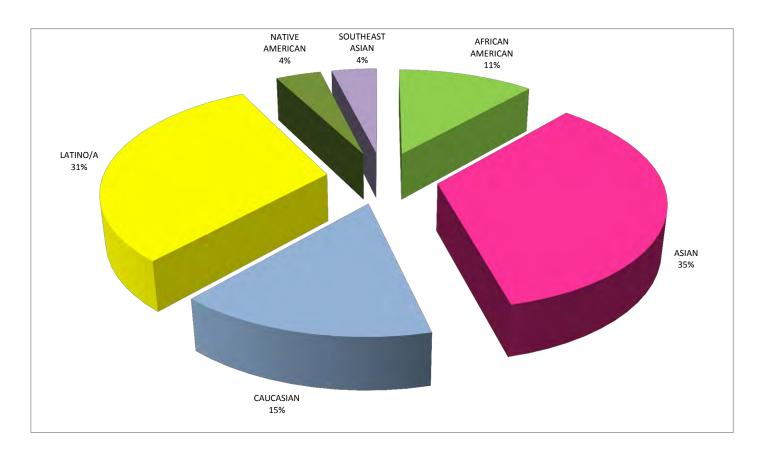
Full Time

Spring 2016

ETHNIC / GENDER / EEO DATA

	AFR	ICAN									NAT	TIVE	OTH	IER/	PAC	CIFIC	SOUT	HEAST	TOTAL	FILLED
	AME	RICAN	AS	IAN	CAUC	ASIAN	FILI	PINO	LATI	NO/A	AME	RICAN	NOT DIS	CLOSED	ISLA	NDER	AS	IAN	POSI	TION
	#	PCT.	#	PCT.	#	PCT.	#	PCT.	#	PCT.	#	PCT.	#	PCT.	#	PCT.	#	PCT.	#	PCT.
FEMALE	2	8%	6	23%	1	4%	0	0%	4	15%	0	0%	0	0%	0	0%	0	0%	13	50%
MALE	1	4%	3	12%	3	12%	0	0%	4	15%	1	4%	0	0%	0	0%	1	4%	13	50%
TOTAL	3	12%	9	35%	4	15%	0	0%	8	31%	1	4%	0	0%	0	0%	1	4%	26	100%
DISABLED	0	0%	0	0%	0	0%	0	0%	0	0%	0	0%	0	0%	0	0%	0	0%	0	0%
VETERAN	0	0%	0	0%	0	0%	0	0%	0	0%	0	0%	0	0%	0	0%	0	0%	0	0%
GAY/LESBI	0	0%	0	0%	0	0%	0	0%	0	0%	0	0%	0	0%	0	0%	0	0%	0	0%

Note: Percentages may not be exact due to rounding



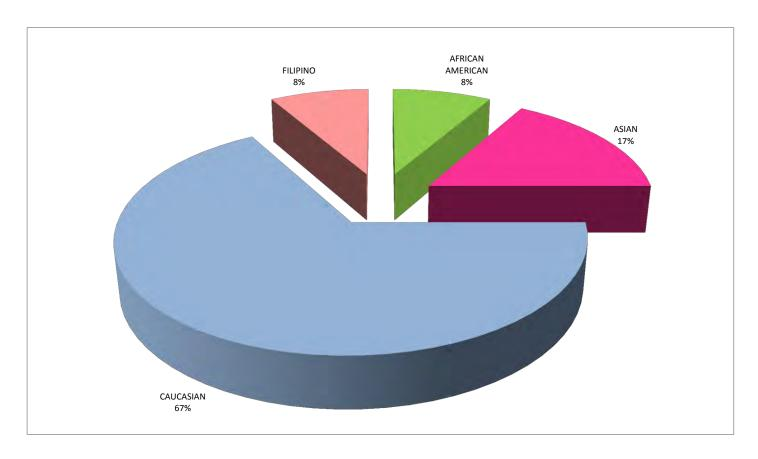
Part Time

Spring 2016

ETHNIC / GENDER / EEO DATA

	AFR	ICAN									NAT	TIVE	OTI	IER/	PAC	CIFIC	SOUT	HEAST	TOTAL	FILLED
	AMEI	RICAN	AS	IAN	CAUC	ASIAN	FILI	PINO	LATI	NO/A	AMEF	RICAN	NOT DIS	CLOSED	ISLA	NDER	AS	IAN	POSI	ITION
	#	PCT.	#	PCT.	#	PCT.	#	PCT.	#	PCT.	#	PCT.	#	PCT.	#	PCT.	#	PCT.	#	PCT.
FEMALE	1	8%	2	17%	2	17%	0	0%	0	0%	0	0%	0	0%	0	0%	0	0%	5	42%
MALE	0	0%	0	0%	6	50%	1	8%	0	0%	0	0%	0	0%	0	0%	0	0%	7	58%
TOTAL	1	8%	2	17%	8	67%	1	8%	0	0%	0	0%	0	0%	0	0%	0	0%	12	100%
DISABLED	0	0%	0	0%	0	0%	0	0%	0	0%	0	0%	0	0%	0	0%	0	0%	0	0%
VETERAN	0	0%	0	0%	0	0%	0	0%	0	0%	0	0%	0	0%	0	0%	0	0%	0	0%
GAY/LESB	0	0%	0	0%	0	0%	0	0%	0	0%	0	0%	0	0%	0	0%	0	0%	0	0%

Note: Percentages may not be exact due to rounding

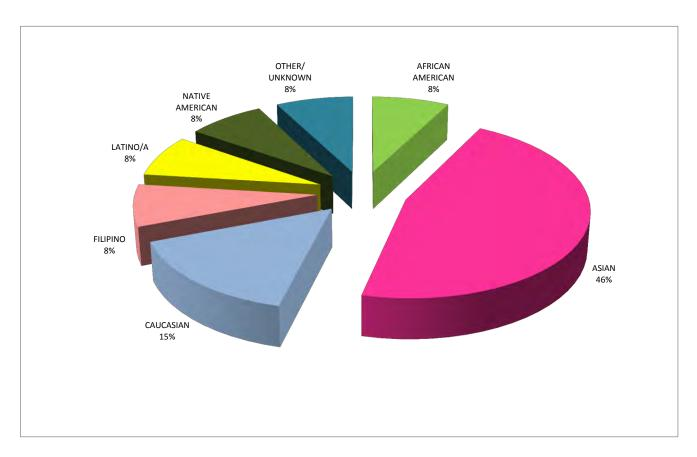


CLASSIFIED POSITION MOVEMENT Fall 2015

ETHNIC / GENDER / AFFIRMATIVE ACTION DATA

		ICAN RICAN	ASI	AN	CAUC	ASIAN	FILII	PINO	LATI	NO/A		ΓΙVE RICAN		HER/ NOWN		CIFIC NDER	SOUTI	HEAST IAN		FILLED TION
	#	PCT.	#	PCT.	#	PCT.	#	PCT.	#	PCT.	#	PCT.	#	PCT.	#	PCT.	#	PCT.	#	PCT.
FEMALE	1	8%	3	23%	1	8%	0	0%	0	0%	0	0%	1	8%	0	0%	0	0%	6	46%
MALE	0	0%	3	23%	1	8%	1	8%	1	8%	1	8%	0	0%	0	0%	0	0%	7	54%
TOTAL	1	8%	6	46%	2	15%	1	8%	1	8%	1	8%	1	8%	0	0%	0	0%	13	100%
DISABLED	0	0%	0	0%	0	0%	0	0%	0	0%	0	0%	0	0%	0	0%	0	0%	0	0%
VETERAN	0	0%	0	0%	0	0%	0	0%	0	0%	0	0%	0	0%	0	0%	0	0%	0	0%
GAY/LESBIAN	0	0%	0	0%	0	0%	0	0%	0	0%	0	0%	0	0%	0	0%	0	0%	0	0%

Note: Percentages may not be exact due to rounding



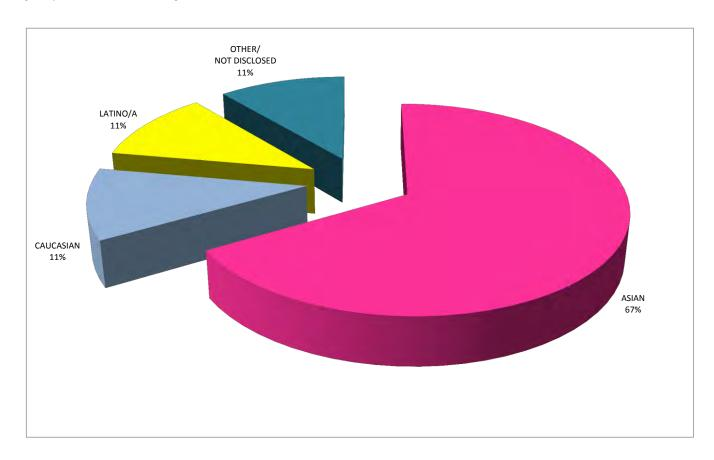
CLASSIFIED POSITION MOVEMENT

Full Time Fall 2015

ETHNIC / GENDER / AFFIRMATIVE ACTION DATA

	AFRICAN AMERICAN		ASIAN		CAUCASIAN		FILIPINO		LATINO/A		NATIVE AMERICAN		OTHER/ UNKNOWN		PACIFIC ISLANDER		SOUTHEAST ASIAN		TOTAL FILLE POSITION	
	#	PCT.	#	PCT.	#	PCT.	#	PCT.	#	PCT.	#	PCT.	#	PCT.	#	PCT.	#	PCT.	#	PCT.
FEMALE	0	0%	3	33%	0	0%	0	0%	0	0%	0	0%	1	11%	0	0%	0	0%	4	44%
MALE	0	0%	3	33%	1	11%	0	0%	1	11%	0	0%	0	0%	0	0%	0	0%	5	56%
TOTAL	0	0%	6	67%	1	11%	0	0%	1	11%	0	0%	1	11%	0	0%	0	0%	9	100%
DISABLED	0	0%	0	0%	0	0%	0	0%	0	0%	0	0%	0	0%	0	0%	0	0%	0	0%
VETERAN	0	0%	0	0%	0	0%	0	0%	0	0%	0	0%	0	0%	0	0%	0	0%	0	0%
GAY/LESBIAN	0	0%	0	0%	0	0%	0	0%	0	0%	0	0%	0	0%	0	0%	0	0%	0	0%

Note: Percentages may not be exact due to rounding



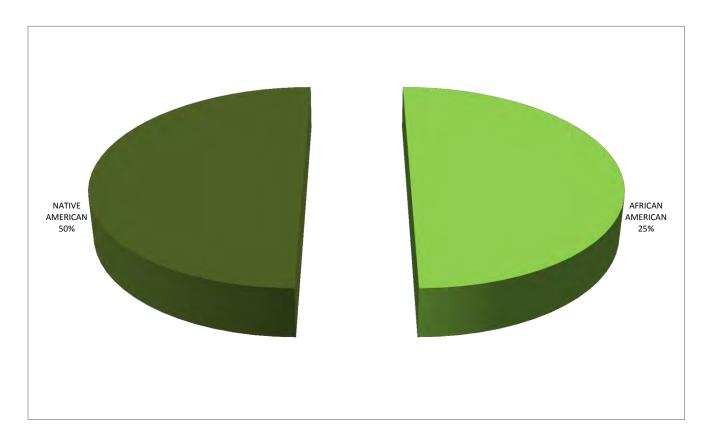
CLASSIFIED POSITION MOVEMENT PART TIME

Fall 2015

ETHNIC / GENDER / AFFIRMATIVE ACTION DATA

	AFRICAN AMERICAN		ASIAN		CAUCASIAN		FILIPINO		LATINO/A		NATIVE AMERICAN		OTHER/ UNKNOWN		PACIFIC ISLANDER		SOUTHEAST ASIAN			FILLED TION
	#	PCT.	#	PCT.	#	PCT.	#	PCT.	#	PCT.	#	PCT.	#	PCT.	#	PCT.	#	PCT.	#	PCT.
FEMALE	1	50%	0	0%	0	0%	0	0%	0	0%	0	0%	0	0%	0	0%	0	0%	1	50%
MALE	0	0%	0	0%	0	0%	0	0%	0	0%	1	50%	0	0%	0	0%	0	0%	1	50%
TOTAL	1	50%	0	0%	0	0%	0	0%	0	0%	1	50%	0	0%	0	0%	0	0%	2	100%
DISABLED	0	0%	0	0%	0	0%	0	0%	0	0%	0	0%	0	0%	0	0%	0	0%	0	0%
VETERAN	0	0%	0	0%	0	0%	0	0%	0	0%	0	0%	0	0%	0	0%	0	0%	0	0%
GAY/LESBIAN	0	0%	0	0%	0	0%	0	0%	0	0%	0	0%	0	0%	0	0%	0	0%	0	0%

Note: Percentages may not be exact due to rounding

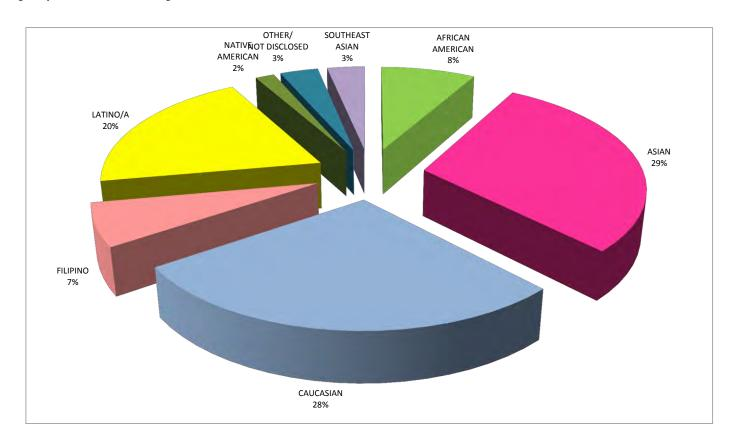


Spring 2016

ETHNIC / GENDER / EEO DATA

	AFR	ICAN								NATIVE		OTHER/		PACIFIC		SOUTHEAST		TOTAL	FILLED	
	AMEI	RICAN	ASIAN		CAUCASIAN		FILIPINO		LATINO/A		AMEI	AMERICAN		NOT DISCLOSED		NDER	ASIAN		POSI	TION
	#	PCT.	#	PCT.	#	PCT.	#	PCT.	#	PCT.	#	PCT.	#	PCT.	#	PCT.	#	PCT.	#	PCT.
FEMALE	4	7%	13	21%	6	10%	2	3%	7	11%	0	0%	2	2%	0	0%	0	0%	34	56%
MALE	1	2%	5	8%	11	18%	2	3%	5	8%	1	2%	0	0%	0	0%	2	3%	27	44%
TOTAL	5	8%	18	30%	17	28%	4	7%	12	20%	1	2%	2	3%	0	0%	2	3%	61	100%
DISABLED	0	0%	0	0%	1	2%	0	0%	0	0%	0	0%	0	0%	0	0%	0	0%	0	0%
VETERAN	0	0%	0	0%	0	0%	0	0%	0	0%	0	0%	0	0%	0	0%	0	0%	0	0%
GAY/LESBIAN	0	0%	0	0%	1	2%	0	0%	0	0%	0	0%	0	0%	0	0%	0	0%	0	0%

Note: Percentages may not be exact due to rounding



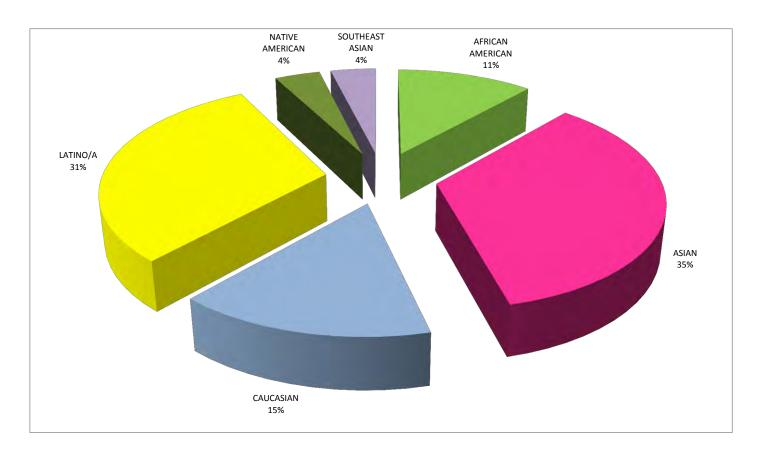
Full Time

Spring 2016

ETHNIC / GENDER / EEO DATA

	AFRICAN									NATIVE		OTHER/		PACIFIC		SOUTHEAST		TOTAL	FILLED	
	AME	RICAN	ASIAN		CAUCASIAN		FILIPINO		LATINO/A		AMERICAN		NOT DISCLOSEI		ISLANDER		ASIAN		POSI	ITION
	#	PCT.	#	PCT.	#	PCT.	#	PCT.	#	PCT.	#	PCT.	#	PCT.	#	PCT.	#	PCT.	#	PCT.
FEMALE	2	8%	6	23%	1	4%	0	0%	4	15%	0	0%	0	0%	0	0%	0	0%	13	50%
MALE	1	4%	3	12%	3	12%	0	0%	4	15%	1	4%	0	0%	0	0%	1	4%	13	50%
TOTAL	3	12%	9	35%	4	15%	0	0%	8	31%	1	4%	0	0%	0	0%	1	4%	26	100%
DISABLED	0	0%	0	0%	0	0%	0	0%	0	0%	0	0%	0	0%	0	0%	0	0%	0	0%
VETERAN	0	0%	0	0%	0	0%	0	0%	0	0%	0	0%	0	0%	0	0%	0	0%	0	0%
GAY/LESBI	0	0%	0	0%	0	0%	0	0%	0	0%	0	0%	0	0%	0	0%	0	0%	0	0%

Note: Percentages may not be exact due to rounding



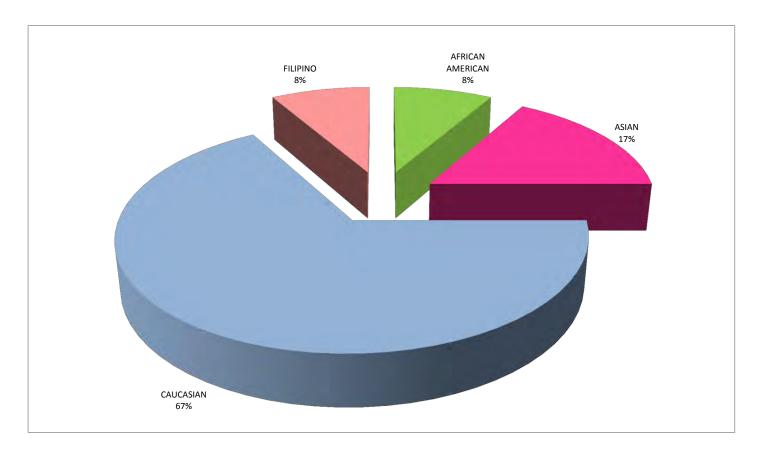
Part Time

Spring 2016

ETHNIC / GENDER / EEO DATA

	AFR	AFRICAN								NATIVE		OTHER/		PACIFIC		SOUTHEAST		TOTAL FILLEI		
	AMEI	RICAN	AS	IAN	CAUCASIAN		FILIPINO		LATINO/A		AMERICAN		NOT DISCLOSEI		ISLANDER		ASIAN		POSI	TION
	#	PCT.	#	PCT.	#	PCT.	#	PCT.	#	PCT.	#	PCT.	#	PCT.	#	PCT.	#	PCT.	#	PCT.
FEMALE	1	8%	2	17%	2	17%	0	0%	0	0%	0	0%	0	0%	0	0%	0	0%	5	42%
MALE	0	0%	0	0%	6	50%	1	8%	0	0%	0	0%	0	0%	0	0%	0	0%	7	58%
TOTAL	1	8%	2	17%	8	67%	1	8%	0	0%	0	0%	0	0%	0	0%	0	0%	12	100%
DISABLED	0	0%	0	0%	0	0%	0	0%	0	0%	0	0%	0	0%	0	0%	0	0%	0	0%
VETERAN	0	0%	0	0%	0	0%	0	0%	0	0%	0	0%	0	0%	0	0%	0	0%	0	0%
GAY/LESBI	0	0%	0	0%	0	0%	0	0%	0	0%	0	0%	0	0%	0	0%	0	0%	0	0%

Note: Percentages may not be exact due to rounding



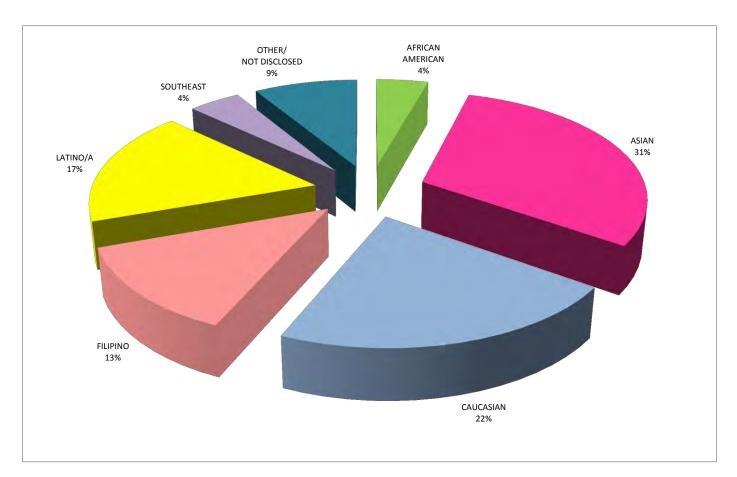
CLASSIFIED POSITION MOVEMENT

Fall 2016

ETHNIC / GENDER / EEO DATA

	AFRICAN AMERICAN		ASIAN		CAUCASIAN		FILIPINO		LATINO/A		NATIVE AMERICAN		OTHER/ NOT DISCLOSED		PACIFIC ISLANDER		SOUTHEAST ASIAN			FILLED
	# PCT.		#	PCT.	#	PCT.	#	PCT.	#	PCT.	#	PCT.	#	PCT.	#	PCT.	#	PCT.	#	PCT.
FEMALE	1	4%	5	22%	3	13%	2	9%	3	13%	0	0%	2	9%	0	0%	0	0%	16	70%
MALE	0	0%	2	9%	2	9%	1	4%	1	4%	0	0%	0	0%	0	0%	1	4%	7	30%
TOTAL	1	4%	7	30%	5	22%	3	13%	4	17%	0	0%	2	9%	0	0%	1	4%	23	100%
DISABLED	0	0%	0	0%	1	4%	0	0%	0	0%	0	0%	0	0%	0	0%	0	0%	0	0%
VETERAN	0	0%	0	0%	0	0%	0	0%	0	0%	0	0%	0	0%	0	0%	0	0%	0	0%
GAY/LESBIAN	0	0%	0	0%	1	4%	0	0%	0	0%	0	0%	0	0%	0	0%	0	0%	0	0%

Note: Percentages may not be exact due to rounding



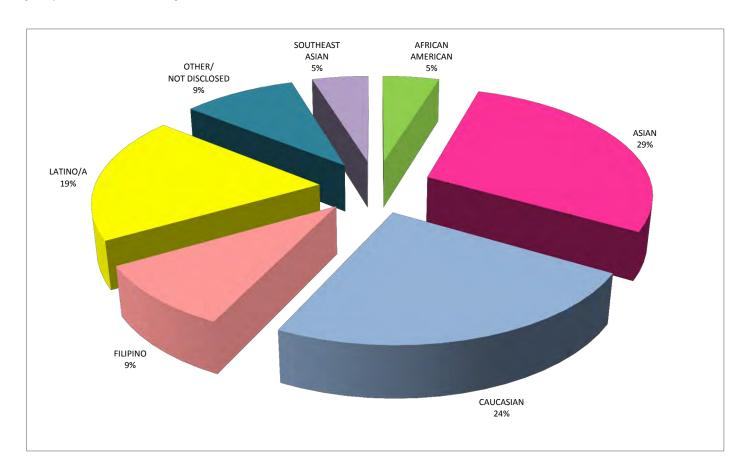
CLASSIFIED POSITION MOVEMENT

Full Time Fall 2016

ETHNIC / GENDER / EEO DATA

		ICAN RICAN	AS	IAN	CAUC	ASIAN	FILII	PINO	LATI	NO/A		ΓΙVE RICAN		HER/ NOWN		CIFIC NDER	SOUT	HEAST IAN		FILLED TION
	#	PCT.	#	PCT.	#	PCT.	#	PCT.	#	PCT.	#	PCT.	#	PCT.	#	PCT.	#	PCT.	#	PCT.
FEMALE	1	5%	4	19%	3	14%	2	10%	3	14%	0	0%	2	10%	0	0%	0	0%	15	71%
MALE	0	0%	2	10%	2	10%	0	0%	1	5%	0	0%	0	0%	0	0%	1	5%	6	29%
TOTAL	1	5%	6	29%	5	24%	2	10%	4	19%	0	0%	2	10%	0	0%	1	5%	21	100%
DISABLED	0	0%	0	0%	1	5%	0	0%	0	0%	0	0%	0	0%	0	0%	0	0%	0	0%
VETERAN	0	0%	0	0%	0	0%	0	0%	0	0%	0	0%	0	0%	0	0%	0	0%	0	0%
GAY/LESBIAN	0	0%	0	0%	1	5%	0	0%	0	0%	0	0%	0	0%	0	0%	0	0%	0	0%

Note: Percentages may not be exact due to rounding



SFCCD - HR Page 27

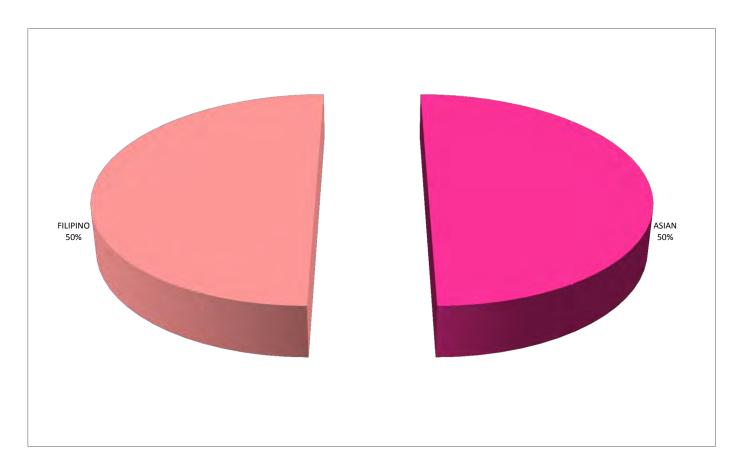
CLASSIFIED POSITION MOVEMENT PART TIME

Fall 2016

ETHNIC / GENDER / EEO DATA

		ICAN RICAN	AS	IAN	CAUC	ASIAN	FILII	PINO	LATI	NO/A		TIVE RICAN	OTHEI DISCI			CIFIC NDER	SOUTI	HEAST IAN		FILLED ITION
	#	PCT.	#	PCT.	#	PCT.	#	PCT.	#	PCT.	#	PCT.	#	PCT.	#	PCT.	#	PCT.	#	PCT.
FEMALE	0	0%	1	50%	0	0%	0	0%	0	0%	0	0%	0	0%	0	0%	0	0%	1	50%
MALE	0	0%	0	0%	0	0%	1	50%	0	0%	0	0%	0	0%	0	0%	0	0%	1	50%
TOTAL	0	0%	1	50%	0	0%	1	50%	0	0%	0	0%	0	0%	0	0%	0	0%	2	100%
DISABLED	0	0%	0	0%	0	0%	0	0%	0	0%	0	0%	0	0%	0	0%	0	0%	0	0%
VETERAN	0	0%	0	0%	0	0%	0	0%	0	0%	0	0%	0	0%	0	0%	0	0%	0	0%
GAY/LESBIAN	0	0%	0	0%	0	0%	0	0%	0	0%	0	0%	0	0%	0	0%	0	0%	0	0%

Note: Percentages may not be exact due to rounding



SFCCD - HR Page 28

ADMINSTRATIVE NEW HIRES (FALL 2015 - SPRING 2016)

(Pages 29 - 30)

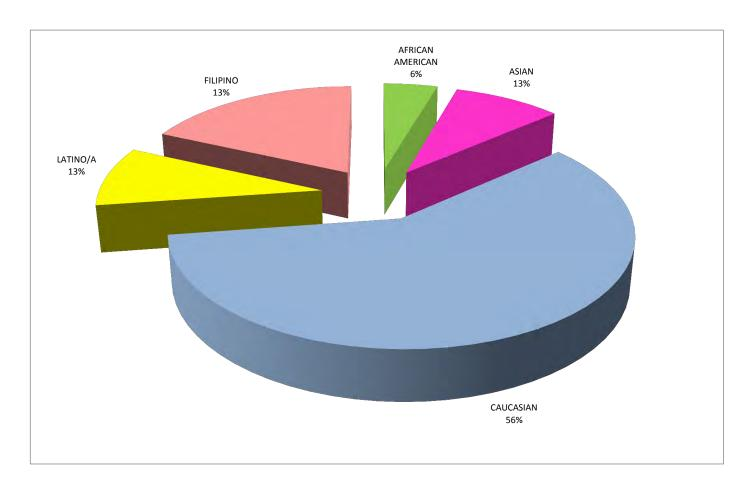
ADMINISTRATIVE NEW HIRES

Fall 2015* - Spring 2016

ETHNICITY / GENDER /AFFIRMATIVE ACTION DATA

		ican										TIVE	ОТН	•		CIFIC		HEAST	_	TAL
	Ame	rican	AS	IAN	CAUC	ASIAN	FILII	PINO	LATII	NO/A	AME	RICAN	UNKN	IOWN	ISLAI	NDER	AS	IAN	FIL	LED
	#	PCT	#	PCT	#	PCT	#	PCT	#	PCT	#	PCT	#	PCT	#	PCT	#	PCT	#	PCT
FEMALE	1	4%	2	9%	10	43%	0	0%	1	4%	0	0%	1	4%	0	0%	0	0%	15	65%
MALE	0	0%	0	0%	3	13%	2	9%	3	13%	0	0%	0	0%	0	0%	0	0%	8	35%
TOTAL	1	4%	2	9%	13	57%	2	9%	4	17%	0	0%	1	4%	0	0%	0	0%	23	100%
DISABLED	0	0%	0	0%	1	4%	0	0%	0	0%	0	0%	0	0%	0	0%	0	0%	0	0%
VETERAN	0	0%	0	0%	0	0%	1	4%	0	0%	0	0%	0	0%	0	0%	0	0%	1	4%
GAY/LESBIAN	0	0%	0	0%	3	13%	0	0%	1	4%	0	0%	0	0%	0	0%	0	0%	4	17%

Note: Percentages may not be exact due to rounding.



^{*}starting 6/1/15

Data includes administrative appointments: new appointments and interim to permanent, promotional, & lateral movement

SFCCD - HR Page 29

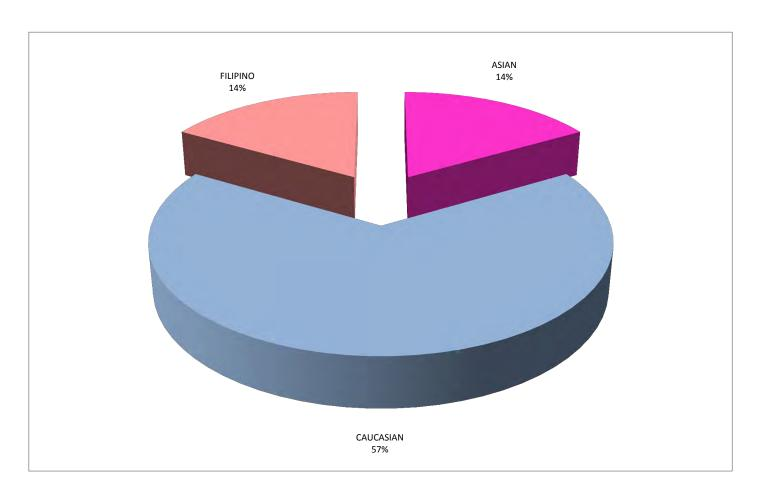
ADMINISTRATIVE NEW HIRES

Fall 2016 (as of 8/25/16)

ETHNICITY / GENDER / AFFIRMATIVE ACTION DATA

	Afr	ican									NA	ΓIVE	OTH	IER/	PAC	IFIC	SOUT	HEAST	то	TAL
	Ame	rican	AS	IAN	CAUC	ASIAN	FILII	PINO	LATII	NO/A	AMEI	RICAN	UNKN	NWO	ISLAI	NDER	AS	IAN	FIL	LED
	#	PCT	#	PCT	#	PCT	#	PCT	#	PCT	#	PCT	#	PCT	#	PCT	#	PCT	#	PCT
FEMALE	0	0%	1	14%	3	43%	0	0%	0	0%	0	0%	1	14%	0	0%	0	0%	5	71%
MALE	0	0%	0	0%	1	14%	1	14%	0	0%	0	0%	0	0%	0	0%	0	0%	2	29%
TOTAL	0	0%	1	14%	4	57%	1	14%	0	0%	0	0%	1	14%	0	0%	0	0%	7	100%
																	-			
DISABLED	0	0%	0	0%	0	0%	0	0%	0	0%	0	0%	0	0%	0	0%	0	0%	0	0%
VETERAN	0	0%	0	0%	0	0%	1	14%	0	0%	0	0%	0	0%	0	0%	0	0%	1	14%
GAY/LESBIAN	0	0%	0	0%	1	14%	0	0%	0	0%	0	0%	0	0%	0	0%	0	0%	1	14%

Note: Percentages may not be exact due to rounding.



Data includes administrative appointments: new appointments and interim to permanent, promotional, & lateral movement

SFCCD - HR Page 30

APPLICANT STATUS SCREENING REPORTS (FALL 2015 - SPRING 2016) (FALL 2016 - as of 08/25/16)

FT Tenure Track Faculty Postings (pages 31 – 59)

Administrative Job Postings (pages 60 – 75)

Applicant by Ethnicity by Job Postings (pages 76 – 91)

The data contained in this report reflects the applicant EEO data (gender, ethnicity, disabled, veteran, and gay or lesbian) for each status in the applicant tracking process.

FT TENURE-TRACK FACULTY POSITIONS APPLICANT EEO DATA by JOB POSTING

FPAC approved 3/6/15		AA			AP	1		CA			FI			HI			NA			OT			ND		
APPLICATION STATUS	M	F	ND	TOTAL																					
Total Applications Received	2	10		3	13		2	10		3	2			4						4		1	1	4	59
Applicants Not Meeting Minimum Qualifications																									
Applicants Not Passing Equivalency											1														
Applicants with Incomplete Application Materials	2	4			3			2						1						1				2	15
Applicants Late - Not making the position deadline																									0
Applicants who withdrew and/or canceled applying																									0
Total Applications Submitted to the Search Committee		6		3	10		2	8		3	1			3						3		1	1	2	43
Applicants Selected for Interview		4		2	5		1	4		3				2						2		1		2	26
Applicant(s) Recommended for Final Interview				2				1		3				1						1					8
Applicant(s) Selected for the FT TTrack Position(s)														1											1
Applicant(s) Withdrew, Declined Interview, and/or Declined Position				1																					1
Applicant(s) Selected for the PT Pool Position(s)		3		1	4			2						1										2	13
		AA			AP			CA			FI			НІ			NA			OT			ND		
	M	F	ND	TOTAL																					
Disabled					1		1																		2
Veteran																									0
Gay or Lesbian		2					1	1						1											5

PT Pool Hires

AA: African American; AP: Asian/Pacific Islander; CA: Caucasian; FI: Filipino; HI: Hispanic; NA: Native American; OT: Other; ND: Not Disclosed;

position approved 2013/14		AA			AP)		CA			FI			HI			NA			OT			ND		
APPLICATION STATUS	M	F	ND	TOTAL																					
Total Applications Received	1			2	1		2	3												2				1	12
Applicants Not Meeting Minimum Qualifications																									
Applicants with Incomplete Application Materials	1			2	1		1	1												1					7
Applicants Late - Not making the position deadline																									0
Applicants who withdrew and/or canceled applying																									0
Total Applications Submitted to the Search Committee							1	2												1				1	5
Applicants Selected for Interview							1	2												1					4
Applicant(s) Recommended for Final Interview							1																		1
Applicant(s) Selected for the FT TTrack Position(s)							1																		1
Applicant(s) Withdrew, Declined Interview, and/or Declined Position																									0
		AA			AP)		CA			FI			НІ			NA			OT			ND		
	M	F	ND	TOTAL																					
Disabled																									0
Veteran					1																				1
Gay or Lesbian							1																		1

PT Pool Hires

Hiring process completed Spring 2016 (recruitment) and final hire starting F2016

AA: African American; AP: Asian/Pacific Islander; CA: Caucasian; FI: Filipino; HI: Hispanic; NA: Native American; OT: Other; ND: Not Disclosed;

FPAC 2014 position #28 & FPAC 2015 positions #44 & #45		AA			AP)		CA			FI			HI			NA			OT			ND		
APPLICATION STATUS	M	F	ND	TOTAL																					
Total Applications Received		1		4	3		5	8						1								4	1	1	28
Applicants Not Meeting Minimum Qualifications																									
Applicants with Incomplete Application Materials				1	1		1	2														3		1	9
Applicants Late - Not making the position deadline																									0
Applicants who withdrew and/or canceled applying							1	2																	3
Total Applications Submitted to the Search Committee		1		3	2		3	4						1								1	1		16
Applicants Selected for Interview		1		1	1		1	1						1								1			7
Applicant(s) Withdrew, Declined Interview, and/or Declined Position		1																				1			2
Applicant(s) Recommended for Final Interview					1		1							1											3
Applicant(s) Selected for the Position(s)					1		1							1											3
		AA			AP)		CA			FI			HI			NA			OT			ND		
	M	F	ND	TOTAL																					
Disabled																									0
Veteran																									0
Gay or Lesbian																									0

AA: African American; AP: Asian/Pacific Islander; CA: Caucasian; FI: Filipino; HI: Hispanic; NA: Native American; OT: Other; ND: Not Disclosed;

FPAC 2015 position #1		AA			AP	ı		CA			FI			HI			NA			OT			ND		
APPLICATION STATUS	M	F	ND	TOTAL																					
Total Applications Received							4	1					1	1											7
Applicants Not Meeting Minimum Qualifications																									
Applicants with Incomplete Application Materials					Ш		3	1																	4
Applicants Late - Not making the position deadline					Ш																				0
Applicants who withdrew and/or canceled applying																									0
Total Applications Submitted to the Search Committee							1						1	1											3
Applicants Selected for Interview							1							1											2
Applicant(s) Withdrew, Declined Interview, and/or Declined Position					Ш																				0
Applicant(s) Recommended for Final Interview					Ш									1											1
Applicant(s) Selected for the Position(s)														1											1
		AA			AP	ı		CA			FI			HI			NA			OT			ND		
	M	F	ND	TOTAL																					
Disabled																									0
Veteran																									0
Gay or Lesbian																									0

AA: African American; AP: Asian/Pacific Islander; CA: Caucasian; FI: Filipino; HI: Hispanic; NA: Native American; OT: Other; ND: Not Disclosed;

FPAC 2015 position #3		AA			AP	ı		CA			FI			HI			NA			OT			ND		
APPLICATION STATUS	M	F	ND	TOTAL																					
Total Applications Received							2												1						3
Applicants Not Meeting Minimum Qualifications																									
Applicants with Incomplete Application Materials																									0
Applicants Late - Not making the position deadline																									0
Applicants who withdrew and/or canceled applying																									0
Total Applications Submitted to the Search Committee							2												1						3
Applicants Selected for Interview							1												1						2
Applicant(s) Withdrew, Declined Interview, and/or Declined Position							1																		1
Applicant(s) Recommended for Final Interview																			1						1
Applicant(s) Selected for the Position(s)																			1						1
		AA			AP	ı		CA			FI			HI			NA			OT			ND		
	M	F	ND	TOTAL																					
Disabled																									0
Veteran																									0
Gay or Lesbian																									0

AA: African American; AP: Asian/Pacific Islander; CA: Caucasian; FI: Filipino; HI: Hispanic; NA: Native American; OT: Other; ND: Not Disclosed;

FPAC 2015 position #5		AA	-		AP)		CA			FI			HI			NA			OT			ND		
APPLICATION STATUS	M	F	ND	TOTAL																					
Total Applications Received							1			4	8													1	14
Applicants Not Meeting Minimum Qualifications											1														1
Applicants with Incomplete Application Materials										2	3													1	6
Applicants Late - Not making the position deadline																									0
Applicants who withdrew and/or canceled applying																									0
Total Applications Submitted to the Search Committee							1			2	4														7
Applicants Selected for Interview										2	2														4
Applicant(s) Withdrew, Declined Interview, and/or Declined Position																									0
Applicant(s) Recommended for Final Interview											1														1
Applicant(s) Selected for the Position(s)											1														1
		AA			AP)		CA			FI			HI			NA			OT			ND		
	M	F	ND	TOTAL																					
Disabled																									0
Veteran																									0
Gay or Lesbian																									0

AA: African American; AP: Asian/Pacific Islander; CA: Caucasian; FI: Filipino; HI: Hispanic; NA: Native American; OT: Other; ND: Not Disclosed;

FPAC 2015 position #6		AA			AP)		CA			FI			HI			NA			OT			ND		
APPLICATION STATUS	M	F	ND	TOTAL																					
Total Applications Received	1			1			4	5					1	2						2	1	1	2	1	21
Applicants Not Meeting Minimum Qualifications																									
Applicants with Incomplete Application Materials								1													1		1	1	4
Applicants Late - Not making the position deadline																									0
Applicants who withdrew and/or canceled applying								1																	1
Total Applications Submitted to the Search Committee	1			1			4	3					1	2						2		1	1		16
Applicants Selected for Interview								1												1		1			3
Applicant(s) Withdrew, Declined Interview, and/or Declined Position																									0
Applicant(s) Recommended for Final Interview																				1		1			2
Applicant(s) Selected for the Position(s)																						1			1
		AA			AP)		CA			FI			HI			NA			OT			ND		
	M	F	ND	TOTAL																					
Disabled																									0
Veteran												·													0
Gay or Lesbian							3					·									1				4

AA: African American; AP: Asian/Pacific Islander; CA: Caucasian; FI: Filipino; HI: Hispanic; NA: Native American; OT: Other; ND: Not Disclosed;

FPAC 2015 position #8		AA			AP	•		CA			FI			HI			NA			OT			ND		
APPLICATION STATUS	M	F	ND	TOTAL																					
Total Applications Received				3	1			4												2				1	11
Applicants Not Meeting Minimum Qualifications																									
Applicants with Incomplete Application Materials				3	1			1												1				1	7
Applicants Late - Not making the position deadline																									0
Applicants who withdrew and/or canceled applying																									0
Total Applications Submitted to the Search Committee								3												1					4
Applicants Selected for Interview								3																	3
Applicant(s) Withdrew, Declined Interview, and/or Declined Position																									0
Applicant(s) Recommended for Final Interview								2																	2
Applicant(s) Selected for the Position(s)								1																	1
		AA			AP	•		CA			FI			HI			NA			OT			ND		
	M	F	ND	TOTAL																					
Disabled																									0
Veteran																				1					1
Gay or Lesbian				1				1																	2

AA: African American; AP: Asian/Pacific Islander; CA: Caucasian; FI: Filipino; HI: Hispanic; NA: Native American; OT: Other; ND: Not Disclosed;

FPAC 2015 position #9		AA			AP)		CA			FI			HI			NA			OT			ND		
APPLICATION STATUS	M	F	ND	TOTAL																					
Total Applications Received	2	2		1				5						1										1	12
Applicants Not Meeting Minimum Qualifications																									
Applicants with Incomplete Application Materials	1							3																	4
Applicants Late - Not making the position deadline																									0
Applicants who withdrew and/or canceled applying																									0
Total Applications Submitted to the Search Committee	1	2		1				2						1										1	8
Applicants Selected for Interview	1																								1
Applicant(s) Withdrew, Declined Interview, and/or Declined Position																									0
Applicant(s) Recommended for Final Interview	1																								1
Applicant(s) Selected for the Position(s)	1																								1
		AA			AP)		CA			FI			HI			NA			OT			ND		
	M	F	ND	TOTAL																					
Disabled	1																								1
Veteran																									0
Gay or Lesbian				1																					1

AA: African American; AP: Asian/Pacific Islander; CA: Caucasian; FI: Filipino; HI: Hispanic; NA: Native American; OT: Other; ND: Not Disclosed;

FPAC 2015 position #10		AA			AF	•		CA			FI			HI			NA			OT			ND		
APPLICATION STATUS	M	F	ND	TOTAL																					
Total Applications Received								2																	2
Applicants Not Meeting Minimum Qualifications																									
Applicants with Incomplete Application Materials																									0
Applicants Late - Not making the position deadline																									0
Applicants who withdrew and/or canceled applying								1																	1
Total Applications Submitted to the Search Committee								1																	1
Applicants Selected for Interview								1																	1
Applicant(s) Withdrew, Declined Interview, and/or Declined Position																									0
Applicant(s) Recommended for Final Interview								1																	1
Applicant(s) Selected for the Position(s)								1																	1
		AA	L.		AF	•		CA			FI			HI			NA			OT			ND		
	M	F	ND	TOTAL																					
Disabled																									0
Veteran																									0
Gay or Lesbian																									0

AA: African American; AP: Asian/Pacific Islander; CA: Caucasian; FI: Filipino; HI: Hispanic; NA: Native American; OT: Other; ND: Not Disclosed;

FPAC 2015 position #12		AA			AP			CA			FI			НІ			NA			OT			ND		
APPLICATION STATUS	M	F	ND	TOTAL																					
Total Applications Received					1		7	6	2				1	1					1	1		1		1	22
Applicants Not Meeting Minimum Qualifications													1												1
Applicant Did Not Pass Equivalency								2																	2
Applicants with Incomplete Application Materials							3	1						1					1			1			7
Applicants Late - Not making the position deadline																									0
Applicants who withdrew and/or canceled applying																									0
Total Applications Submitted to the Search Committee					1		4	3	2											1				1	12
Applicants Selected for Interview					1		1	3	1																6
Applicant(s) Withdrew, Declined Interview, and/or Declined Position									1																1
Applicant(s) Recommended for Final Interview							1																		1
Applicant(s) Selected for the Position(s)							1																		1
		AA			AP	ı		CA			FI			HI			NA			OT			ND		
	M	F	ND	TOTAL																					
Disabled							1																		1
Veteran																									0
Gay or Lesbian							1													1		1			3

AA: African American; AP: Asian/Pacific Islander; CA: Caucasian; FI: Filipino; HI: Hispanic; NA: Native American; OT: Other; ND: Not Disclosed;

FPAC 2015 position #14		AA			AP)		CA			FI			HI			NA			OT			ND		
APPLICATION STATUS	M	F	ND	M	F	ND	M	F	ND	M	F	ND	M	F	ND	M	F	ND	M	F	ND	M	F	ND	TOTAL
Total Applications Received	8			1	5		19	7					1										1	4	46
Applicants Not Meeting Minimum Qualifications	1																								1
Applicant Did Not Pass Equivalency					Ш																				0
Applicants with Incomplete Application Materials	6			1	2		5	2															1	1	18
Applicants Late - Not making the position deadline																									0
Applicants who withdrew and/or canceled applying	1						2																		3
Total Applications Submitted to the Search Committee					3		12	5					1											3	24
Applicants Selected for Interview							2	3																	5
Applicant(s) Withdrew, Declined Interview, and/or Declined Position							1																		1
Applicant(s) Recommended for Final Interview							1																		1
Applicant(s) Selected for the Position(s)							1																		1
		AA			AP)		CA			FI			HI			NA			OT			ND		
	M	F	ND	M	F	ND	M	F	ND	M	F	ND	M	F	ND	M	F	ND	M	F	ND	M	F	ND	TOTAL
Disabled	1						2																		3
Veteran							2																		2
Gay or Lesbian							3																		3

AA: African American; AP: Asian/Pacific Islander; CA: Caucasian; FI: Filipino; HI: Hispanic; NA: Native American; OT: Other; ND: Not Disclosed;

FPAC 2015 position #15		AA			AP			CA			FI			НІ			NA			OT			ND		
APPLICATION STATUS	M	F	ND	TOTAL																					
Total Applications Received		1		2	4			2						1									1	1	12
Applicants Not Meeting Minimum Qualifications					1																				1
Applicant Did Not Pass Equivalency																									0
Applicants with Incomplete Application Materials					1																				1
Applicants Late - Not making the position deadline																									0
Applicants who withdrew and/or canceled applying				1																					1
Total Applications Submitted to the Search Committee		1		1	2			2						1									1	1	9
Applicants Selected for Interview		1		1	Ш																				2
Applicant(s) Withdrew, Declined Interview, and/or Declined Position		1			Ш																				1
Applicant(s) Recommended for Final Interview				1	Ш																				1
Applicant(s) Selected for the Position(s)				1																					1
		AA			AP	1		CA			FI			HI			NA			OT			ND		
	M	F	ND	TOTAL																					
Disabled					Ш																				0
Veteran					Ш																				0
Gay or Lesbian					Ш																				0

AA: African American; AP: Asian/Pacific Islander; CA: Caucasian; FI: Filipino; HI: Hispanic; NA: Native American; OT: Other; ND: Not Disclosed; M: Male; F: Female

FPAC 2015 position #16		AA			AP)		CA			FI			HI			NA			OT			ND		
APPLICATION STATUS	M	F	ND	TOTAL																					
Total Applications Received		1		1	2									1										1	6
Applicants Not Meeting Minimum Qualifications					1																				1
Applicants with Incomplete Application Materials				1	1																				2
Applicants Late - Not making the position deadline																									0
Applicants who withdrew and/or canceled applying																									0
Total Applications Submitted to the Search Committee		1												1										1	3
Applicants Selected for Interview		1												1											2
Applicant(s) Withdrew, Declined Interview, and/or Declined Position																									0
Applicant(s) Recommended for Final Interview		1												1											2
Applicant(s) Selected for the Position(s)		1																							1
		AA			AP	þ		CA			FI			HI			NA			OT			ND		
	M	F	ND	TOTAL																					
Disabled																									0
Veteran																									0
Gay or Lesbian																									0

AA: African American; AP: Asian/Pacific Islander; CA: Caucasian; FI: Filipino; HI: Hispanic; NA: Native American; OT: Other; ND: Not Disclosed;

FPAC 2015 position #17		AA			AP	1		CA			FI			HI			NA			OT			ND		
APPLICATION STATUS	M	F	ND	TOTAL																					
Total Applications Received		1			2			1						1						2				3	10
Applicants Not Meeting Minimum Qualifications														1										1	2
Applicants with Incomplete Application Materials																				1					1
Applicants Late - Not making the position deadline																									0
Applicants who withdrew and/or canceled applying								1																	1
Total Applications Submitted to the Search Committee		1			2															1				2	6
Applicants Selected for Interview		1			1															1				1	4
Applicant(s) Withdrew, Declined Interview, and/or Declined Position																									0
Applicant(s) Recommended for Final Interview		1																						1	2
Applicant(s) Selected for the Position(s)																								1	1
		AA			AP			CA			FI			HI			NA			OT			ND		
	M	F	ND	TOTAL																					
Disabled																									0
Veteran																									0
Gay or Lesbian						•														•					0

AA: African American; AP: Asian/Pacific Islander; CA: Caucasian; FI: Filipino; HI: Hispanic; NA: Native American; OT: Other; ND: Not Disclosed;

FPAC 2015 position #19		AA			AP)		CA			FI			HI			NA			OT			ND		
APPLICATION STATUS	M	F	ND	TOTAL																					
Total Applications Received					2			1		1															4
Applicants Not Meeting Minimum Qualifications																									0
Applicants with Incomplete Application Materials					1					1															2
Applicants Late - Not making the position deadline																									0
Applicants who withdrew and/or canceled applying																									0
Total Applications Submitted to the Search Committee					1			1																	2
Applicants Selected for Interview					1			1																	2
Applicant(s) Withdrew, Declined Interview, and/or Declined Position					1																				1
Applicant(s) Recommended for Final Interview								1																	1
Applicant(s) Selected for the Position(s)								1																	1
		AA			AP)		CA			FI			HI			NA			OT			ND		
	M	F	ND	TOTAL																					
Disabled																									0
Veteran																									0
Gay or Lesbian																									0

AA: African American; AP: Asian/Pacific Islander; CA: Caucasian; FI: Filipino; HI: Hispanic; NA: Native American; OT: Other; ND: Not Disclosed;

FPAC 2015 position #22		AA			AP			CA			FI			HI			NA			OT			ND		
APPLICATION STATUS	M	F	ND	M	F	ND	M	F	ND	M	F	ND	M	F	ND	M	F	ND	M	F	ND	M	F	ND	TOTAL
Total Applications Received	4			4			14	5	2				4						1			2	1	4	41
Applicants with Incomplete Application Materials							1	1					1									1			4
Applicants Not Meeting Minimum Qualifications	4			2			11		1				2											3	23
Applicant did Not Pass Equivalency				1																					1
Applicants Late - Not making the position deadline																									0
Applicants who withdrew and/or canceled applying																									0
Total Applications Submitted to the Search Committee				1			2	4	1				1						1			1	1	1	13
Applicants Selected for Interview							2	3	1				1						1						8
Applicant(s) Withdrew, Declined Interview, and/or Declined Position							2	1	1																4
Applicant(s) Recommended for Final Interview								2																	2
Applicant(s) Selected for the Position(s)								1																	1
		AA			AP			CA			FI			HI			NA			OT			ND		
	M	F	ND	M	F	ND	M	F	ND	M	F	ND	M	F	ND	M	F	ND	M	F	ND	M	F	ND	TOTAL
Disabled							1		1																2
Veteran							1																		1
Gay or Lesbian							1	2	1																4

AA: African American; AP: Asian/Pacific Islander; CA: Caucasian; FI: Filipino; HI: Hispanic; NA: Native American; OT: Other; ND: Not Disclosed;

FPAC 2015 position #24		AA			AP	1		CA			FI			HI			NA			OT			ND		
APPLICATION STATUS	M	F	ND	TOTAL																					
Total Applications Received							2																		2
Applicants with Incomplete Application Materials																									0
Applicants Not Meeting Minimum Qualifications																									0
Applicants Late - Not making the position deadline																									0
Applicants who withdrew and/or canceled applying																									0
Total Applications Submitted to the Search Committee							2																		2
Applicants Selected for Interview							1																		1
Applicant(s) Withdrew, Declined Interview, and/or Declined Position																									0
Applicant(s) Recommended for Final Interview							1																		1
Applicant(s) Selected for the Position(s)							1																		1
		AA			AP			CA			FI			HI			NA			OT			ND		
	M	F	ND	TOTAL																					
Disabled																									0
Veteran																									0
Gay or Lesbian						•																			0

AA: African American; AP: Asian/Pacific Islander; CA: Caucasian; FI: Filipino; HI: Hispanic; NA: Native American; OT: Other; ND: Not Disclosed;

FPAC 2015 position #25, #26, & #27		AA			AP)		CA			FI			HI			NA			OT			ND		
APPLICATION STATUS	M	F	ND	TOTAL																					
Total Applications Received	1			4	2		6	3											1					2	19
Applicants with Incomplete Application Materials				2	1		2	1											1						7
Applicants Not Meeting Minimum Qualifications																									0
Applicants Late - Not making the position deadline																									0
Applicants who withdrew and/or canceled applying																									0
Total Applications Submitted to the Search Committee	1			2	1		4	2																2	12
Applicants Selected for Interview	1				1		4	2																1	9
Applicant(s) Withdrew, Declined Interview, and/or Declined Position							1																		1
Applicant(s) Recommended for Final Interview	1				1		2	1																1	6
Applicant(s) Selected for the Position(s)							1	1																1	3
		AA			AP)		CA			FI			НІ			NA			OT			ND		
	M	F	ND	TOTAL																					
Disabled																									0
Veteran																									0
Gay or Lesbian							2																		2

AA: African American; AP: Asian/Pacific Islander; CA: Caucasian; FI: Filipino; HI: Hispanic; NA: Native American; OT: Other; ND: Not Disclosed;

FPAC 2015 position #28		AA			AP	1		CA			FI			HI			NA			OT			ND		
APPLICATION STATUS	M	F	ND	M	F	ND	M	F	ND	M	F	ND	M	F	ND	M	F	ND	M	F	ND	M	F	ND	TOTAL
Total Applications Received	2	2			1	1	15	9					3						1				1	2	37
Applicants with Incomplete Application Materials	2	1				1	2	5					2										1	2	16
Applicants Not Meeting Minimum Qualifications							2																		2
Applicants Not Passing Equivalency								1																	1
Applicants Late - Not making the position deadline																									0
Applicants who withdrew and/or canceled applying								1																	1
Total Applications Submitted to the Search Committee		1			1		11	2					1						1						17
Applicants Selected for Interview							4						1												5
Applicant(s) Withdrew, Declined Interview, and/or Declined Position							1						1												2
Applicant(s) Recommended for Final Interview							2																		2
Applicant(s) Selected for the Position(s)							1																		1
		AA			AP			CA			FI			HI			NA			OT			ND		
	M	F	ND	M	F	ND	M	F	ND	M	F	ND	M	F	ND	M	F	ND	M	F	ND	M	F	ND	TOTAL
Disabled				Ī		·		2																	2
Veteran																									0
Gay or Lesbian								3					1												4

AA: African American; AP: Asian/Pacific Islander; CA: Caucasian; FI: Filipino; HI: Hispanic; NA: Native American; OT: Other; ND: Not Disclosed;

FPAC 2015 positions #29 & #30		AA			AP)		CA			FI			НІ			NA			OT			ND		j
APPLICATION STATUS	M	F	ND	M	F	ND	M	F	ND	M	F	ND	M	F	ND	M	F	ND	M	F	ND	M	F	ND	TOTAL
Total Applications Received	1			6	3		12	4					4	1					2			3		3	39
Applicants with Incomplete Application Materials				3	1		4	3					2									3		2	18
Applicants Not Meeting Minimum Qualifications																									0
Applicants Not Passing Equivalency																									0
Applicants Late - Not making the position deadline																									0
Applicants who withdrew and/or canceled applying																									0
Total Applications Submitted to the Search Committee	1			3	2		8	1					2	1					2					1	21
Applicants Selected for Interview					1		3	1					1	1										1	8
Applicant(s) Withdrew, Declined Interview, and/or Declined Position					1								1											1	3
Applicant(s) Recommended for Final Interview							1	1						1											3
Applicant(s) Selected for the Position(s)							1	1																	2
		AA			AP	þ		CA			FI			НІ			NA			OT			ND		
	M	F	ND	M	F	ND	M	F	ND	M	F	ND	M	F	ND	M	F	ND	M	F	ND	M	F	ND	TOTAL
Disabled							1							1											2
Veteran				1																					1
Gay or Lesbian							1	1						1											3

AA: African American; AP: Asian/Pacific Islander; CA: Caucasian; FI: Filipino; HI: Hispanic; NA: Native American; OT: Other; ND: Not Disclosed;

FPAC 2015 positions #31, #32, & #33		AA			AP)		CA			FI			HI			NA			OT			ND		
APPLICATION STATUS	M	F	ND	M	F	ND	M	F	ND	M	F	ND	M	F	ND	M	F	ND	M	F	ND	M	F	ND	TOTAL
Total Applications Received				4	6		19	39			3		2	1					2	1		2	3	3	85
Applicants with Incomplete Application Materials				2	4		5	10			1		1						1					2	26
Applicants Not Meeting Minimum Qualifications							1																		1
Applicants Not Passing Equivalency																									0
Applicants Late - Not making the position deadline																									0
Applicants who withdrew and/or canceled applying				1			2	1																	4
Total Applications Submitted to the Search Committee				1	2		11	28			2		1	1					1	1		2	3	1	54
Applicants Selected for Interview					1		1	8						1								1			12
Applicant(s) Withdrew, Declined Interview, and/or Declined Position																									0
Applicant(s) Recommended for Final Interview					1		1	3						1											6
Applicant(s) Selected for the Position(s)					1		1	1																	3
		AA			AP	þ		CA			FI			HI			NA			OT			ND		
	M	F	ND	M	F	ND	M	F	ND	M	F	ND	M	F	ND	M	F	ND	M	F	ND	M	F	ND	TOTAL
Disabled							2	1															1		4
Veteran							2																		2
Gay or Lesbian				2			4	2											1						9

AA: African American; AP: Asian/Pacific Islander; CA: Caucasian; FI: Filipino; HI: Hispanic; NA: Native American; OT: Other; ND: Not Disclosed;

FPAC 2015 position #35		AA			AP)		CA			FI			HI			NA			OT			ND		
APPLICATION STATUS	M	F	ND	TOTAL																					
Total Applications Received				3			4	9		2			1												19
Applicants with Incomplete Application Materials				2				3		1															6
Applicants Not Meeting Minimum Qualifications																									0
Applicants Late - Not making the position deadline																									0
Applicants who withdrew and/or canceled applying																									0
Total Applications Submitted to the Search Committee				1			4	6		1			1												13
Applicants Selected for Interview							1	3																	4
Applicant(s) Withdrew, Declined Interview, and/or Declined Position																									0
Applicant(s) Recommended for Final Interview							1	1																	2
Applicant(s) Selected for the Position(s)								1																	1
		AA			AP)		CA			FI			НІ			NA			OT			ND		
	M	F	ND	TOTAL																					
Disabled																									0
Veteran																									0
Gay or Lesbian							1																		1

AA: African American; AP: Asian/Pacific Islander; CA: Caucasian; FI: Filipino; HI: Hispanic; NA: Native American; OT: Other; ND: Not Disclosed;

FPAC 2015 position #39		AA			AP	1		CA			FI			HI			NA			OT			ND		
APPLICATION STATUS	M	F	ND	TOTAL																					
Total Applications Received		1					3	1					1									1	1		8
Applicants with Incomplete Application Materials							2	1															1		4
Applicants Not Meeting Minimum Qualifications																									0
Applicants Late - Not making the position deadline																									0
Applicants who withdrew and/or canceled applying																									0
Total Applications Submitted to the Search Committee		1					1						1									1			4
Applicants Selected for Interview		1																				1			2
Applicant(s) Withdrew, Declined Interview, and/or Declined Position																									0
Applicant(s) Recommended for Final Interview		1											1												2
Applicant(s) Selected for the Position(s)		1																							1
		AA			AP			CA			FI			HI			NA			OT			ND		
	M	F	ND	TOTAL																					
Disabled																									0
Veteran							1															1			2
Gay or Lesbian							1																		1

AA: African American; AP: Asian/Pacific Islander; CA: Caucasian; FI: Filipino; HI: Hispanic; NA: Native American; OT: Other; ND: Not Disclosed;

FPAC 2015 position #40		AA			AP)		CA			FI			HI			NA			OT			ND		
APPLICATION STATUS	M	F	ND	TOTAL																					
Total Applications Received		1					1	2					2									1			7
Applicants with Incomplete Application Materials							1																		1
Applicants Not Meeting Minimum Qualifications								1																	1
Applicants Late - Not making the position deadline																									0
Applicants who withdrew and/or canceled applying																									0
Total Applications Submitted to the Search Committee		1						1					2									1			5
Applicants Selected for Interview		1						1					1									1			4
Applicant(s) Withdrew, Declined Interview, and/or Declined Position		1											1												2
Applicant(s) Recommended for Final Interview								1														1			2
Applicant(s) Selected for the Position(s)								1																	1
		AA			AP	þ		CA			FI			HI			NA			OT			ND		
	M	F	ND	TOTAL																					
Disabled																									0
Veteran																						1			1
Gay or Lesbian																									0

AA: African American; AP: Asian/Pacific Islander; CA: Caucasian; FI: Filipino; HI: Hispanic; NA: Native American; OT: Other; ND: Not Disclosed;

FPAC 2015 positions #42 & #43		AA			AP	•		CA			FI			НІ			NA			OT			ND		
APPLICATION STATUS	M	F	ND	TOTAL																					
Total Applications Received	2	6		3	10		2	9		1			2	5						1		1	2	2	46
Applicants with Incomplete Application Materials	1	4			2		1	4						1									1		14
Applicants Not Meeting Minimum Qualifications																				1					1
Applicants Did Not Pass Equivalency																									0
Applicants who withdrew and/or canceled applying																									0
Total Applications Submitted to the Search Committee	1	2		3	8		1	5		1			2	4								1	1	2	31
Applicants Selected for Interview	1	1		1	4			3		1				1											12
Applicant(s) Withdrew, Declined Interview, and/or Declined Position	1																								1
Applicant(s) Recommended for Final Interview - for FT Position				1						1				1											3
Applicant(s) Selected for TT Position(s)				1										1											2
Applicant(s) Selected for PT Pool Position(s)					4			3																	7
		AA			AP	þ		CA			FI			НІ			NA			OT			ND		
	M	F	ND	TOTAL																					
Disabled		1					1	1					1												4
Veteran																									0
Gay or Lesbian		1		1			1	1						1											5

AA: African American; AP: Asian/Pacific Islander; CA: Caucasian; FI: Filipino; HI: Hispanic; NA: Native American; OT: Other; ND: Not Disclosed;

FPAC 2015 position #46		AA			AP)		CA			FI			HI			NA			OT			ND		İ
APPLICATION STATUS	M	F	ND	M	F	ND	M	F	ND	M	F	ND	M	F	ND	M	F	ND	M	F	ND	M	F	ND	TOTAL
Total Applications Received	3	2		8	9		15	6		2			2	1					1	1				3	53
Applicants with Incomplete Application Materials	3	1		5	4		3	1		1									1					2	21
Applicants Not Meeting Minimum Qualifications																									0
Applicants Did Not Pass Equivalency																									0
Applicants who withdrew and/or canceled applying				1			1	1																	3
Total Applications Submitted to the Search Committee		1		2	5		11	4		1			2	1						1				1	29
Applicants Selected for Interview		1			2		4			1				1						1					10
Applicant(s) Withdrew, Declined Interview, and/or Declined Position		1					3																		4
Applicant(s) Recommended for Final Interview - for FT Position					1					1															2
Applicant(s) Selected for TT Position(s)					1																				1
		AA			AP)		CA			FI			HI			NA			OT			ND		
	M	F	ND	M	F	ND	M	F	ND	M	F	ND	M	F	ND	M	F	ND	M	F	ND	M	F	ND	TOTAL
Disabled		1																							1
Veteran																									0
Gay or Lesbian				1			1			1															3

AA: African American; AP: Asian/Pacific Islander; CA: Caucasian; FI: Filipino; HI: Hispanic; NA: Native American; OT: Other; ND: Not Disclosed;

FPAC 2015 position #48		AA			AP)		CA			FI			HI			NA			OT			ND		
APPLICATION STATUS	M	F	ND	TOTAL																					
Total Applications Received				2	4		1	1		1													2		11
Applicants with Incomplete Application Materials				1	2		1	1															2		7
Applicants Not Meeting Minimum Qualifications																									0
Applicants Did Not Pass Equivalency																									0
Applicants who withdrew and/or canceled applying										1															1
Total Applications Submitted to the Search Committee				1	2																				3
Applicants Selected for Interview				1	2																				3
Applicant(s) Withdrew, Declined Interview, and/or Declined Position																									0
Applicant(s) Recommended for Final Interview - for FT Position					2																				2
Applicant(s) Selected for TT Position(s)					1																				1
		AA			AP)		CA			FI			HI			NA			OT			ND		
	M	F	ND	TOTAL																					
Disabled																									0
Veteran																									0
Gay or Lesbian										1															1

AA: African American; AP: Asian/Pacific Islander; CA: Caucasian; FI: Filipino; HI: Hispanic; NA: Native American; OT: Other; ND: Not Disclosed;

FPAC 2015 positions #49 & #50		AA			AF)		CA			FI			НІ			NA			OT			ND		
APPLICATION STATUS	M	F	ND	M	F	ND	M	F	ND	M	F	ND	M	F	ND	M	F	ND	M	F	ND	M	F	ND	TOTAL
Total Applications Received		3			2		31	27			2		6	2	1				3	4		2	3	6	92
Applicants with Incomplete Application Materials							14	6					2	2					1	1			1	2	29
Applicants Not Meeting Minimum Qualifications							3	2												1				1	7
Applicants Late - Not making the position deadline																									0
Applicants who withdrew and/or canceled applying							1	1																	2
Total Applications Submitted to the Search Committee		3			2		13	18			2		4		1				2	2		2	2	3	54
Applicants Selected for Interview							2	7			2		1												12
Applicant(s) Withdrew, Declined Interview, and/or Declined Position																									0
Applicant(s) Recommended for Final Interview								3																	3
Applicant(s) Selected for the Position(s)								2																	2
		AA			AF)		CA			FI			НІ			NA			OT			ND		
	M	F	ND	M	F	ND	M	F	ND	M	F	ND	M	F	ND	M	F	ND	M	F	ND	M	F	ND	TOTAL
Disabled		1					2	1												1					5
Veteran							1																		1
Gay or Lesbian		1					5	5			1			1										1	14

AA: African American; AP: Asian/Pacific Islander; CA: Caucasian; FI: Filipino; HI: Hispanic; NA: Native American; OT: Other; ND: Not Disclosed;

ADMINISTRATIVE POSITIONS APPLICANT EEO DATA by JOB POSTING

Administrative Position #1		AA			AP			CA			FI			HI			NA		(TC]	ND	
APPLICANT STATUS	M	F	ND/O	M	F ND/	o TOTAL																		
Total Applications Received				1	1		1	1															1	5
Applicants Not Meeting Minimum Qualifications																								0
Applicants - Incomplete Application Materials at Job Posting Deadline					1			1															1	3
Applicants - Not passing Equivalency																								0
Applicants - Withdrew and/or canceled applying																								0
Total Applications Submitted to the Search Committee				1				1																2
Applicants Selected for Interview				1				1																2
Applicant(s) Withdrew, Declined Interview, and/or Declined Position																								0
Applicant(s) Recommended for Final Interview				1				1																2
Applicant(s) Withdrew, Declined Interview, and/or Declined Position				1																				1
Applicant(s) Selected for the Position(s)								1																1
		AA			AP			CA			FI			HI			NA		(TC]	ND	
	M	F	ND/O	M	F ND/	O TOTAL																		
Disabled																								0
Veteran																								0
Gay or Lesbian																								0

AA: African American; AP: Asian/Pacific Islander; CA: Caucasian; FI: Filipino; HI: Hispanic; NA: Native American; OT: Other; ND: Not Disclosed;

M: Male; F: Female; ND/O: Not Disclosed or Other

Administrative Position #2		AA			AP			CA			FI			HI			NA		(OT			ND		
APPLICANT STATUS	M	F	ND/O	M	F	ND/O	M	F	ND/O	M	F	ND/O	M	F	ND/O	M	F	ID/O	M	F	ND/O	M	F	ID/O	TOTAL
Total Applications Received	12	4		2	3		14	11					4									1		2	53
Applicants Not Meeting Minimum Qualifications	6	1			1		4	3					2												17
Applicants - Incomplete Application Materials at Job Posting Deadline	1				1		3	2																	7
Applicants - Not passing Equivalency								1																	1
Applicants - Withdrew and/or canceled applying				1	1		1																	1	4
Total Applications Submitted to the Search Committee	5	3		1			6	5					2									1		1	24
Applicants Selected for Interview	2						1	2																1	6
Applicant(s) Withdrew, Declined Interview, and/or Declined Position	1																							1	2
Applicant(s) Recommended for Final Interview							1	2																	3
Applicant(s) Withdrew, Declined Interview, and/or Declined Position																									0
Applicant(s) Selected for the Position(s)								1																	1
		AA			AP			CA			FI			HI			NA		(ТО			ND		
	M	F	ND/O	M	F	ND/O	M	F	ND/O	M	F	ND/O	M	F	ND/O	M	F	ID/O	M	F	ND/O	M	F	ID/O]	TOTAL
Disabled								1					1												2
Veteran	2						1																		3
Gay or Lesbian	1				1			1					1												4

AA: African American; AP: Asian/Pacific Islander; CA: Caucasian; FI: Filipino; HI: Hispanic; NA: Native American; OT: Other; ND: Not Disclosed;

Administrative Position #3		AA			AP			CA			FI			НІ			NA			OT]	ND	
APPLICANT STATUS	M	F	ND/O	M	F ND	O TOTAL																		
Total Applications Received		1																						1
Applicants Not Meeting Minimum Qualifications																								0
Applicants - Incomplete Application Materials at Job Posting Deadline																								0
Applicants - Not passing Equivalency																								0
Applicants - Withdrew and/or canceled applying																								0
Total Applications Submitted to the Search Committee		1																						1
Applicants Selected for Interview		1																						1
Applicant(s) Withdrew, Declined Interview, and/or Declined Position																								0
Applicant(s) Recommended for Final Interview		1																						1
Applicant(s) Withdrew, Declined Interview, and/or Declined Position																								0
Applicant(s) Selected for the Position(s)		1																						1
		AA			AP			CA			FI			HI			NA			OT]	ND	
	M	F	ND/O	M	F ND	O TOTAL																		
Disabled																								0
Veteran																								0
Gay or Lesbian																								0

AA: African American; AP: Asian/Pacific Islander; CA: Caucasian; FI: Filipino; HI: Hispanic; NA: Native American; OT: Other; ND: Not Disclosed;

Administrative Position #4		AA			AP			CA			FI			НІ			NA			OT			ND	
APPLICANT STATUS	M	F	ND/O	M	F N	D/O TOTA																		
Total Applications Received							1						1	1						1				4
Applicants Not Meeting Minimum Qualifications																								0
Applicants - Incomplete Application Materials at Job Posting Deadline																								0
Applicants - Not passing Equivalency																								0
Applicants - Withdrew and/or canceled applying																								0
Total Applications Submitted to the Search Committee							1						1	1						1				4
Applicants Selected for Interview													1	1										2
Applicant(s) Withdrew, Declined Interview, and/or Declined Position																								0
Applicant(s) Recommended for Final Interview													1	1										2
Applicant(s) Withdrew, Declined Interview, and/or Declined Position														1										1
Applicant(s) Selected for the Position(s)													1											1
		AA			AP			CA			FI			HI			NA			OT			ND	
	M	F	ND/O	M	FN	D/O TOTA																		
Disabled																								0
Veteran																								0
Gay or Lesbian																								0

AA: African American; AP: Asian/Pacific Islander; CA: Caucasian; FI: Filipino; HI: Hispanic; NA: Native American; OT: Other; ND: Not Disclosed;

Administrative Position #5		AA			AP)		CA			FI			HI			NA			OT			ND		
APPLICANT STATUS	M	F	ND/O	TOTAL																					
Total Applications Received	3	3		1			5	4		1	1		3	1								1			23
Applicants Not Meeting Minimum Qualifications	2	1		1			3	1		1			2	1											12
Applicants - Incomplete Application Materials at Job Posting Deadline																									0
Applicants - Not passing Equivalency								1																	1
Applicants - Withdrew and/or canceled applying																									0
Total Applications Submitted to the Search Committee	1	2					2	2			1		1									1			10
Applicants Not Selected for Interview	1	1					1						1											1	5
Applicants Selected for Interview		1					1	2			1														5
Applicant(s) Withdrew, Declined Interview, and/or Declined Position																									0
Applicant(s) Not Recommended for Final Interview		1																							1
Applicant(s) Recommended for Final Interview							1	2			1														4
Applicant(s) Withdrew, Declined Interview, and/or Declined Position																									0
Applicant(s) Selected for the Position(s)								1																	1
		AA			AP)		CA			FI			HI			NA			OT			ND		
	M	F	ND/O	TOTAL																					
Disabled								1					1												2
Veteran																									0
Gay or Lesbian								1					1												2

AA: African American; AP: Asian/Pacific Islander; CA: Caucasian; FI: Filipino; HI: Hispanic; NA: Native American; OT: Other; ND: Not Disclosed;

M: Male; F: Female; ND/O: Not Disclosed or Other

Administrative Position #6		AA			AP)		CA			FI			HI			NA			OT			ND		
APPLICANT STATUS	M	F	ND/O	TOTAL																					
Total Applications Received	3	1					4	2	1					1											12
Applicants Not Meeting Minimum Qualifications							1																		1
Applicants - Incomplete Application Materials at Job Posting Deadline							1																		1
Applicants - Not passing Equivalency																									0
Applicants - Withdrew and/or canceled applying									1																1
Total Applications Submitted to the Search Committee	3	1					2	2						1											9
Applicants Not Selected for Interview	2						1																		3
Applicants Selected for Interview	1	1					1	2						1											6
Applicant(s) Withdrew, Declined Interview, and/or Declined Position																									0
Applicant(s) Not Recommended for Final Interview	1	1					1							1											4
Applicant(s) Recommended for Final Interview								2																	2
Applicant(s) Withdrew, Declined Interview, and/or Declined Position																									0
Applicant(s) Selected for the Position(s)								1																	1
		AA			AP)		CA			FI			HI			NA			OT			ND		
	M	F	ND/O	TOTAL																					
Disabled																									0
Veteran																									0
Gay or Lesbian							2		1											•					3

AA: African American; AP: Asian/Pacific Islander; CA: Caucasian; FI: Filipino; HI: Hispanic; NA: Native American; OT: Other; ND: Not Disclosed;

M: Male; F: Female; ND/O: Not Disclosed or Other

Administrative Position #7		AA			AP			CA			FI			HI			NA			OT			ND		
APPLICANT STATUS	M	F	ND/O	TOTAL																					
Total Applications Received		3			3		4	3					1	4					1				1		20
Applicants Not Meeting Minimum Qualifications																									0
Applicants - Incomplete Application Materials at Job Posting Deadline		2												1											3
Applicants - Not passing Equivalency																									0
Applicants - Withdrew and/or canceled applying							1																		1
Total Applications Submitted to the Search Committee		1			3		3	3					1	3					1				1		16
Applicants Not Selected for Interview																									0
Applicants Selected for Interview		1					1	1																	3
Applicant(s) Withdrew, Declined Interview, and/or Declined Position																									0
Applicant(s) Not Recommended for Final Interview																									0
Applicant(s) Recommended for Final Interview								1																	1
Applicant(s) Withdrew, Declined Interview, and/or Declined Position																									0
Applicant(s) Selected for the Position(s)								1																	1
		AA	-		AP			CA			FI			HI			NA			OT			ND		
	M	F	ND/O	TOTAL																					
Disabled																									0
Veteran																									0
Gay or Lesbian																									0

AA: African American; AP: Asian/Pacific Islander; CA: Caucasian; FI: Filipino; HI: Hispanic; NA: Native American; OT: Other; ND: Not Disclosed;

M: Male; F: Female; ND/O: Not Disclosed or Other

Administrative Position #8		AA			AP			CA			FI			HI			NA			OT			ND		
APPLICANT STATUS	M	F	ND/O	M	F	ND/O	M	F	ND/O	M	F	ND/O	M	F	ND/O	M	F	ND/O	M	F	ND/O	M	F	ND/O	TOTAL
Total Applications Received	10	6		4	1		7	8		1	2		5	4						2			1	1	52
Applicants Not Meeting Minimum Qualifications	1						1	2			1									1					6
Applicants - Incomplete Application Materials at Job Posting Deadline	2	4		2	1						1			1										1	12
Applicants - Not passing Equivalency																									0
Applicants - Withdrew and/or canceled applying							1																		1
Total Applications Submitted to the Search Committee	7	2		2			5	6		1			5	3						1					32
Applicants Not Selected for Interview	5	1		2			4	5					3	1										1	22
Applicants Selected for Interview	2	1					1	1		1			2	2						1					11
Applicant(s) Withdrew, Declined Interview, and/or Declined Position		1					1	1																	3
Applicant(s) Not Recommended for Final Interview	2												2	1						1					6
Applicant(s) Recommended for Final Interview										1				1											2
Applicant(s) Withdrew, Declined Interview, and/or Declined Position																									0
Applicant(s) Selected for the Position(s)										1															1
		AA			AP			CA			FI			HI			NA			OT			ND		
	M	F	ND/O	M	F	ND/O	M	F	ND/O	M	F	ND/O	M	F	ND/O	M	F	ND/O	M	F	ND/O	M	F	ND/O	TOTAL
Disabled							1																		1
Veteran					1								1												2
Gay or Lesbian	2			1			2	1					2												8

AA: African American; AP: Asian/Pacific Islander; CA: Caucasian; FI: Filipino; HI: Hispanic; NA: Native American; OT: Other; ND: Not Disclosed;

M: Male; F: Female; ND/O: Not Disclosed or Other

Administrative Position #9		AA			AP			CA			FI			HI]	NA		(TC			ND		
APPLICANT STATUS	M	F	ND/O	M	F	D/O	M	F	ND/O	M	F	ID/O T	OTAL												
Total Applications Received	2	1			1		2	1					1	1						2				1	12
Applicants Not Meeting Minimum Qualifications		1																		1					2
Applicants - Incomplete Application Materials at Job Posting Deadline																									0
Applicants - Not passing Equivalency																									0
Applicants - Withdrew and/or canceled applying																									0
Total Applications Submitted to the Search Committee	2				1		2	1					1	1						1				1	10
Applicants Selected for Interview	1													1						1					3
Applicant(s) Withdrew, Declined Interview, and/or Declined Position																									0
Applicant(s) Recommended for Final Interview	1													1						1					3
Applicant(s) Withdrew, Declined Interview, and/or Declined Position																									0
Applicant(s) Selected for the Position(s)																				1					1
		AA			AP			CA			FI			HI]	NA		(ТС			ND		
	M	F	ND/O	M	F	D/O	M	F	ND/O	M	F	ID/O T	OTAL												
Disabled																									0
Veteran																									0
Gay or Lesbian																									0

AA: African American; AP: Asian/Pacific Islander; CA: Caucasian; FI: Filipino; HI: Hispanic; NA: Native American; OT: Other; ND: Not Disclosed;

Administrative Position #10		AA			AP			CA			FI			HI			NA			ОТ			ND	
APPLICANT STATUS	M	F	ND/O	M	F NE	O TOTAL																		
Total Applications Received		2			2			1						1						1			1	8
Applicants Not Meeting Minimum Qualifications																								0
Applicants - Incomplete Application Materials at Job Posting Deadline					1																			1
Applicants - Not passing Equivalency																								0
Applicants - Withdrew and/or canceled applying																								0
Total Applications Submitted to the Search Committee		2			1			1						1						1			1	7
Applicants Selected for Interview		2			1			1						1						1			1	7
Applicant(s) Withdrew, Declined Interview, and/or Declined Position																								0
Applicant(s) Recommended for Final Interview		1												1									1	3
Applicant(s) Withdrew, Declined Interview, and/or Declined Position																								0
Applicant(s) Selected for the Position(s)														1										1
		AA			AP			CA			FI			HI			NA			ОТ			ND	
	M	F	ND/O	M	F NE	O TOTAL																		
Disabled																								0
Veteran																								0
Gay or Lesbian																								0

AA: African American; AP: Asian/Pacific Islander; CA: Caucasian; FI: Filipino; HI: Hispanic; NA: Native American; OT: Other; ND: Not Disclosed;

Administrative Position #11		AA			AP			CA			FI			HI			NA		(TC			ND	
APPLICANT STATUS	M	F	ND/O	M	F ND	O TOTAL																		
Total Applications Received	2			1	3		2	4						1									4	17
Applicants Not Meeting Minimum Qualifications																								0
Applicants - Incomplete Application Materials at Job Posting Deadline					1		1	1															1	4
Applicants - Not passing Equivalency																								0
Applicants - Withdrew and/or canceled applying								1															1	2
Total Applications Submitted to the Search Committee	2			1	2		1	2						1									2	11
Applicants Selected for Interview	1			1	2																		1	5
Applicant(s) Withdrew, Declined Interview, and/or Declined Position				1	1																			2
Applicant(s) Recommended for Final Interview	1				1																		1	3
Applicant(s) Withdrew, Declined Interview, and/or Declined Position																								0
Applicant(s) Selected for the Position(s)	i																						1	1
		AA			AP			CA			FI			HI			NA		(TC			ND	
	M	F	ND/O	M	F ND	O TOTAL																		
Disabled								1																1
Veteran																								0
Gay or Lesbian							1																	1

AA: African American; AP: Asian/Pacific Islander; CA: Caucasian; FI: Filipino; HI: Hispanic; NA: Native American; OT: Other; ND: Not Disclosed;

Administrative Position #12		AA			AP			CA			FI			HI			NA			ОТ			ND		
APPLICANT STATUS	M	F	ND/O	M	F N	D/O T(OTAL																		
Total Applications Received	1	1		1	2		4	1		1			3			1			1	1		1	2	2	22
Applicants Not Meeting Minimum Qualifications	1			1			1						1						1						5
Applicants - Incomplete Application Materials at Job Posting Deadline							1						1												2
Applicants - Not passing Equivalency																									0
Applicants - Withdrew and/or canceled applying																				1					1
Total Applications Submitted to the Search Committee		1			2		2	1		1			1			1						1	2	2	14
Applicants Selected for Interview		1			1		1			1						1						1	1		7
Applicant(s) Withdrew, Declined Interview, and/or Declined Position																1							1		2
Applicant(s) Recommended for Final Interview					1																	1			2
Applicant(s) Withdrew, Declined Interview, and/or Declined Position																									0
Applicant(s) Selected for the Position(s)					1																				1
		AA			AP			CA			FI			HI			NA			OT			ND		
	M	F	ND/O	M	F N	D/O T(OTAL																		
Disabled													1												1
Veteran																					•				0
Gay or Lesbian							1																		1

AA: African American; AP: Asian/Pacific Islander; CA: Caucasian; FI: Filipino; HI: Hispanic; NA: Native American; OT: Other; ND: Not Disclosed;

Administrative Position #13		AA			AP			CA			FI			HI			NA			ОТ			ND		
APPLICANT STATUS	M	F	ND/O	TOTAL																					
Total Applications Received							3	1	1														1		6
Applicants Not Meeting Minimum Qualifications																									0
Applicants - Incomplete Application Materials at Job Posting Deadline							1		1																2
Applicants - Not passing Equivalency																									0
Applicants - Withdrew and/or canceled applying							1																		1
Total Applications Submitted to the Search Committee							1	1																	2
Applicants Selected for Interview																									0
Applicant(s) Withdrew, Declined Interview, and/or Declined Position																									0
Applicant(s) Recommended for Final Interview																									0
Applicant(s) Withdrew, Declined Interview, and/or Declined Position																									0
Applicant(s) Selected for the Position(s)																							1		1
		AA			AP			CA			FI			HI			NA			OT			ND		
	M	F	ND/O	TOTAL																					
Disabled																									0
Veteran																									0
Gay or Lesbian																									0

never got back paperwork from search process

AA: African American; AP: Asian/Pacific Islander; CA: Caucasian; FI: Filipino; HI: Hispanic; NA: Native American; OT: Other; ND: Not Disclosed;

Administrative Position #14		AA			AP			CA			FI			HI			NA			OT			ND		
APPLICANT STATUS	M	F	ND/O	M	F	ID/O	M	F	ND/O	M	F	ID/O T	TOTAL												
Total Applications Received	3	3		1	1		2	8			1		2	3					3	1		1			29
Applicants Not Meeting Minimum Qualifications																									0
Applicants - Incomplete Application Materials at Job Posting Deadline	1			1	1			2						1					1						7
Applicants - Not passing Equivalency																									0
Applicants - Withdrew and/or canceled applying																									0
Total Applications Submitted to the Search Committee	2	3					2	6			1		2	2					2	1		1			22
Applicants Selected for Interview							1	2			1			1					1						6
Applicant(s) Withdrew, Declined Interview, and/or Declined Position								1																	1
Applicant(s) Recommended for Final Interview							1	1						1											3
Applicant(s) Withdrew, Declined Interview, and/or Declined Position																									0
Applicant(s) Selected for the Position(s)							1																		1
		AA			AP			CA			FI			HI			NA			OT			ND		
	M	F	ND/O	M	F	ID/O	M	F	ND/O	M	F	ID/O T	TOTAL												
Disabled																			1			1			2
Veteran																						1			1
Gay or Lesbian							1	3					1	1					2						8

AA: African American; AP: Asian/Pacific Islander; CA: Caucasian; FI: Filipino; HI: Hispanic; NA: Native American; OT: Other; ND: Not Disclosed;

Administrative Position #15		AA			AP			CA			FI			HI			NA			OT			ND	
APPLICANT STATUS	M	F	ND/O	M	F N	D/O TOTA																		
Total Applications Received					3		2	2											1	1				9
Applicants Not Meeting Minimum Qualifications								1																1
Applicants Not Passing Equivalency																				1				
Applicants - Incomplete Application Materials at Job Posting Deadline					2		1																	3
Applicants - Not passing Equivalency																								0
Applicants - Withdrew and/or canceled applying																			1					1
Total Applications Submitted to the Search Committee					1		1	1																3
Applicants Selected for Interview					1			1																2
Applicant(s) Withdrew, Declined Interview, and/or Declined Position																								0
Applicant(s) Recommended for Final Interview								1																1
Applicant(s) Withdrew, Declined Interview, and/or Declined Position																								0
Applicant(s) Selected for the Position(s)								1																1
		AA			AP			CA			FI			HI			NA			OT			ND	
	M	F	ND/O	M	F N	D/O TOTA																		
Disabled																								0
Veteran																								0
Gay or Lesbian																								0

AA: African American; AP: Asian/Pacific Islander; CA: Caucasian; FI: Filipino; HI: Hispanic; NA: Native American; OT: Other; ND: Not Disclosed;

Administrative Position #16		AA			AP			CA			FI			HI		-	NA		(Т]	ND	
APPLICANT STATUS	M	F	ND/O	M	F N	0/0	M	F۱	ID/O	M	F ND	/O TOTAL												
Total Applications Received	2	2			1		2	1					1							1		1		11
Applicants Not Meeting Minimum Qualifications																				T				0
Applicants - Incomplete Application Materials at Job Posting Deadline		2																		T				2
Applicants - Not passing Equivalency																								0
Applicants - Withdrew and/or canceled applying																				1				1
Total Applications Submitted to the Search Committee	2				1		2	1					1									1		8
Applicants Selected for Interview	1				1		1	1																4
Applicant(s) Withdrew, Declined Interview, and/or Declined Position							1																	1
Applicant(s) Recommended for Final Interview	1							1												T		1		3
Applicant(s) Withdrew, Declined Interview, and/or Declined Position																				T				0
Applicant(s) Selected for the Position(s)								1																1
		AA			AP			CA			FI			HI		-	NA		(T]	ND	
	M	F	ND/O	M	F N	0/0	M	F۱	ID/O	M	F ND	/O TOTAL												
Disabled	1																							1
Veteran							1													T				1
Gay or Lesbian	1																			T				1

AA: African American; AP: Asian/Pacific Islander; CA: Caucasian; FI: Filipino; HI: Hispanic; NA: Native American; OT: Other; ND: Not Disclosed;

APPLICANT by EHNICITY by JOB POSTING - FT TENURE-TRACK FACULTY & ADMINISTRATIVE POSITIONS (Disqualified = Not meeting application deadline; Not meeting MQ; Not Passing Equivalency)

FPAC approved 3/6/15

TTHE approved 5/6/15											
TOTAL APPLICATIONS											
Total	59	100%									
Caucasian	12	20%									
African American	12	20%									
Asian Pacific Isl	16	27%									
Filipino	5	8%									
Hispanic/Latino/a	4	7%									
Other	4	7%									
Not Disclosed	6	10%									

^{*}Final Interview for FT Positions

2 FT Faculty Recommended for Hire: 1 declined position Finalist - No prior CCSF employ

13 PT Pool Hires: 2 CA; 3AA; 5 AP; 1 HI; 2 ND

Position approved FPAC 3-6-15

DISQUA	DISQUALIFIED*										
Total	18	31%									
Caucasian	3	17%									
African American	7	39%									
Asian Pacific Isl	3	17%									
Filipino	1	6%									
Hispanic/Latino/a	1	6%									
Other	1	6%									
Not Disclosed	0	0%									

APPS TO C	OMMITT	EE
Total	41	69%
Caucasian	9	22%
African American	5	12%
Asian Pacific Isl	13	32%
Filipino	4	10%
Hispanic/Latino/a	3	7%
Other	3	7%
Not Disclosed	4	10%

1st INTV W/COMM									
Total	26	44%							
Caucasian	5	19%							
African American	4	15%							
Asian Pacific Isl	7	27%							
Filipino	3	12%							
Hispanic/Latino/a	2	8%							
Other	2	8%							
Not Disclosed	3	12%							

FINAL IN	TERVIEW	7*
Total	8	14%
Caucasian	1	13%
African American	0	0%
Asian Pacific Isl	2	25%
Filipino	3	38%
Hispanic/Latino/a	1	13%
Other	1	13%
Not Disclosed	0	0%

HIRED											
Total	2	3%									
Caucasian	0	0%									
African American	0	0%									
Asian Pacific Isl	1	50%									
Filipino	0	0%									
Hispanic/Latino/a	1	50%									
Other	0	0%									
Not Disclosed	0	0%									

approved 2013-14

11										
TOTAL APPLICATIONS										
Total	12	100%								
Caucasian	5	42%								
African American	1	8%								
Asian Pacific Isl	3	25%								
Other	2									
Not Disclosed	1	8%								

position approved 2013-2014

DISQUALIFIED*										
Total	7	58%								
Caucasian	2	29%								
African American	1	14%								
Asian Pacific Isl	3	43%								
Other	1									
Not Disclosed	0	0%								

APPS TO COMMITTEE									
Total	5	42%							
Caucasian	3	60%							
African American	0	0%							
Asian Pacific Isl	0	0%							
Other	1	20%							
Not Disclosed	1	20%							

1st INTV W/COMM		
Total	4	33%
Caucasian	3	75%
African American	0	0%
Asian Pacific Isl	0	0%
Other	1	25%
Not Disclosed	0	0%

FINAL INTERVIEW		
Total	1	8%
Caucasian	1	100%
African American	0	0%
Asian Pacific Isl	0	0%
Other	0	
Not Disclosed	0	0%

HIRED		
Total	1	8%
Caucasian	1	100%
African American	0	0%
Asian Pacific Isl	0	0%
Other	0	0%
Not Disclosed	0	0%

FPAC 2014 #28 & FPAC 2015 #44 & #45

TOTAL APPLICATIONS		
Total	28	100%
Caucasian	13	46%
African American	1	4%
Asian Pacific Isl	7	25%
Hispanic/Latino/a	1	4%
Not Disclosed	6	21%

^{* 1} position approved FPAC 2014; 2 positions approved FPAC 2015

DISQUALIFIED*		
Total	12	43%
Caucasian	6	50%
African American	0	0%
Asian Pacific Isl	2	17%
Hispanic/Latino/a	0	0%
Not Disclosed	4	33%

APPS TO COMMITTEE		
Total	16	57%
Caucasian	7	44%
African American	1	6%
Asian Pacific Isl	5	31%
Hispanic/Latino/a	1	6%
Not Disclosed	2	13%

1st INTV W/COMM		
Total	7	25%
Caucasian	2	29%
African American	1	14%
Asian Pacific Isl	2	29%
Hispanic/Latino/a	1	14%
Not Disclosed	1	14%

FINAL INTERVIEW		
Total	3	11%
Caucasian	1	33%
African American	0	0%
Asian Pacific Isl	1	33%
Hispanic/Latino/a	1	33%
Not Disclosed	0	0%

HIRED		
Total	3	11%
Caucasian	1	33%
African American	0	0%
Asian Pacific Isl	1	33%
Hispanic/Latino/a	1	33%
Not Disclosed	0	0%

APPLICANT by EHNICITY by JOB POSTING - FT TENURE-TRACK FACULTY ADMINISTRATIVE POSITIONS (Disqualified = Not meeting application deadline; Not meeting MQ; Not Passing Equivalency)

FPAC 2015 #1

TOTAL APPLICATIONS		
Total	7	100%
Caucasian	5	71%
Hispanic/Latino/a	2	29%

DISQUALIFIED*		
Total	4	57%
Caucasian	4	100%
Hispanic/Latino/a	0	0%

APPS TO COMMITTEE		
Total	3	43%
Caucasian	1	33%
Hispanic/Latino/a	2	67%

1st INTV W/COMM		
Total	2	29%
Caucasian	1	50%
Hispanic/Latino/a	1	50%

FINAL INTERVIEW		
Total	1	14%
Caucasian	0	0%
Hispanic/Latino/a	1	100%

HIRED		
Total	1	14%
Caucasian	0	0%
Hispanic/Latino/a	1	100%

FPAC 2015 #3

TOTAL APPLICATIONS		
Total	3	100%
Caucasian	2	67%
Other	1	33%

DISQUALIFIED*		
Total	0	0%
Caucasian	0	0%
Other	0	0%

APPS TO COMMITTEE		
Total	3	100%
Caucasian	2	67%
Other	1	33%

1st INTV W/COMM		
Total	2	67%
Caucasian	1	50%
Other	1	50%

FINAL INTERVIEW		
Total	1	33%
Caucasian	0	0%
Other	1	100%

HIRED		
Total	1	33%
Caucasian	0	0%
Other	1	100%

FPAC 2015 #6

TOTAL APPLICATIONS		
Total	21	100%
Caucasian	9	43%
African American	1	5%
Asian Pacific Isl	1	5%
Hispanic/Latino/a	3	14%
Other	3	14%
Not Disclosed	4	19%

DISQUALIFIED*		
Total	5	24%
Caucasian	2	40%
African American	0	0%
Asian Pacific Isl	0	0%
Hispanic/Latino/a	0	0%
Other	1	20%
Not Disclosed	2	40%

APPS TO COMMITTEE		
Total	16	76%
Caucasian	7	44%
African American	1	6%
Asian Pacific Isl	1	6%
Hispanic/Latino/a	3	19%
Other	2	13%
Not Disclosed	2	13%

1st INTV W/COMM		
Total	3	14%
Caucasian	1	33%
African American	0	0%
Asian Pacific Isl	0	0%
Hispanic/Latino/a	0	0%
Other	1	33%
Not Disclosed	1	33%

FINAL INTERVIEW		
Total	2	10%
Caucasian	0	0%
African American	0	0%
Asian Pacific Isl	0	0%
Hispanic/Latino/a	0	0%
Other	1	50%
Not Disclosed	1	50%

HIRED		
Total	1	5%
Caucasian	0	0%
African American	0	0%
Asian Pacific Isl	0	0%
Hispanic/Latino/a	0	0%
Other	0	0%
Not Disclosed	1	100%

APPLICANT by EHNICITY by JOB POSTING - FT TENURE-TRACK FACULTY ADMINISTRATIVE POSITIONS (Disqualified = Not meeting application deadline; Not meeting MQ; Not Passing Equivalency)

FPAC 2015 #8

TOTAL APPLICATIONS		
Total	11	100%
Caucasian	4	36%
Asian Pacific Isl	4	36%
Other	2	18%
Not Disclosed	1	9%

Finalist - inhouse

DISQUALIFIED*		
Total	7	64%
Caucasian	1	14%
Asian Pacific Isl	4	57%
Other	1	14%
Not Disclosed	1	14%

APPS TO COMMITTEE		
Total	4	36%
Caucasian	3	75%
Asian Pacific Isl	0	0%
Other	1	25%
Not Disclosed	0	0%

1st INTV W/COMM		
Total	3	27%
Caucasian	3	100%
Asian Pacific Isl	0	0%
Other	0	0%
Not Disclosed	0	0%

FINAL INTERVIEW		
Total	2	18%
Caucasian	2	100%
Asian Pacific Isl	0	0%
Other	0	0%
Not Disclosed	0	0%

HIRED		
Total	1	9%
Caucasian	1	100%
Asian Pacific Isl	0	0%
Other	0	0%
Not Disclosed	0	0%

FPAC 2015 #9

TOTAL APPLICATIONS		
Total	12	100%
Caucasian	5	42%
African American	4	33%
Asian Pacific Isl	1	8%
Hispanic/Latino/a	1	8%
Not Disclosed	1	8%

DISQUALIFIED*		
Total	4	33%
Caucasian	3	75%
African American	1	25%
Asian Pacific Isl	0	0%
Hispanic/Latino/a	0	0%
Not Disclosed	0	0%

APPS TO COMMITTEE		
Total	8	67%
Caucasian	2	25%
African American	3	38%
Asian Pacific Isl	1	13%
Hispanic/Latino/a	1	13%
Not Disclosed	1	13%

1st INTV W/COMM		
Total	1	8%
Caucasian	0	0%
African American	1	100%
Asian Pacific Isl	0	0%
Hispanic/Latino/a	0	0%
Not Disclosed	0	0%

FINAL INTERVIEW		
Total	1	8%
Caucasian	0	0%
African American	1	100%
Asian Pacific Isl	0	0%
Hispanic/Latino/a	0	0%
Not Disclosed	0	0%

HIRED		
Total	1	8%
Caucasian	0	0%
African American	1	100%
Asian Pacific Isl	0	0%
Hispanic/Latino/a	0	0%
Not Disclosed	0	0%

FPAC 2015 #10

TOTAL APPLICATIONS		
Total	2	100%
Caucasian	2	100%

DISQUALIFIED*		
Total	0	0%
Caucasian	0	0%

APPS TO COMMITTEE		
Total	1	50%
Caucasian	1	100%

1st INTV W/COMM		
Total	1	50%
Caucasian	1	100%

FINAL INTERVIEW		
Total	1	50%
Caucasian	1	100%

HIRED		
Total	1	50%
Caucasian	1	100%

11110 2010 1112		
TOTAL APPLICATIONS		
Total	22	100%
Caucasian	15	68%
Asian Pacific Isl	1	5%
Hispanic/Latino/a	2	9%
Other	2	9%
Not Disclosed	2	9%

DISQUALIFIED*		
Total	10	45%
Caucasian	6	0%
Asian Pacific Isl	0	0%
Hispanic/Latino/a	2	0%
Other	1	10%
Not Disclosed	1	10%

APPS TO COMMITTEE		
Total	12	55%
Caucasian	9	75%
Asian Pacific Isl	1	8%
Hispanic/Latino/a	0	0%
Other	1	8%
Not Disclosed	1	8%

1st INTV W/COMM		
Total	3	14%
Caucasian	1	33%
Asian Pacific Isl	0	0%
Hispanic/Latino/a	0	0%
Other	1	33%
Not Disclosed	1	33%

FINAL INTERVIEW		
Total	2	9%
Caucasian	0	0%
Asian Pacific Isl	0	0%
Hispanic/Latino/a	0	0%
Other	1	50%
Not Disclosed	1	50%

HIRED		
Total	1	5%
Caucasian	0	0%
Asian Pacific Isl	0	0%
Hispanic/Latino/a	0	0%
Other	0	0%
Not Disclosed	1	100%
·		

FPAC 2015 #14

TOTAL APPLICATIONS		
Total	46	100%
Caucasian	26	57%
African American	8	17%
Asian Pacific Isl	6	13%
Hispanic/Latino/a	1	2%
Not Disclosed	5	11%

DISQUALIFIED*		
Total	22	48%
Caucasian	9	0%
African American	8	36%
Asian Pacific Isl	3	0%
Hispanic/Latino/a	0	0%
Not Disclosed	2	9%

APPS TO COMMITTEE		
Total	24	52%
Caucasian	17	71%
African American	0	0%
Asian Pacific Isl	3	13%
Hispanic/Latino/a	1	4%
Not Disclosed	3	13%

1st INTV W/COMM		
Total	5	11%
Caucasian	5	100%
African American	0	0%
Asian Pacific Isl	0	0%
Hispanic/Latino/a	0	0%
Not Disclosed	0	0%

FINAL INTERVIEW		
Total	4	9%
Caucasian	4	100%
African American	0	0%
Asian Pacific Isl	0	0%
Hispanic/Latino/a	0	0%
Not Disclosed	0	0%

HIRED		
Total	1	2%
Caucasian	0	0%
African American	0	0%
Asian Pacific Isl	0	0%
Hispanic/Latino/a	0	0%
Not Disclosed	0	0%

FPAC 2015 #15

TOTAL APPLICATIONS		
12	100%	
2	17%	
1	8%	
6	50%	
1	17%	
2	17%	
	12 2 1 6 1	

DISQUALIFIED*		
Total	3	25%
Caucasian	0	0%
African American	0	0%
Asian Pacific Isl	3	100%
Hispanic/Latino/a	0	0%
Not Disclosed	0	0%

APPS TO COMMITTEE		
Total	9	75%
Caucasian	2	22%
African American	1	11%
Asian Pacific Isl	3	33%
Hispanic/Latino/a	1	11%
Not Disclosed	2	22%

1st INTV W/COMM		
Total	2	17%
Caucasian	0	0%
African American	1	50%
Asian Pacific Isl	1	50%
Hispanic/Latino/a	0	0%
Not Disclosed	0	0%

1 applicant declined interview

FINAL INTERVIEW		
Total	1	8%
Caucasian	0	0%
African American	0	0%
Asian Pacific Isl	1	100%
Hispanic/Latino/a	0	0%
Not Disclosed	0	0%

HIRED		
Total	1	8%
Caucasian	0	0%
African American	0	0%
Asian Pacific Isl	1	100%
Hispanic/Latino/a	0	0%
Not Disclosed	0	0%

11110 2010 1110		
TOTAL APPLICATIONS		
Total	6	100%
African American	1	17%
Asian Pacific Isl	3	50%
Hispanic/Latino/a	1	33%
Not Disclosed	1	17%

Finalist - inhouse

DISQUALIFIED*		
Total	4	67%
African American	0	0%
Asian Pacific Isl	3	75%
Hispanic/Latino/a	0	0%
Not Disclosed	0	0%

APPS TO COMMITTEE		
Total	3	50%
African American	1	33%
Asian Pacific Isl	0	0%
Hispanic/Latino/a	1	33%
Not Disclosed	1	33%

1st INTV W/COMM		
Total	2	33%
African American	1	50%
Asian Pacific Isl	0	0%
Hispanic/Latino/a	1	50%
Not Disclosed	0	0%

FINAL INTERVIEW		
Total	2	33%
African American	1	50%
Asian Pacific Isl	0	0%
Hispanic/Latino/a	1	50%
Not Disclosed	0	0%

HIRED		
Total	1	17%
African American	1	100%
Asian Pacific Isl	0	0%
Hispanic/Latino/a	0	0%
Not Disclosed	0	0%

FPAC 2015 #17

TOTAL APPLICATIONS		
Total	10	100%
Caucasian	1	10%
African American	1	10%
Asian Pacific Isl	2	20%
Hispanic/Latino/a	1	10%
Other	2	20%
Not Disclosed	3	30%

DISQUALIFIED*		
Total	4	40%
Caucasian	1	0%
African American	0	0%
Asian Pacific Isl	0	0%
Hispanic/Latino/a	1	0%
Other	1	25%
Not Disclosed	1	25%

APPS TO COMMITTEE		
6	60%	
0	0%	
1	17%	
2	33%	
0	0%	
1	17%	
2	33%	
	6 0 1	

1st INTV W/COMM		
4	40%	
0	0%	
1	25%	
1	25%	
0	0%	
1	25%	
1	25%	
	4 0 1 1 0 1	

FINAL INTERVIEW		
Total	2	20%
Caucasian	0	0%
African American	1	50%
Asian Pacific Isl	0	0%
Hispanic/Latino/a	0	0%
Other	0	0%
Not Disclosed	1	50%

HIRED		
Total	1	10%
Caucasian	0	0%
African American	0	0%
Asian Pacific Isl	0	0%
Hispanic/Latino/a	0	0%
Other	0	0%
Not Disclosed	1	100%

FPAC 2015 #19

TOTAL APPLICATIONS		
Total	4	100%
Caucasian	1	25%
Asian Pacific Isl	2	50%
Filipino	1	25%

Finalist - inhouse

DISQUALIFIED*		
Total	2	50%
Caucasian	0	0%
Asian Pacific Isl	1	50%
Filipino	1	50%

APPS TO COMMITTEE		
Total	2	50%
Caucasian	1	50%
Asian Pacific Isl	1	50%
Filipino	0	0%

1st INTV W/COMM		
Total	2	50%
Caucasian	1	50%
Asian Pacific Isl	1	50%
Filipino	0	0%

FINAL INTERVIEW		
Total	1	25%
Caucasian	1	100%
Asian Pacific Isl	0	0%
Filipino	0	0%

HIRED		
Total	1	25%
Caucasian	1	100%
Asian Pacific Isl	0	0%
Filipino	0	0%

TOTAL APPLICATIONS		
Total	41	100%
Caucasian	21	51%
African American	4	10%
Asian Pacific Isl	4	10%
Hispanic/Latino/a	4	10%
Other	1	2%
Not Disclosed	7	17%

Finalist - inhouse

Hires: 1 FT Ttrack; 1 PT Pool

DISQUALIFIED*		
Total	28	68%
Caucasian	14	50%
African American	4	14%
Asian Pacific Isl	3	11%
Hispanic/Latino/a	3	11%
Other	0	0%
Not Disclosed	4	14%

APPS TO COMMITTEE		
Total	13	32%
Caucasian	7	54%
African American	0	0%
Asian Pacific Isl	1	8%
Hispanic/Latino/a	1	8%
Other	1	8%
Not Disclosed	3	23%

1st INTV W/COMM		
Total	8	20%
Caucasian	6	75%
African American	0	0%
Asian Pacific Isl	0	0%
Hispanic/Latino/a	1	13%
Other	1	13%
Not Disclosed	0	0%

FINAL INTERVIEW		
Total	2	5%
Caucasian	2	100%
African American	0	0%
Asian Pacific Isl	0	0%
Hispanic/Latino/a	0	0%
Other	0	0%
Not Disclosed	0	0%

HIRED*		
Total	1	2%
Caucasian	1	100%
African American	0	0%
Asian Pacific Isl	0	0%
Hispanic/Latino/a	0	0%
Other	0	0%
Not Disclosed	0	0%

FPAC 2015 #25, #26, & #27

TOTAL APPLICATIONS		
Total	19	100%
Caucasian	9	47%
African American	1	5%
Asian Pacific Isl	6	32%
Other	1	5%
Not Disclosed	2	11%
Finalists - inhouse		-

DISQUALIFIED*		
Total	7	37%
Caucasian	3	43%
African American	0	0%
Asian Pacific Isl	3	43%
Other	1	14%
Not Disclosed	0	0%

APPS TO COMMITTEE		
Total	12	63%
Caucasian	6	50%
African American	1	8%
Asian Pacific Isl	3	25%
Other	0	0%
Not Disclosed	2	17%

1st INTV W/COMM		
Total	9	47%
Caucasian	6	67%
African American	1	11%
Asian Pacific Isl	1	11%
Other	0	0%
Not Disclosed	1	11%

FINAL INTERVIEW		
Total	6	32%
Caucasian	3	50%
African American	1	17%
Asian Pacific Isl	1	17%
Other	0	0%
Not Disclosed	1	17%

HIRED		
Total	2	11%
Caucasian	2	100%
African American	0	0%
Asian Pacific Isl	0	0%
Other	0	0%
Not Disclosed	1	50%

FPAC 2015 #28

TOTAL APPLICATIONS		
Total	37	100%
Caucasian	24	65%
African American	4	11%
Asian Pacific Isl	2	5%
Hispanic/Latino/a	3	8%
Other	1	3%
Not Disclosed	3	8%

DISQUALIFIED*		
Total	20	54%
Caucasian	11	0%
African American	3	15%
Asian Pacific Isl	1	0%
Hispanic/Latino/a	2	0%
Other	0	0%
Not Disclosed	3	15%

L BBG BG G	~ · · · · · · · · · · · · · · · · · · ·		
APPS TO CO	APPS TO COMMITTEE		
Total	17	46%	
Caucasian	13	76%	
African American	1	6%	
Asian Pacific Isl	1	6%	
Hispanic/Latino/a	1	6%	
Other	1	6%	
Not Disclosed	0	0%	

4	11/00101	,
1st INTV	W/COMM	<u>l</u>
Total	5	14%
Caucasian	4	80%
African American	0	0%
Asian Pacific Isl	0	0%
Hispanic/Latino/a	1	20%
Other	0	0%
Not Disclosed	0	0%

FINAL INTERVIEW		
Total	2	5%
Caucasian	2	100%
African American	0	0%
Asian Pacific Isl	0	0%
Hispanic/Latino/a	0	0%
Other	0	0%
Not Disclosed	0	0%

HIRED		
Total	1	3%
Caucasian	0	0%
African American	0	0%
Asian Pacific Isl	1	100%
Hispanic/Latino/a	0	0%
Other	0	
Not Disclosed	0	0%

FPAC 2015 #29 & #30

TOTAL APPLICATIONS		
Total	39	100%
Caucasian	16	41%
African American	1	3%
Asian Pacific Isl	9	23%
Hispanic/Latino/a	5	13%
Other	2	5%
Not Disclosed	6	15%

DISQUALIFIED*		
Total	18	46%
Caucasian	7	0%
African American	0	0%
Asian Pacific Isl	4	0%
Hispanic/Latino/a	2	0%
Other	0	0%
Not Disclosed	5	28%

APPS TO COMMITTEE		
Total	21	54%
Caucasian	9	43%
African American	1	5%
Asian Pacific Isl	5	24%
Hispanic/Latino/a	3	14%
Other	2	10%
Not Disclosed	1	5%

1st INTV W/COMM		
Total	5	13%
Caucasian	4	80%
African American	0	0%
Asian Pacific Isl	0	0%
Hispanic/Latino/a	1	20%
Other	0	0%
Not Disclosed	0	0%

FINAL INTERVIEW		
Total	3	8%
Caucasian	2	67%
African American	0	0%
Asian Pacific Isl	0	0%
Hispanic/Latino/a	1	33%
Other	0	0%
Not Disclosed	0	0%

HIRED		
Total	2	5%
Caucasian	2	100%
African American	0	0%
Asian Pacific Isl	0	0%
Hispanic/Latino/a	0	0%
Other	0	
Not Disclosed	0	0%

FPAC 2015 #31, #32, & #33

TOTAL APPLICATIONS		
Total	85	100%
Caucasian	58	68%
Asian Pacific Isl	10	12%
Hispanic/Latino/a	3	4%
Filipino	3	4%
Other	3	4%
Not Disclosed	8	9%

DISQUALIFIED*		
Total	31	36%
Caucasian	19	0%
Asian Pacific Isl	7	0%
Hispanic/Latino/a	1	0%
Filipino	1	3%
Other	1	3%
Not Disclosed	2	6%

APPS TO COMMITTEE		
Total	55	65%
Caucasian	40	73%
Asian Pacific Isl	3	5%
Hispanic/Latino/a	2	4%
Filipino	2	4%
Other	2	4%
Not Disclosed	6	11%

1st INTV W/COMM		
Total	13	15%
Caucasian	10	77%
Asian Pacific Isl	1	8%
Hispanic/Latino/a	1	8%
Filipino	0	0%
Other	0	0%
Not Disclosed	1	8%

FINAL INTERVIEW		
Total	6	7%
Caucasian	4	67%
Asian Pacific Isl	1	17%
Hispanic/Latino/a	1	17%
Filipino	0	0%
Other	0	0%
Not Disclosed	0	0%

HIRED		
Total	3	4%
Caucasian	2	67%
Asian Pacific Isl	1	33%
Hispanic/Latino/a	0	0%
Filipino	0	0%
Other	0	0%
Not Disclosed	0	0%

FPAC 2015 #35

TOTAL APPLICATIONS		
Total	19	100%
Caucasian	13	68%
Asian Pacific Isl	3	16%
Filipino	2	11%
Hispanic/Latino/a	1	5%

DISQUALIFIED*		
Total	6	32%
Caucasian	3	50%
Asian Pacific Isl	2	33%
Filipino	1	17%
Hispanic/Latino/a	0	0%

APPS TO COMMITTEE		
Total	13	68%
Caucasian	10	77%
Asian Pacific Isl	1	8%
Filipino	1	8%
Hispanic/Latino/a	1	8%

1st INTV W/COMM		
Total	4	21%
Caucasian	4	100%
Asian Pacific Isl	0	0%
Filipino	0	0%
Hispanic/Latino/a	0	0%

FINAL INTERVIEW		
Total	2	11%
Caucasian	2	100%
Asian Pacific Isl	0	0%
Filipino	0	0%
Hispanic/Latino/a	0	0%

HIRED		
Total	1	5%
Caucasian	1	100%
Asian Pacific Isl	0	0%
Filipino	0	0%
Hispanic/Latino/a	0	0%

TOTAL APPLICATIONS		
Total	8	100%
Caucasian	4	50%
African American	1	13%
Hispanic/Latino/a	1	13%
Not Disclosed	2	25%

DISQUALIFIED*		
Total	4	50%
Caucasian	3	75%
African American	0	0%
Hispanic/Latino/a	0	0%
Not Disclosed	1	25%

APPS TO COMMITTEE		
Total	4	50%
Caucasian	1	25%
African American	1	25%
Hispanic/Latino/a	1	25%
Not Disclosed	0	0%

1st INTV W/COMM		
Total	2	25%
Caucasian	0	0%
African American	1	50%
Hispanic/Latino/a	0	0%
Not Disclosed	1	50%

FINAL INTERVIEW		
Total	2	25%
Caucasian	0	0%
African American	1	50%
Hispanic/Latino/a	1	50%
Not Disclosed	0	0%

HIRED		
Total	1	13%
Caucasian	0	0%
African American	1	100%
Hispanic/Latino/a	0	0%
Not Disclosed	0	0%

FPAC 2015 #40

TOTAL APPLICATIONS		
Total	7	100%
Caucasian	3	43%
African American	1	14%
Hispanic/Latino/a	2	29%
Not Disclosed	1	14%

DISQUALIFIED*		
Total	2	29%
Caucasian	2	100%
African American	0	0%
Hispanic/Latino/a	0	0%
Not Disclosed	0	0%

_		
APPS TO COMMITTEE		
Total	5	71%
Caucasian	1	20%
African American	1	20%
Hispanic/Latino/a	2	40%
Not Disclosed	1	20%

1st INTV W/COMM		
Total	4	57%
Caucasian	1	25%
African American	1	25%
Hispanic/Latino/a	1	25%
Not Disclosed	1	25%

² applicants declined interview

FINAL INTERVIEW		
Total	2	29%
Caucasian	1	50%
African American	0	0%
Hispanic/Latino/a	0	0%
Not Disclosed	1	50%

HIRED		
Total	1	14%
Caucasian	1	100%
African American	0	0%
Hispanic/Latino/a	0	0%
Not Disclosed	0	0%

FPAC 2015 #42 & #43

TOTAL APPLICATIONS		
Total	46	100%
Caucasian	11	24%
African American	8	17%
Asian Pacific Isl	13	28%
Filipino	1	2%
Hispanic/Latino/a	7	15%
Other	1	2%
Not Disclosed	5	11%
*E' 11 (' C ETC T) 1 '(' 1		

^{*}Final Interview for FT Ttrack position only;

DISQUALIFIED*		
Total	15	33%
Caucasian	5	33%
African American	5	33%
Asian Pacific Isl	2	13%
Filipino	0	0%
Hispanic/Latino/a	1	7%
Other	0	0%
Not Disclosed	1	7%

Finalists - 1 inhouse; 1 no prior CCSF employ;

APPS TO COMMITTEE		
Total	31	67%
Caucasian	6	19%
African American	3	10%
Asian Pacific Isl	11	35%
Filipino	1	3%
Hispanic/Latino/a	6	19%
Other	0	0%
Not Disclosed	5	16%

7 PT Pool hired: 3 CA; 4 AP

1st INTV W/COMM		
12	26%	
3	25%	
2	17%	
5	42%	
1	8%	
1	8%	
0	0%	
0	0%	
	12	

FINAL INTERVIEW*		
Total	3	7%
Caucasian	0	0%
African American	0	0%
Asian Pacific Isl	1	33%
Filipino	1	33%
Hispanic/Latino/a	1	33%
Other	0	0%
Not Disclosed	0	0%

HIRED**		
Total	2	4%
Caucasian	0	0%
African American	0	0%
Asian Pacific Isl	1	50%
Filipino	0	0%
Hispanic/Latino/a	1	50%
Other	0	0%
Not Disclosed	0	0%

TOTAL APPLICATIONS		
Total	2	100%
Caucasian	2	100%

DISQUALIFIED*		
Total	0	0%
Caucasian	0	#DIV/0!

APPS TO COMMITTEE		
Total	2	100%
Caucasian	2	100%

1st INTV W/COMM			
Total 1 50%			
Caucasian	1	100%	

FINAL INTERVIEW			
Total 1 50%			
Caucasian	1	100%	

HIRED		
Total	1	50%
Caucasian	1	100%

FPAC 2015 #46

TOTAL APPLICATIONS		
Total	53	100%
Caucasian	21	40%
Asian Pacific Isl	17	32%
African American	5	9%
Hispanic/Latino/a	3	6%
Filipino	2	4%
Other	2	4%
Not Disclosed	3	6%

DISQUALIFIED*		
Total	24	45%
Caucasian	6	0%
Asian Pacific Isl	10	0%
African American	4	17%
Hispanic/Latino/a	0	0%
Filipino	1	4%
Other	1	4%
Not Disclosed	2	8%

APPS TO COMMITTEE		
Total	29	55%
Caucasian	15	52%
Asian Pacific Isl	7	24%
African American	1	3%
Hispanic/Latino/a	3	10%
Filipino	1	3%
Other	1	3%
Not Disclosed	1	3%

1st INTV W/COMM		
Total	10	19%
Caucasian	4	40%
Asian Pacific Isl	2	20%
African American	1	10%
Hispanic/Latino/a	1	10%
Filipino	1	10%
Other	1	10%
Not Disclosed	0	0%

FINAL INTERVIEW		
Total	2	4%
Caucasian	0	0%
Asian Pacific Isl	1	50%
African American	0	0%
Hispanic/Latino/a	0	0%
Filipino	1	50%
Other	0	0%
Not Disclosed	0	0%

HIRED		
Total	1	2%
Caucasian	0	0%
Asian Pacific Isl	1	100%
African American	0	0%
Hispanic/Latino/a	0	0%
Filipino	0	0%
Other	0	0%
Not Disclosed	0	0%

FPAC 2015 #47 & #48

FPAC 2015 #47 & #48			
TOTAL APPLICATIONS			
Total	11	100%	
Caucasian	2	18%	
Asian PI	6	55%	
Filipino	1	9%	
Not Disclosed	2	18%	
DISQUA	LIFIED*		
Total	8	73%	
Caucasian	2	0%	
Asian PI	3	38%	
Filipino	1	13%	
Not Disclosed	2	25%	
APPS TO CO	OMMITT	EE	
Total	3	27%	
Caucasian	0	0%	
Asian PI	3	100%	
Filipino	0	0%	
Not Disclosed	0	0%	
1st INTV W/COMM			
Total	3	27%	
Caucasian	0	0%	
Asian PI	3	100%	
Filipino	0	0%	
Not Disclosed	0	0%	
FINAL IN	TERVIEV	V	
Total	2	18%	
Caucasian	0	0%	
Asian PI	2	100%	
Filipino	1	50%	
Not Disclosed	0	0%	
HIF	RED		
Total	1	9%	
Caucasian	0	0%	
Asian PI	1	100%	
Filipino	0	0%	
Not Disclosed	0	0%	

FPAC 2015 #49 & #50

TOTAL APPLICATIONS			
TOTAL APP	TOTAL APPLICATIONS		
Total	92	100%	
Caucasian	58	63%	
African American	3	3%	
Asian Pacific Isl	2	2%	
Filipino	2	2%	
Hispanic/Latino/a	9	10%	
Other	7	8%	
Not Disclosed	11	12%	

DISQUALIFIED*		
Total	38	100%
Caucasian	27	71%
African American	0	0%
Asian Pacific Isl	0	0%
Filipino	0	0%
Hispanic/Latino/a	4	11%
Other	3	8%
Not Disclosed	4	11%

APPS TO COMMITTEE		
Total	54	100%
Caucasian	31	57%
African American	3	6%
Asian Pacific Isl	2	4%
Filipino	2	4%
Hispanic/Latino/a	5	9%
Other	4	7%
Not Disclosed	7	13%

1st INTV W/COMM		
Total	12	100%
Caucasian	9	75%
African American	0	0%
Asian Pacific Isl	0	0%
Filipino	2	17%
Hispanic/Latino/a	1	8%
Other	0	0%
Not Disclosed	0	0%

FINAL INTERVIEW		
Total	3	3%
Caucasian	3	100%
African American	0	0%
Asian Pacific Isl	0	0%
Filipino	0	0%
Hispanic/Latino/a	0	0%
Other	0	0%
Not Disclosed	0	0%

HIRED		
Total	2	2%
Caucasian	2	100%
African American	0	0%
Asian Pacific Isl	0	0%
Filipino	0	0%
Hispanic/Latino/a	0	0%
Other	0	0%
Not Disclosed	0	0%

FPAC 2015 #24

TOTAL APPLICATIONS		
Total	14	100%
Caucasian	1	7%
Filipino	12	86%
Not Disclosed	1	7%

DISQUALIFIED*		
Total	7	50%
Caucasian	0	0%
Filipino	6	86%
Not Disclosed	1	14%

APPS TO COMMITTEE		
Total	7	50%
Caucasian	1	14%
Filipino	6	86%
Not Disclosed	6	86%

1st INTV W/COMM		
Total	4	29%
Caucasian	0	0%
Filipino	4	100%
Not Disclosed	0	0%

FINAL INTERVIEW		
Total	1	7%
Caucasian	0	0%
Filipino	1	100%
Not Disclosed	0	0%

HIRED		
Total	1	7%
Caucasian	0	0%
Filipino	1	100%
Not Disclosed	0	0%

APPLICANT by EHNICITY by JOB POSTING - FT TENURE-TRACK FACULTY ADMINISTRATIVE POSITIONS (Disqualified = Not meeting application deadline; Not meeting MQ; Not Passing Equivalency)

Administrative Position #1

TOTAL APPLICATIONS		
Total	5	100%
Caucasian	2	40%
Asian Pacific Isl	2	40%
Not Disclosed	1	20%

DISQUALIFIED*		
Total	3	60%
Caucasian	1	0%
Asian Pacific Isl	1	0%
Not Disclosed	1	33%

APPS TO COMMITTEE		
Total	2	40%
Caucasian	1	50%
Asian Pacific Isl	1	50%
Not Disclosed	0	0%

1st INTV W/COMM		
Total	2	40%
Caucasian	1	50%
Asian Pacific Isl	1	50%
Not Disclosed	0	0%

FINAL INTERVIEW		
Total	2	40%
Caucasian	1	50%
Asian Pacific Isl	1	50%
Not Disclosed	0	0%

HIRED		
Total	1	20%
Caucasian	1	100%
Asian Pacific Isl	0	0%
Not Disclosed	0	0%

Administrative Position #2

TOTAL APPLICATIONS		
Total	53	100%
Caucasian	25	47%
African American	16	30%
Asian Pacific Isl	5	9%
Hispanic/Latino/a	4	8%
Other	0	0%
Not Disclosed	3	6%

*4 recommended for Final Intv., but 1 declined interview Finalist - no prior CCSF employ

DISQUALIFIED*		
Total	29	55%
Caucasian	14	48%
African American	8	28%
Asian Pacific Isl	4	14%
Hispanic/Latino/a	2	7%
Other	0	0%
Not Disclosed	1	3%

APPS TO COMMITTEE		
Total	24	45%
Caucasian	11	46%
African American	8	33%
Asian Pacific Isl	1	4%
Hispanic/Latino/a	2	8%
Other	0	0%
Not Disclosed	2	8%

1st INTV W/COMM		
Total	6	11%
Caucasian	3	50%
African American	2	33%
Asian Pacific Isl	0	0%
Hispanic/Latino/a	0	0%
Other	0	0%
Not Disclosed	1	17%

FINAL INTERVIEW*		
Total	3	6%
Caucasian	3	100%
African American	1	33%
Asian Pacific Isl	0	0%
Hispanic/Latino/a	0	0%
Other	0	0%
Not Disclosed	0	0%

HIRED		
Total	1	2%
Caucasian	1	100%
African American	0	0%
Asian Pacific Isl	0	0%
Hispanic/Latino/a	0	0%
Other	0	0%
Not Disclosed	0	0%

rammstrative r obtain #5		
TOTAL APPLICATIONS		
Total	1	100%
Caucasian	0	0%
African American	1	100%
Asian Pacific Isl	0	0%
Hispanic/Latino/a	0	0%
Other	0	0%
Not Disclosed	0	0%

DISQUALIFIED*		
Total	0	0%
Caucasian	0	0%
African American	0	0%
Asian Pacific Isl	0	0%
Hispanic/Latino/a	0	0%
Other	0	0%
Not Disclosed	0	0%

APPS TO COMMITTEE		
Total	1	100%
Caucasian	0	0%
African American	1	100%
Asian Pacific Isl	0	0%
Hispanic/Latino/a	0	0%
Other	0	0%
Not Disclosed	0	0%

1st INTV W/COMM		
Total	1	100%
Caucasian	0	0%
African American	1	100%
Asian Pacific Isl	0	0%
Hispanic/Latino/a	0	0%
Other	0	0%
Not Disclosed	0	0%

FINAL INTERVIEW		
Total	1	100%
Caucasian	0	0%
African American	1	100%
Asian Pacific Isl	0	0%
Hispanic/Latino/a	0	0%
Other	0	0%
Not Disclosed	0	0%

HIRED		
Total	1	100%
Caucasian	0	0%
African American	1	100%
Asian Pacific Isl	0	0%
Hispanic/Latino/a	0	0%
Other	0	0%
Not Disclosed	0	0%

TOTAL APPLICATIONS		
Total	4	100%
Caucasian	1	25%
Hispanic/Latino/a	2	50%
Other	1	25%

DISQUALIFIED*		
Total	0	0%
Caucasian	0	0%
Hispanic/Latino/a	0	0%
Other	0	#DIV/0!

APPS TO COMMITTEE		
Total	4	100%
Caucasian	1	25%
Hispanic/Latino/a	1	25%
Other	2	50%

1st INTV W/COMM		
Total	2	50%
Caucasian	0	0%
Hispanic/Latino/a	2	100%
Other	0	0%

FINAL INTERVIEW		
Total	2	50%
Caucasian	0	0%
Hispanic/Latino/a	1	50%
Other	0	0%

HIRED		
Total	1	25%
Caucasian	0	0%
Hispanic/Latino/a	1	100%
Other	0	0%

Administrative Position #5

TOTAL APPLICATIONS		
Total	23	100%
Caucasian	9	39%
African American	6	26%
Asian Pacific Isl	1	4%
Filipino	2	9%
Hispanic/Latino/a	4	17%
Other	0	0%
Not Disclosed	1	4%
		•

DISQUALIFIED*		
Total	13	57%
Caucasian	5	38%
African American	3	23%
Asian Pacific Isl	1	8%
Filipino	1	8%
Hispanic/Latino/a	3	23%
Other	0	0%
Not Disclosed	0	0%

APPS TO COMMITTEE		
Total	10	43%
Caucasian	4	40%
African American	3	30%
Asian Pacific Isl	0	0%
Filipino	1	10%
Hispanic/Latino/a	1	10%
Other	0	0%
Not Disclosed	1	10%

1st INTV W/COMM		
Total	5	22%
Caucasian	3	60%
African American	1	20%
Asian Pacific Isl	0	0%
Filipino	1	20%
Hispanic/Latino/a	0	0%
Other	0	0
Not Disclosed	0	0

FINAL INTERVIEW			
Total	4	17%	
Caucasian	3	75%	
African American	0	0%	
Asian Pacific Isl	0	0%	
Filipino	1	25%	
Hispanic/Latino/a	0	0%	
Other	0	0%	
Not Disclosed	0	0%	

HIRED		
Total	1	4%
Caucasian	1	100%
African American	0	0%
Asian Pacific Isl	0	0%
Filipino	0	0%
Hispanic/Latino/a	0	0%
Other	0	0%
Not Disclosed	0	0%

TOTAL APPLICATIONS		
Total	12	100%
Caucasian	7	58%
African American	4	33%
Asian Pacific Isl	0	0%
Filipino	0	0%
Hispanic/Latino/a	1	8%
Other	0	0%
Not Disclosed	0	0%

DISQUALIFIED*		
Total	3	25%
Caucasian	3	100%
African American	0	0%
Asian Pacific Isl	0	0%
Filipino	0	0%
Hispanic/Latino/a	0	0%
Other	0	0%
Not Disclosed	0	0%

APPS TO COMMITTEE		
Total	9	75%
Caucasian	4	44%
African American	4	44%
Asian Pacific Isl	0	0%
Filipino	0	0%
Hispanic/Latino/a	1	11%
Other	0	0%
Not Disclosed	0	0%

1st INTV W/COMM		
Total	6	50%
Caucasian	3	50%
African American	2	33%
Asian Pacific Isl	0	0%
Filipino	1	17%
Hispanic/Latino/a	0	0%
Other	0	0
Not Disclosed	0	0

FINAL INTERVIEW		
Total	2	17%
Caucasian	2	100%
African American	0	0%
Asian Pacific Isl	0	0%
Filipino	0	0%
Hispanic/Latino/a	0	0%
Other	0	0%
Not Disclosed	0	0%

HIRED		
Total	1	8%
Caucasian	1	100%
African American	0	0%
Asian Pacific Isl	0	0%
Filipino	0	0%
Hispanic/Latino/a	0	0%
Other	0	0%
Not Disclosed	0	0%

TOTAL APPLICATIONS		
Total	20	100%
Caucasian	7	35%
African American	3	15%
Asian Pacific Isl	3	15%
Hispanic/Latino/a	5	25%
Other	1	5%
Not Disclosed	1	5%

DISQUALIFIED		
Total	4	20%
Caucasian	1	0%
African American	2	50%
Asian Pacific Isl		0%
Hispanic/Latino/a	1	25%
Other		0%
Not Disclosed		0%

APPS TO COMMITTEE		
Total	16	80%
Caucasian	6	38%
African American	1	6%
Asian Pacific Isl	3	19%
Hispanic/Latino/a	4	25%
Other	1	6%
Not Disclosed	1	6%

1st INTV W/COMM		
Total	3	15%
Caucasian	2	67%
African American	1	33%
Asian Pacific Isl		0%
Hispanic/Latino/a		0%
Other		0%
Not Disclosed		0%

FINAL INTERVIEW		
Total	1	5%
Caucasian	1	100%
African American		0%
Asian Pacific Isl		0%
Hispanic/Latino/a		0%
Other		0%
Not Disclosed		0%

HIRED		
Total	1	5%
Caucasian	1	100%
African American	0	0%
Asian Pacific Isl	0	0%
Hispanic/Latino/a	0	0%
Other	0	0%
Not Disclosed	0	0%

Administrative Position #8

TOTAL APPLICATIONS		
Total	52	100%
Caucasian	15	29%
African American	16	31%
Asian Pacific Isl	5	10%
Filipino	3	6%
Hispanic/Latino/a	9	17%
Other	2	4%
Not Disclosed	2	4%

DISQUALIFIED		
Total	19	37%
Caucasian	4	21%
African American	7	37%
Asian Pacific Isl	3	16%
Filipino	2	11%
Hispanic/Latino/a	1	5%
Other	0	0%
Not Disclosed	1	5%

APPS TO COMMITTEE		
Total	33	63%
Caucasian	11	33%
African American	9	27%
Asian Pacific Isl	2	6%
Filipino	1	3%
Hispanic/Latino/a	8	24%
Other	1	3%
Not Disclosed	1	3%

1st INTV W/COMM		
Total	11	21%
Caucasian	2	18%
African American	3	27%
Asian Pacific Isl	0	0%
Filipino	1	9%
Hispanic/Latino/a	4	36%
Other	1	9%
Not Disclosed	0	0%

FINAL INTERVIEW		
Total	2	4%
Caucasian	0	0%
African American	0	0%
Asian Pacific Isl	0	0%
Filipino	1	50%
Hispanic/Latino/a	1	50%
Other	0	0%
Not Disclosed	0	0%

HIRED		
Total	1	2%
Caucasian	0	0%
African American	0	0%
Asian Pacific Isl	0	0%
Filipino	1	100%
Hispanic/Latino/a	0	0%
Other	0	0%
Not Disclosed	0	0%

TOTAL APPLICATIONS		
Total	12	100%
Caucasian	3	25%
African American	3	25%
Asian Pacific Isl	1	8%
Filipino	0	0%
Hispanic/Latino/a	2	17%
Other	2	17%
Not Disclosed	1	8%

DISQUALIFIED		
Total	2	17%
Caucasian	0	0%
African American	1	50%
Asian Pacific Isl	0	0%
Filipino	0	0%
Hispanic/Latino/a	1	50%
Other	1	50%
Not Disclosed	0	0%

APPS TO COMMITTEE		
Total	10	83%
Caucasian	3	30%
African American	2	20%
Asian Pacific Isl	1	10%
Filipino	0	0%
Hispanic/Latino/a	2	20%
Other	1	10%
Not Disclosed	1	10%

1st INTV W/COMM		
Total	3	25%
Caucasian	0	0%
African American	1	33%
Asian Pacific Isl	0	0%
Filipino	0	0%
Hispanic/Latino/a	1	33%
Other	1	33%
Not Disclosed	0	0%
	•	

FINAL INTERVIEW		
Total	3	25%
Caucasian	0	0%
African American	1	33%
Asian Pacific Isl	0	0%
Filipino	0	0%
Hispanic/Latino/a	1	33%
Other	1	33%
Not Disclosed	0	0%

HIRED		
Total	1	8%
Caucasian	0	0%
African American	0	0%
Asian Pacific Isl	0	0%
Filipino	0	0%
Hispanic/Latino/a	0	0%
Other	1	100%
Not Disclosed	0	0%

TOTAL APPLICATIONS		
Total	8	100%
Caucasian	1	13%
African American	2	25%
Asian Pacific Isl	2	25%
Filipino	0	0%
Hispanic/Latino/a	1	13%
Other	1	13%
Not Disclosed	1	13%

DISQUALIFIED		
Total	1	13%
Caucasian	0	0%
African American	0	0%
Asian Pacific Isl	1	100%
Filipino	0	0%
Hispanic/Latino/a	0	0%
Other	0	0%
Not Disclosed	0	0%

APPS TO COMMITTEE		
Total	7	88%
Caucasian	1	14%
African American	2	29%
Asian Pacific Isl	1	14%
Filipino	0	0%
Hispanic/Latino/a	1	14%
Other	1	14%
Not Disclosed	1	14%

1st INTV W/COMM		
Total	7	88%
Caucasian	1	14%
African American	2	29%
Asian Pacific Isl	1	14%
Filipino	0	0%
Hispanic/Latino/a	1	14%
Other	1	14%
Not Disclosed	1	14%

FINAL INTERVIEW		
Total	3	38%
Caucasian	0	0%
African American	1	33%
Asian Pacific Isl	0	0%
Filipino	0	0%
Hispanic/Latino/a	1	33%
Other	0	0%
Not Disclosed	1	33%

HIRED		
Total	1	13%
Caucasian	0	0%
African American	0	0%
Asian Pacific Isl	0	0%
Filipino	0	0%
Hispanic/Latino/a	1	100%
Other	0	0%
Not Disclosed	0	0%

Administrative Position #11

TOTAL APPLICATIONS		
Total	17	100%
Caucasian	6	35%
African American	2	12%
Asian Pacific Isl	4	24%
Filipino	0	0%
Hispanic/Latino/a	1	6%
Other	0	0%
Not Disclosed	4	24%

DISQUALIFIED		
Total	6	35%
Caucasian	3	50%
African American	0	0%
Asian Pacific Isl	1	17%
Filipino	0	0%
Hispanic/Latino/a	0	0%
Other	0	0%
Not Disclosed	2	33%

APPS TO COMMITTEE		
Total	11	65%
Caucasian	3	27%
African American	2	18%
Asian Pacific Isl	3	27%
Filipino	0	0%
Hispanic/Latino/a	1	9%
Other	0	0%
Not Disclosed	2	18%

1st INTV W/COMM		
Total	5	29%
Caucasian	0	0%
African American	1	20%
Asian Pacific Isl	3	60%
Filipino	0	0%
Hispanic/Latino/a	0	0%
Other	0	0%
Not Disclosed	1	20%

FINAL INTERVIEW		
Total	3	18%
Caucasian	0	0%
African American	1	33%
Asian Pacific Isl	1	33%
Filipino	0	0%
Hispanic/Latino/a	0	0%
Other	0	0%
Not Disclosed	1	33%

HIRED		
Total	1	6%
Caucasian	0	0%
African American	0	0%
Asian Pacific Isl	0	0%
Filipino	0	0%
Hispanic/Latino/a	0	0%
Other	0	0%
Not Disclosed	1	100%

TOTAL APPLICATIONS		
Total	19	100%
Caucasian	13	68%
Asian Pacific Isl	1	5%
Hispanic/Latino/a	1	5%
Other	1	5%
Not Disclosed	3	16%

DISQUALIFIED*		
Total	4	21%
Caucasian	3	75%
Asian Pacific Isl	0	0%
Hispanic/Latino/a	0	0%
Other	0	0%
Not Disclosed	1	25%

APPS TO COMMITTEE		
Total	15	79%
Caucasian	10	67%
Asian Pacific Isl	1	7%
Hispanic/Latino/a	1	7%
Other	1	7%
Not Disclosed	2	13%

1st INTV W/COMM		
Total	6	32%
Caucasian	4	67%
Asian Pacific Isl	0	0%
Hispanic/Latino/a	0	0%
Other	1	17%
Not Disclosed	0	0%

FINAL INTERVIEW		
Total	1	5%
Caucasian	1	100%
Asian Pacific Isl	0	0%
Hispanic/Latino/a	0	0%
Other	0	0%
Not Disclosed	0	0%

HIRED		
Total	1	5%
Caucasian	1	100%
Asian Pacific Isl	0	0%
Hispanic/Latino/a	0	0%
Other	0	0%
Not Disclosed	0	0%

Transmistrative I obtain #IE		
TOTAL APPLICATIONS		
Total	6	100%
Caucasian	5	83%
Asian Pacific Isl	0	0%
Hispanic/Latino/a	0	0%
Other	0	0%
Not Disclosed	1	17%

DISQUALIFIED*		
Total	3	50%
Caucasian	3	100%
Asian Pacific Isl	0	0%
Hispanic/Latino/a	0	0%
Other	0	0%
Not Disclosed	0	0%

APPS TO COMMITTEE		
Total	2	33%
Caucasian	2	100%
Asian Pacific Isl	0	0%
Hispanic/Latino/a	0	0%
Other	0	0%
Not Disclosed	0	0%

1st INTV W/COMM		
Total		0%
Caucasian		#DIV/0!
Asian Pacific Isl		#DIV/0!
Hispanic/Latino/a		#DIV/0!
Other		#DIV/0!
Not Disclosed		#DIV/0!

no paperwork submitted to HR

FINAL INTERVIEW		
Total		0%
Caucasian		#DIV/0!
Asian Pacific Isl		#DIV/0!
Hispanic/Latino/a		#DIV/0!
Other		#DIV/0!
Not Disclosed		#DIV/0!

no paperwork submitted to HR

HIRED		
Total	1	17%
Caucasian	0	0%
Asian Pacific Isl	0	0%
Hispanic/Latino/a	0	0%
Other	0	0%
Not Disclosed	1	100%

Administrative Position #14

TOTAL APPLICATIONS		
Total	29	100%
Caucasian	10	34%
African American	6	21%
Asian Pacific Isl	2	7%
Filipino	1	3%
Hispanic/Latino/a	5	17%
Other	4	14%
Not Disclosed	1	3%

DISQUALIFIED		
Total	7	24%
Caucasian	2	29%
African American	1	14%
Asian Pacific Isl	2	29%
Filipino	0	0%
Hispanic/Latino/a	0	0%
Other	1	14%
Not Disclosed	0	0%

APPS TO CO	APPS TO COMMITTEE		
Total	22	76%	
Caucasian	8	36%	
African American	5	23%	
Asian Pacific Isl	0	0%	
Filipino	1	5%	
Hispanic/Latino/a	4	18%	
Other	3	14%	
Not Disclosed	1	5%	

1st INTV W/COMM		
Total	6	21%
Caucasian	3	50%
African American	0	0%
Asian Pacific Isl	0	0%
Filipino	1	17%
Hispanic/Latino/a	1	17%
Other	1	17%
Not Disclosed	0	0%

FINAL INTERVIEW		
Total	3	10%
Caucasian	2	67%
African American	0	0%
Asian Pacific Isl	0	0%
Filipino	0	0%
Hispanic/Latino/a	1	33%
Other	0	0%
Not Disclosed	0	0%

HIRED		
Total	1	3%
Caucasian	1	100%
African American	0	0%
Asian Pacific Isl	0	0%
Filipino	0	0%
Hispanic/Latino/a	0	0%
Other	0	0%
Not Disclosed	0	0%

TOTAL APPLICATIONS		
Total	9	100%
Caucasian	4	44%
African American	0	0%
Asian Pacific Isl	3	33%
Filipino	0	0%
Hispanic/Latino/a	0	0%
Other	2	22%
Not Disclosed	0	0%

DISQUALIFIED		
Total	5	56%
Caucasian	2	40%
African American	0	0%
Asian Pacific Isl	2	40%
Filipino	0	0%
Hispanic/Latino/a	0	0%
Other	1	20%
Not Disclosed	0	0%

APPS TO COMMITTEE		
Total	3	33%
Caucasian	2	67%
African American	0	0%
Asian Pacific Isl	1	33%
Filipino	0	0%
Hispanic/Latino/a	0	0%
Other	0	0%
Not Disclosed	0	0%

1st INTV W/COMM		
Total	2	22%
Caucasian	1	50%
African American	0	0%
Asian Pacific Isl	1	50%
Filipino	0	0%
Hispanic/Latino/a	0	0%
Other	0	0%
Not Disclosed	0	0%

FINAL INTERVIEW		
Total	1	11%
Caucasian	1	100%
African American	0	0%
Asian Pacific Isl	0	0%
Filipino	0	0%
Hispanic/Latino/a	0	0%
Other	0	0%
Not Disclosed	0	0%

HIRED		
Total	1	11%
Caucasian	1	100%
African American	0	0%
Asian Pacific Isl	0	0%
Filipino	0	0%
Hispanic/Latino/a	0	0%
Other	0	0%
Not Disclosed	0	0%

TOTAL APPLICATIONS		
Total	11	100%
Caucasian	3	27%
African American	4	36%
Asian Pacific Isl	1	9%
Filipino	0	0%
Hispanic/Latino/a	1	9%
Other	1	9%
Not Disclosed	1	9%

DISQUALIFIED		
Total	3	27%
Caucasian	0	0%
African American	2	67%
Asian Pacific Isl	0	0%
Filipino	0	0%
Hispanic/Latino/a	0	0%
Other	1	33%
Not Disclosed	0	0%

APPS TO COMMITTEE									
Total	8	73%							
Caucasian	3	38%							
African American	2	25%							
Asian Pacific Isl	1	13%							
Filipino	0	0%							
Hispanic/Latino/a	1	13%							
Other	0	0%							
Not Disclosed	1	13%							

1st INTV W/COMM										
Total	4	36%								
Caucasian	2	50%								
African American	1	25%								
Asian Pacific Isl	1	25%								
Filipino	0	0%								
Hispanic/Latino/a	0	0%								
Other	0	0%								
Not Disclosed	0	0%								

FINAL INTERVIEW											
Total	3	27%									
Caucasian	1	33%									
African American	1	33%									
Asian Pacific Isl	0	0%									
Filipino	0	0%									
Hispanic/Latino/a	0	0%									
Other	0	0%									
Not Disclosed	1	33%									

HIRED									
Total	1	9%							
Caucasian	1	100%							
African American	0	0%							
Asian Pacific Isl	0	0%							
Filipino	0	0%							
Hispanic/Latino/a	0	0%							
Other	0	0%							
Not Disclosed	0	0%							

SEARCH COMMITTEE COMPOSITION REPORTS (FT Faculty & Administrative Job Postings)

(FALL 2015 - SPRING 2016)

FALL 2016 (as of 8/25/16)

SEARCH COMMITTEE MEMBERS BY ETHNICITY/GENDER

(Tenure-Track Full-Time Faculty Positions for FPAC 2015 cycle)

AA: African American; AP: Asian/Pacific Islander; CA: Caucasian; FI: Filipino; HI: Hispanic; NA: American Indian/Alaskan Native; OT: Other; ND: Not Disclosed M: Male; F: Female

Department/Position Title	Job#		A		Р		A		ŦΙ		H		Α		/ND	TOTAL
Department osition Title	300 #	M	F	M	F	M	F	M	F	M	F	M	F	M	F	TOTAL
FPAC approved 3/6/15	150113							1			2			1		4
position approved 2013/14	150199				1	2	1									4
FPAC 2014 position #28 & FPAC 2015 positions #44 & #45	140126				3			2			1					6
FPAC position #1	150205					2	1	1								4
FPAC position #3	150206					2	1							1		4
FPAC position #5	160010						1	1	1	1	1					5
FPAC position #6	105022				1		2			1						4
FPAC position #8	150125		1			2	2									5
FPAC position #9	150126		1				3									4
FPAC position #10	150103			1			3									4
FPAC position #12	150229					1	3	1								5
FPAC position #14	150225	1				2	1									4
FPAC position #15	150191				2		1			1						4
FPAC position #16	150192		1							1	1				1	4
FPAC position #17	150217		1	1			1				1					4
FPAC position #19	150182				1	1	1				1				_	4
FPAC position #22	150102					2	1	1							1	5
FPAC position #24	150151			2	1									1		4

SEARCH COMMITTEE MEMBERS BY ETHNICITY/GENDER

(Tenure-Track Full-Time Faculty Positions for FPAC 2015 cycle)

AA: African American; AP: Asian/Pacific Islander; CA: Caucasian; FI: Filipino; HI: Hispanic; NA: American Indian/Alaskan Native; OT: Other; ND: Not Disclosed M: Male; F: Female

Department/Position Title	Job#	A		Α	·P	C	A	F			ΗI	N	ΙA	OT	/ND	TOTAL
Department I osition Title	300 π	M	F	M	F	M	F	M	F	M	F	M	F	M	F	TOTAL
FPAC position #25, #26, & #27	150133					2	1			1						4
FPAC position #28	150195	1				1	2									4
FPAC position #29 & #30	150204		1			1	1							1		4
FPAC position #31, #32, & #33	150230			1	1	1	2									5
FPAC position #35	150148					1	2						1			4
FPAC position #39	150169		1			2	2									5
FPAC position #40	150172		1	1		1	2									5
FPAC position #42 & #43	150168															0
FPAC position #46	150203	1	1			4	3							1		10
FPAC position #47 & #48	150119		1			1	2									4
FPAC position #49 & #50	150186					2	2		1							5
SUB TOTAL		3	9	6	6	28	40	4	2	5	4	0	1	4	2	114
TOTAL		12		12 12		68		6		9		1		6		114
% of the Total Members Served		10.	5%	10.	5%	59.	6%	5.3	3%	7.9	9%	0.9	9%	5.3	3%	100%

Note: Percentages may not be exact due to rounding.

SEARCH COMMITTEE MEMBERS BY ETHNICITY/GENDER

(ADMINISTRATIVE Positions F15, SP16, F16 as of 8/25/16)

AA: African American; AP: Asian/Pacific Islander; CA: Caucasian; FI: Filipino; HI: Hispanic; NA: American Indian/Alaskan Native; OT: Other; ND: Not Disclosed M: Male; F: Female; T: Tenure-Track; L: Long-Term Substitute; C: Categorically-Funded

Department/Position Title	Job#	A			·P		A	F		I.			A	OT/		TOTAL
Beparement's obtain True	300 11	M	F	M	F	M	F	M	F	M	F	M	F	M	F	TOTAL
Administrative Job #1	140146					3										3
Administrative Job #2	150074	1	1		1	1	3									7
Administrative Job #3	150101						2		1	1						4
Administrative Job #4	150140	1	1						2	1	1					6
Administrative Job #5	150095			1	1	1	4									7
Administrative Job #6	150115	1			2		2			1						6
Administrative Job #7	150236					2	1									3
Administrative Job #8	150093	1	1			1				1	1					5
Administrative Job #9	150166				2					1	2				1	6
Administrative Job #10	160001				2			1			2					5
Administrative Job #11	150159			1	1	1	2			1						6
Administrative Job #12	150196		1			2	1			1	2					7
Administrative Job #13	160060					1	1		1							3
Administrative Job #14	160013					1	3		1	1						6
Administrative Job #15	160011			1	1	1	2				1					6
Administrative Job #16	160012	1					3			1						5
SUB TOTAL		4	3	3	9	10	19	1	4	8	9	0	0	0	1	71
TOTAL		7		12		29		5		17		0		1		
% of the Total Members Served		9.9	0%	16.	9%	40.	8%	7.0)%	23.	9%	0.0)%	1.4	1%	100%

EMPLOYEE DATA REPORT

(FALL 2015)

The *Employee Data Report: F15* contains statistics on the number of employees sorted by employee type, gender, and ethnicity and is provided to the State Chancellor's Office by the District's IT and Research & Planning Departments.

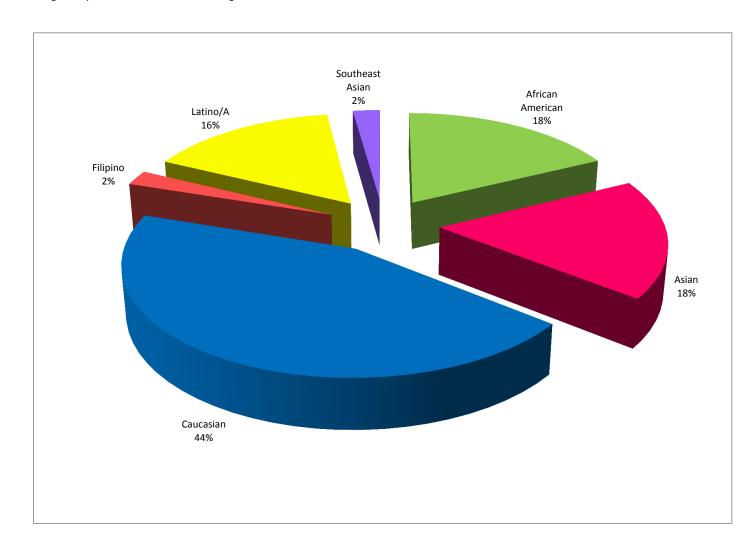
(Pages 94 - 106)

ADMINISTRATORS

(Fall 2015 Staff Data)

ETHNIC / GENDER / AFFIRMATIVE ACTION DATA

	AFR	ICAN									NA	TIVE	ОТІ	HER/	PAC	CIFIC	SOUT	HEAST	TOTAL	FILLED
	AMEI	RICAN	AS	IAN	CAUC	ASIAN	FILI	PINO	LAT	INO/A	AMEI	RICAN	UNK	NOWN	ISLA	NDER	AS	IAN	POSI	TIONS
	#	PCT.	#	PCT.	#	PCT.	#	PCT.	#	PCT.	#	PCT.	#	PCT.	#	PCT.	#	PCT.	#	PCT.
FEMALE	5	11%	4	9%	8	18%	1	2%	3	7%	0	0%	0	0%	0	0%	1	2%	22	49%
MALE	3	7%	4	9%	12	27%	0	0%	4	9%	0	0%	0	0%	0	0%	0	0%	23	51%
TOTAL	8	18%	8	18%	20	44%	1	2%	7	16%	0	0%	0	0%	0	0%	1	2%	45	100%
DISABLED	0	0%	0	0%	3	7%	0	0%	1	2%	0	0%	0	0%	0	0%	0	0%	4	9%
VETERAN	1	0%	0	0%	0	0%	0	0%	0	0%	0	0%	0	0%	0	0%	0	0%	1	2%
GAY/LESBIA	0	0%	0	0%	4	9%	0	0%	2	4%	0	0%	0	0%	0	0%	0	0%	6	13%

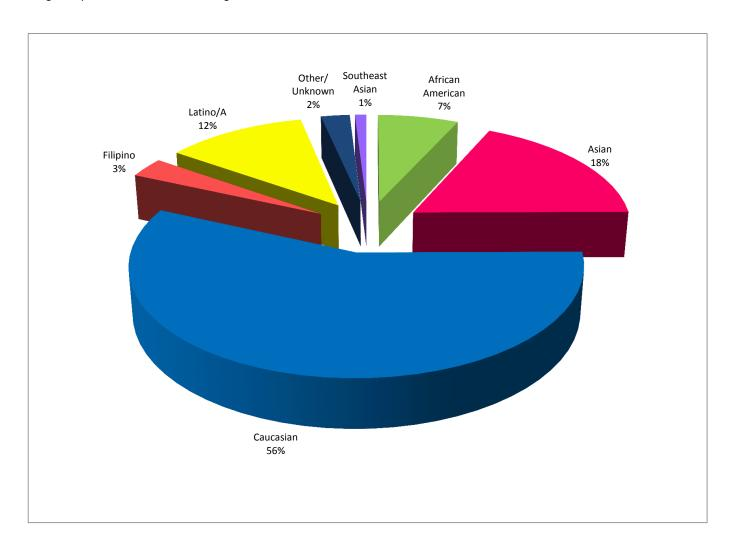


FULL-TIME FACULTY

(Fall 2015 Staff Data)

ETHNIC / GENDER / AFFIRMATIVE ACTION DATA

	AFR	ICAN									NAT	ΓIVE	ОТІ	HER/	PAC	CIFIC	SOUT	HEAST	TOTAL	FILLED
	AMEI	RICAN	ASI	IAN	CAUC	ASIAN	FILI	PINO	LATI	NO/A	AMEI	RICAN	UNK	NOWN	ISLA	NDER	AS	IAN	POSI	TIONS
	#	PCT.	#	PCT.	#	PCT.	#	PCT.	#	PCT.	#	PCT.	#	PCT.	#	PCT.	#	PCT.	#	PCT.
FEMALE	24	4%	65	11%	214	35%	11	2%	40	6%	1	0%	9	1%	0	0%	5	1%	369	60%
MALE	18	3%	46	7%	135	22%	8	1%	33	5%	1	0%	6	1%	1	0%	1	0%	249	40%
TOTAL	42	7%	111	18%	349	56%	19	3%	73	12%	2	0%	15	2%	1	0%	6	1%	618	100%
DISABLED	3	0%	3	0%	21	3%	0	0%	2	0%	0	0%	3	0%	0	0%	0	0%	32	5%
VETERAN	2	0%	2	0%	5	1%	0	0%	3	0%	0	0%	0	0%	0	0%	0	0%	12	2%
GAY/LESBIA	1	0%	5	1%	58	9%	1	0%	3	0%	0	0%	0	0%	0	0%	0	0%	68	11%



						FULL-	TIME	FACUI	LTY										
					Fall Se	mester	2015 -												
									Ethnic/	Gende	r				1		1		
Department / Program	Afr	ican									Na	tive	Otł	ner/			Sout	heast	Total
	Ame	rican		ian	1	asian	Filij			no/a		rican		nown	Pacific		As	ian	
	Female	Male	Female	Male	Female	Male	Female	Male	Female		Female	Male	Female	Male	Female	Male	Female	Male	
Admin of Justice/Fire Science				<u> </u>		<u> </u>		<u> </u>		1				<u> </u>		<u> </u>			1
African Am Scholastic Pgm	2	1		<u> </u>		<u> </u>		<u> </u>		<u> </u>				<u> </u>		ļ 			3
African-American Studies		1		<u> </u>		<u> </u>		<u> </u> 		<u> </u>				<u> </u>		<u> </u> 			1
Aircraft Maintenance			-	1	1	1				1				ļ		ļ			1
Architecture			1	1	9	1		1	1	1									5
Art Articulation	-		1	1	1	2			1	2				<u> </u>					16 1
Asian Amer Pacific Student Success			1	1	1		1	 		<u> </u>				<u> </u>		 	1		4
Asian American Studies		i 	2	1		i	1	i !		i !				i !		i !	1		2
Astronomy				1	1	1				ļ				ļ					3
Automotive		<u>:</u> [1	1	2		! !		! !				1		! !			4
Behavioral Sciences		 	3	1	3	2				1				1					10
Biological Sciences			2	1	5	8			1	1							1		19
Broadcast Electronic Media Arts		1			2	1													4
Business-NC	2	1		<u> </u>	1	1		!		1				!		!			6
Calworks	1								1										2
Chemistry		1	1	4	4	4		<u> </u>								<u> </u>	1		15
Child Development & Family Studies	2		3		2				2				1						10
Cinema		<u> </u>			2														2
Computer Networking and Information				1	2	3			2										8
Computer Science					1	5							1						7
Continuing Student Counseling	2		1	2	4	2	1		2	2	1		3						20
Contract Education		<u> </u>	1	<u> </u>		<u> </u>													1
Culinary Arts & Hospitality	1	1	1	1	3	7		<u> </u>		<u> </u>				<u> </u>		<u> </u>			13
Dental Assisting		<u> </u>	1	<u> </u>				<u> </u>		<u> </u>				<u> </u>		<u> </u>			1
Diagnostic Medical Imaging		<u> </u>			1 -	1				<u> </u>				<u> </u>					2
Disabled Students Program			2	1	7	2			1	-				-					11
Earth Sciences		<u> </u>		<u>i</u>	1	2		<u> </u>		<u> </u>				<u> </u>		<u> </u>			3
Eco Dev	-		-	1	2	1													6
Engineering & Technology English	2	1	1	1	26	3 15	1	<u> </u>	2	2			1	<u> </u>					51
Environmental Hort. & Floristry		1	-	1	20	13	1	! !				1	1	<u> </u> 		<u> </u> 			5
EOPS			1	2		1			2	1		1							6
ESL	1	1	11	3	55	18	1	3	2	1			1	1		<u> </u> 	1		99
Fashion	1				2	10	-						-						2
Financial Aid Office			2					1		1									4
Foreign Languages			4	1	2	3			3	1				ŀ					14
Graphic Communications				1	3	3													7
Health Care Tech					5														5
Health Education	1		3		4	1			1	2			1						13
Institute for International Student					1			! !		! !				! !		! !			1
Interdisciplinary Studies (IDST)		ļ		ļ	1	ļ													1
Journalism										1									1
Labor & Community Studies		ļ		ļ		1		ļ		ļ				ļ		ļ			1
Latin American and Latino/a Studies		<u> </u>		<u> </u>		<u> </u>				2									2
Latino Services Network		ļ			1				2	1									4
Learning Assistance Programs	1	<u> </u>		<u> </u>	1	1		<u> </u>		<u> </u>				<u> </u>		<u> </u>			2
LGBT Studies			.	_	1			<u> </u>		_				ļ		<u> </u>			1
Library & Learning Resources Center	2	1	4	2	7	4		<u> </u> 	1	2				1		<u> </u> 			23
Mathematics		1	5	5	8	11		-	1	2				1		-			34
Matriculation Office Music	-	<u> </u>	1	1	2	3	-	<u> </u> 	1	<u> </u> 				<u> </u> 		<u> </u> 			8
	2	3	6	2		2	-	3	5	2				<u> </u>					25
New Student Counseling NSF-Biolink-MPICT		3	0			1		3	3					<u> </u>		<u> </u>			1
Nursing - Licensed Vocational	2	<u>i </u>		<u>i </u>	5	1	5	i !		<u>; </u>				<u>; </u>		i !			13
Nursing-RN		<u> </u>	1	<u> </u>	5	1	,	ļ	4	<u> </u>				<u> </u>		ļ			11
Older Adults	+	<u> </u>	1	<u>!</u>	1	1		! !	_	! !				! !		! !			1
Outreach & Recruitment Services	1	 		 	1	 		 											1
Photography	1		<u> </u>	1	1	2													4
Physical Education & Dance	1	1	4	4	3	6			1	2				1		1		1	25
Physics			1	1	1	4				 				-		 			7
Radiation Oncology Technology				1				<u> </u>		<u> </u>				<u> </u>		<u> </u>			1
	+	<u> </u>		<u> </u>					.							<u> </u>			<u> </u>

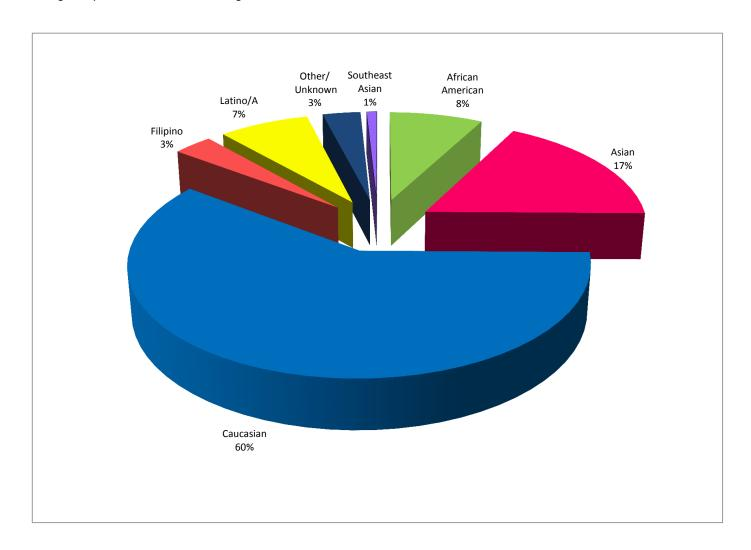
]	FULL-	TIME	FACU	LTY										
					Fall Se	mester	2015 -	Emplo	yee Da	ta *									
									Ethnic/	Gende/	r								
Department / Program	Afri	ican									Nat	tive	Oth	ner/			Sout	heast	Total
Department / 1 Togram	Ame	rican	As	ian	Cauc	asian	Fili	oino	Lati	no/a	Ame	rican	Unkı	nown	Pacific	Island	As	ian	1 Otai
	Female	Male	Female	Male	Female	Male	Female	Male	Female	Male	Female	Male	Female	Male	Female	Male	Female	Male	
Small Business	2	2	1	3	6	3	1			2			1				1	<u> </u>	22
Social Sciences		1		1	6	4				2				2					16
Speech Communication			1		2	1												<u> </u>	4
Student Health					4													<u> </u>	4
Theater Arts						2												<u> </u>	2
TLC(Technology Learning Center)					1	1													2
Transitional Studies		1			4				3										8
TRC/SLIAG(ABE)					1														1
Tulay						i I	1			ļ						ļ			1
SUB-TOTAL	24	18	65	46	214	135	11	8	40	33	1	1	9	6	0	1	5	1	
TOTAL	4	2	11	11	34	49	1	9	7	'3	2	2	1	5		1	(6	618
PERCENTAGE	79	%	18	%	56	5%	3	%	12	2%	0'	%	2'	%	0	%	1	%	

PART-TIME FACULTY

(Fall 2015 Staff Data)

ETHNIC / GENDER / AFFIRMATIVE ACTION DATA

	AFR	ICAN									NA	TIVE	OTI	IER/	PAC	CIFIC	SOUT	HEAST	TOTAL	FILLED
	AMEI	RICAN	AS	IAN	CAUC	ASIAN	FILI	PINO	LATI	NO/A	AMEI	RICAN	UNKI	NOWN	ISLA	NDER	AS	IAN	POSI	TIONS
	#	PCT.	#	PCT.	#	PCT.	#	PCT.	#	PCT.	#	PCT.	#	PCT.	#	PCT.	#	PCT.	#	PCT.
FEMALE	36	4%	85	10%	271	33%	19	2%	29	3%	0	0%	12	1%	1	0%	4	0%	457	55%
MALE	28	3%	59	7%	224	27%	8	1%	33	4%	1	0%	14	2%	3	0%	3	0%	373	45%
TOTAL	64	8%	144	17%	495	60%	27	3%	62	7%	1	0%	26	3%	4	0%	7	1%	830	100%
DISABLED	1	0%	5	1%	16	2%	0	0%	2	0%	0	0%	2	0%	0	0%	0	0%	26	3%
VETERAN	1	0%	1	0%	13	2%	0	0%	3	0%	0	0%	1	0%	1	0%	0	0%	20	2%
GAY/LESBIA	2	0%	3	0%	34	4%	1	0%	4	0%	0	0%	0	0%	0	0%	0	0%	44	5%



							-TIME												
	1				Fall S	emeste	r 2015 -												
Donartmant / Drawn	A.C.		T 4-		C		17:11:		Ethnic/			4:	041	/	D:¢: -	. T-1 J	C4	1 4	Total
Department / Program	Female	rican	Female	ian	Female	casian	Fill	pino		no/a	Female	tive	Oth Female			Island	+	heast	Total
Admin of Justice/Fire Science	remaie	Male	remaie	Male 1	Female	Male	remaie	Male	Female	Male	remaie	Male	remaie	Male	Female	Male	Female	Male	2
Admin of Justice/Fire Science Administration Justice		2		1	2	3													8
African-American Studies	1	1		1		3		<u> </u> 		<u> </u> 		<u> </u> 				<u> </u> 		<u> </u> 	2
Aircraft Maintenance	1	2		2				 		<u> </u>						 			4
Apprenticeship Program						7						<u> </u>		1				<u> </u>	8
Architecture		1		3	1	2		i !	1	3		<u>i </u>		1		i !		<u>i </u>	11
Art		1	1	1	7	2			1	3		<u> </u>	1	1				<u> </u>	14
Asian American Studies		<u> </u>	1	1			1	1	1	<u> </u>		<u> </u>	1	1		<u> </u> 		<u> </u>	4
Asian Studies Asian Studies		<u> </u>	1	1		<u> </u>	1	1				<u> </u>				-		<u> </u>	1
Astronomy		<u> </u>	1		2	1						<u> </u>						<u> </u>	3
Automotive		1		3		10				4				1		1			20
Behavioral Sciences	1	1	1	1	5	2		1		7		<u> </u>		1		1		<u> </u>	12
Biological Sciences	1	1	2	3	5	3		1	1	1		İ		1				İ	16
Broadcast Electronic Media Arts	-	 	+-	, ,	2	4		<u> </u>	1	1		İ	1	1		<u> </u>		İ	7
Business-Credit	-	 	1	 	-	1		 		1		<u> </u>	1			 		<u> </u>	2
Business-NC	4	4	3	2	6	6	2	 	2	1		<u> </u>				 		<u> </u>	29
Chemistry	+ -	+	1		2	3		 		 						 			6
Child Development & Family Studies	6	<u> </u>	6	2	7	2	1	<u> </u>	2	1		<u>i </u>		1		<u> </u>	1	<u>i </u>	29
Cinema	1 0	<u> </u>	- 0	-	4	5	1	1	1	1		<u> </u>		1		<u> </u>	1	<u> </u>	11
Civic Center Campus	-	<u> </u>		<u> </u>	-	J		1	1	<u> </u>		<u> </u> 				<u> </u>		1	11
Computer Networking and Information	2	2	1	1	1	2		 		 		<u> </u>		1		 		1	10
Computer Science			1	1	4	10		 		 		<u> </u>		1		 		<u> </u>	14
Continuing Education		<u> </u>		1	2	3			1	1		<u> </u>						<u> </u>	8
Continuing Education Continuing Student Counseling		<u> </u>		1		3	1	<u> </u>	1	1		<u> </u>				<u> </u>		<u> </u>	1
Contract Education		 			3	1	1	<u> </u>	1	-		 				-		 	5
Culinary Arts & Hospitality	1	<u> </u>		<u> </u>	4	1	1	<u> </u> 	1	1		<u> </u>				<u> </u> 		<u> </u>	7
	1	<u> </u>	1	<u> </u>	3	i !	1	<u> </u>		1		<u> </u>				<u> </u>		<u> </u>	4
Dental Assisting Dept. Office-Health Care Tech		<u> </u>	1	<u> </u>	1	1				1		<u> </u>						<u> </u>	3
*		1		<u> </u>	1	1		<u> </u> 		1		<u> </u>				<u> </u> 		<u> </u>	3
Diagnostic Medical Imaging Disabled Students Program		1	2	-	9	2		 		 		<u> </u>				 		<u> </u>	13
Earth Sciences		1			2	3						 						 	6
Eco Dev			-			3						<u> </u>		1				<u> </u>	1
Engineering & Technology	1	1	2	7	6	9		 		 		ļ		1		 		ļ	26
English	1	1		1	13	8	1		1	2		1	2		1			<u> </u>	32
Environmental Hort. & Floristry	1	1	1	1	1	2	1	<u>i</u> !	1			1			1	<u>i</u> !		į Į	4
EOPS		<u> </u>	1		-							<u> </u>						<u> </u>	1
ESL	1	<u> </u>	12	8	35	18	1	<u> </u>		1		 	5	1		<u> </u> 	1	1	84
Evening/Instructional Support	1	 	12	-	33	1	-			1		ļ	3	1			1	† *	1
Fashion	4	1	2		8	2						<u> </u>						<u> </u>	17
Fire Science Technology	<u> </u>	1	1	1	0	7		1				ļ —				1		ļ —	11
Foreign Languages		 	10		11	4	1	1	1	1		<u> </u>				1	1	<u> </u>	29
Graphic Communications	1	1	10		3	7	1	 					1			 	<u> </u>		14
Health Care Tech	*	 	4	1	6	9	1	1		2		<u>i </u>	<u> </u>			<u> </u>		<u>i </u>	24
Health Education	4	 	5	1	13	3		1	3	<u> </u>						 	1		31
Institute for International Student	 '	<u> </u>		-	3	2			1					2					8
Institutional Sup - Dwntw		<u> </u>		 		1		 	Ė	 		 				 		 	1
Instructional Computer Lab				2	1					<u> </u>				1					4
Interdisciplinary Studies (IDST)			1	1	5	2				1						1			11
Journalism		<u> </u>	† -		1	2													3
Labor & Community Studies	1				3	2			1			!						!	7
Language Center	1 -		1	1	2							!						!	4
Latin American and Latino/a Studies		<u> </u>	† -	1		 		<u> </u>	2	2		 				 		 	4
Learning Assistance Programs		<u> </u>	1		4	<u> </u>			T	-						 			5
LGBT Studies		<u> </u>	† -		1	1	1	 		1		<u> </u>				 		<u> </u>	4
Library	1		<u> </u>		1	<u> </u>			1										3
Library & Learning Resources Center	1	ļ	2		4	2			1			!	1					!	11
Library Information Technology	1	<u> </u>	1	1	1			 	-	 		 				 		 	3
Mathematics		<u> </u>	2	3	3	17		<u>. </u>	1	<u>. </u>		<u> </u>				<u>. </u>		1	27
Mission Campus	1		+ -		1	1,		 	1			ļ				 			1
Music	1	2		1	<u> </u>	6				2		<u> </u>		1				<u> </u>	13
NSF-Biolink-MPICT	1		1	<u> </u>		,						ļ		-				ļ	1
Nursing - Licensed Vocational		 	4		2			 		 						 			6
Nursing-RN	1	1	2		13	2	5	<u> </u>	1	<u>. </u>		<u> </u> 				<u> </u>		<u> </u> 	24
11010HIE-1011		1 1			1.3		, ,	1	1	1	<u> </u>	1	L		<u> </u>	1	<u> </u>	1	∠+

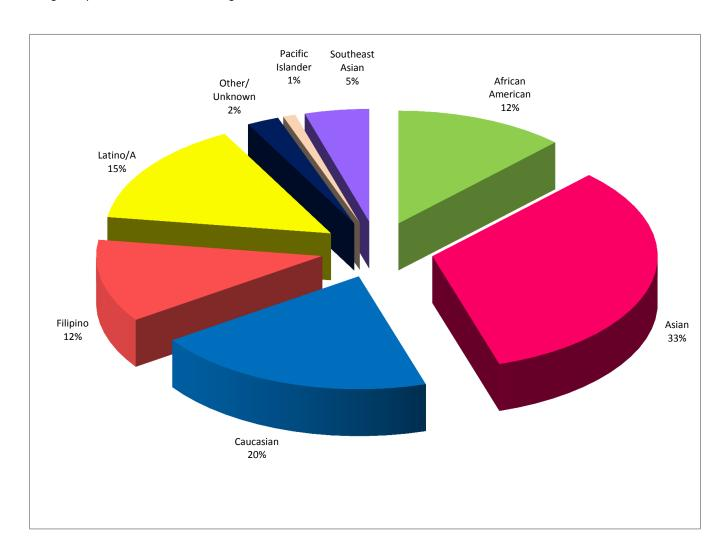
						PART-	TIME	FACU	LTY										
					Fall Se	mester	2015 -	Emplo	yee Da	ıta *									
									Ethnic/	Gende/	r								
Department / Program	Afr	ican	As	ian	Cauc	asian	Filij	oino	Lati	no/a	Nat	tive	Otl	her/	Pacific	Island	Sout	heast	Total
	Female	Male	Female	Male	Female	Male	Female	Male	Female	Male	Female	Male	Female	Male	Female	Male	Female	Male	
Older Adults	1			2	9	1			1				1						15
Philippines Studies				ļ			1	1		ļ									2
Photography		1	1		6	3													11
Physical Education & Dance		1	4	1	9	12			1	1				! !					29
Physics			1	2	3	2			1	İ				1					10
Radiation Oncology Technology				1						i !									1
Small Business	1			2	3	5		1		1									13
Social Sciences	1		1		6	12				3									23
Speech Communication					6	2				1									9
Student Health		1	2		4	1			2										10
Theater Arts			1		3	1													5
Title 5/EEO/ADA Compliance Office				i !		1				i !									1
TMI(Technology Mediated Instruction					1														1
Transitional Studies	2	2		1	6	2	1		1	2				1					18
Women's Studies Program			2	<u> </u>	1					<u> </u>				<u> </u>					3
SUB-TOTAL	36	28	85	59	271	224	19	8	29	33	0	1	12	14	1	3	4	3	
TOTAL	6	4	1	44	49	95	2	:7	6	52		1	2	26	4	4		7	830
PERCENTAGE	8'	%	17	7%	60)%	3	%	7	%	0	%	3	%	0	%	11	%	

FULL-TIME CLASSIFIED

(Fall 2015 Staff Data)

ETHNIC / GENDER / AFFIRMATIVE ACTION DATA

	AFR	ICAN									NA	TIVE	ОТІ	HER/	PAC	CIFIC	SOUT	HEAST	TOTAL	FILLED
	AMEI	RICAN	AS	IAN	CAUC	ASIAN	FILI	PINO	LATI	NO/A	AMEI	RICAN	UNKI	NOWN	ISLA	NDER	AS	IAN	POSI	TIONS
	#	PCT.	#	PCT.	#	PCT.	#	PCT.	#	PCT.	#	PCT.	#	PCT.	#	PCT.	#	PCT.	#	PCT.
FEMALE	42	7%	124	22%	52	9%	35	6%	43	8%	0	0%	9	2%	2	0%	14	2%	321	57%
MALE	27	5%	62	11%	62	11%	32	6%	41	7%	0	0%	4	1%	3	1%	12	2%	243	43%
TOTAL	69	12%	186	33%	114	20%	67	12%	84	15%	0	0%	13	2%	5	1%	26	5%	564	100%
DISABLED	4	1%	3	1%	9	2%	2	0%	5	1%	0	0%	0	0%	0	0%	0	0%	23	4%
VETERAN	2	0%	1	0%	4	1%	2	0%	0	0%	0	0%	0	0%	0	0%	1	0%	10	2%
GAY/LESBIA	0	0%	0	0%	3	1%	1	0%	0	0%	0	0%	0	0%	0	0%	0	0%	4	1%



							TIME (
					Fall Se	emeste	r 2015 -		oyee Da Ethnic/		-								
	A C	ican							Ethnic/	Gende		tive	041	/			Sout	l 4	•
Department / Program		ican rican	As	ian	Canc	asian	Filis	pino	Lati	no/a		rican		ner/ nown	Pacific	Island	As		Total
	Female		Female		Female		Female	Male	Female	Male	Female	Male	Female		Female		Female		
A & R Dean's Office - Credit	4	1	3	iviaic	2	iviaic	1	1	2	2	Temate	iviaic	Temare	1	Temate	ividic	Temate	iviaic	17
Academic Admin - Chnatwn/NB			1	! !				<u> </u>		<u> </u>		<u> </u>		<u> </u>		! !			1
Academic Admin - John Adams			4					1											5
Academic Admin - Mission					1				2										3
Academic Administration - Dwntwn				į		1		į		į		į		į		į			1
Accounting			1			1													2
Administrative Services - Regular		1	3	1					3								1		9
Admissions & Records	1		3	1	4	1	1			! !			1	! !				1	13
African Am Scholastic Pgm				1															1
Aircraft Maintenance		1								<u> </u>		<u> </u>		<u> </u>					1
Apprenticeship Program				ļ 			1	ļ 		ļ 		<u> </u>		ļ 		ļ 			1
Asian Amer Pacific Student Success				ļ 			1	ļ 		ļ 		<u> </u>		ļ 		ļ 			1
Associate Dean A (Non Credit)			5	1		1		1	2			<u> </u>				<u> </u>			10
Automotive		1			.			1		1		<u> </u>		<u> </u>		<u> </u>			3
Biological Sciences			1	1	1			 		1	-	 	-	 		 	-		4
Broadcast Electronic Media Arts				<u> </u>		1	-	<u> </u>		1		<u> </u>		<u> </u>		<u> </u>			2
Budget	1		1	4		11	1	-		1	-	 	-	<u> </u>		1	-		2
Buildings & Grounds	1	1	1	4		11		5		1	-	 	-	•		1	-		24
Business-Credit Calworks		1	-		1		1				-	 	-		1		-		3
Career and Technical Education				<u> </u>	1		3	<u> </u>		<u> </u>				<u> </u>	1	<u> </u>	1		4
Chancellor's Office			1		1	1	3										1		3
Channel 75			1	i !	1	1		i !		i !		i !	1	i !		i !			2
Chemistry				1	1	1				ļ		<u> </u>	1	ļ					2
Child Development & Family Studies	3		5	1	1	1		 	7	 		<u> </u>		 		 	1		18
Cinema	3		1	1	1				,	 				 					1
Civic Center Campus			2	<u> </u>				<u> </u>		<u> </u>				<u> </u>		<u> </u>			2
College Publications			3			1		1											5
College Services					1														1
Computer Science	1			!				!								!			1
Continuing Education				<u>.</u>		1		<u>.</u>		ļ				ļ		<u>.</u>			1
Continuing Student Counseling					1				2	1									4
Contract Education				i	1		1	i	1							i			3
Controller	1		1	1			2										1		6
Culinary Arts & Hospitality	1	1	3			1			1	1						1			9
Custodial Services	3	12	30	10	1	1	2	12	2	4							2	4	83
Dean's Office							1			<u> </u>		<u> </u>		<u> </u>					1
Dean's Office - Applied Sciences								1				ļ							1
Disabled Students Program			1	2		1		<u> </u>		<u> </u>		<u> </u>		<u> </u>		<u> </u>			4
Employee Relations							1												1
Engineering & Technology	_		-	<u> </u>	1			<u> </u>	1	<u> </u>	-	<u> </u>	-	<u> </u>		<u> </u>	-		1
English	2		-	 	1			1		 	-	<u> </u>	-	 		 	-		3
Environmental Hort & Floristry EOPS	-		1		1			1	1		-	<u> </u>	-		-		-		3
ESL			1	<u> </u>	1			<u> </u>	1	<u> </u>		 		<u> </u>		<u> </u>			1
ETO (Ed Tech Office)	1		1	1				i		i		<u>i </u>		i		i			2
F/A - BFAP	1			1			1												1
F/A - Scholarship				<u> </u>			1	<u> </u>		<u> </u>		<u> </u>		<u> </u>		<u> </u>			1
Facilities Planning		1	1	<u> </u>			<u> </u>	<u> </u>		<u> </u>		<u>:</u>		<u> </u>		<u> </u>			2
Financial Aid Office	1		4	1	3	1	3	2	3	1		<u> </u>	2				1	1	23
Foreign Languages			†					<u> </u>				<u> </u>	Ť	1		!	Ė		1
Foreign Students/Internatl Students			2		1							<u> </u>							3
Government Relations			1									 							1
Grant Fiscal Services			4	1	1			!		!		<u> </u>		!		!			6
Graphic Communications						1				1			1						3
Health Care Tech				<u> </u>				<u> </u>		İ		į		İ		<u> </u>	1		1
HIV/STD Education Office					1					ļ		ļ		ļ					1
Human Resources	3		1																4
Human Resources - Academic	1																		1
Human Resources - General	2		4	1			2	<u> </u>	3	1			1	<u> </u>	1	<u> </u>			15
Inst Res - Broadcasting					1	2	1												4
Inst. Res - Audio Visual				2	1			į		i !		i ! !		ļ		į			3

FULL-TIME CLASSIFIED Fall Semester 2015 - Employee Data * Ethnic/Gender																			
					0						r								
5	Afr	ican										tive	Otl	ner/			South	neast	
Department / Program	Ame	rican	As	ian	Cauc	asian	Fili	pino	Lati	no/a	Ame	rican	Unkı	nown	Pacific	Island	As	ian	Total
	Female	Male	Female	Male	Female	Male	Female	Male	Female	Male	Female	Male	Female	Male	Female	Male	Female	Male	1
Institute for International Student				1															1
Institutional Sup - Chntwn/NB			2	1															3
Institutional Sup - Dwntw				! !				! !	1	! !		! !		! !					1
Instructional Computer Lab				3															3
International Student Counseling										1									1
ITS			3	6	2	4	1	i !	2	2			1	1					22
ITS-Administration			1	1		1				1									4
Language Center				1															1
Learning Assistance Programs		1			3	1			1	1								1	8
Library	5		9	4	6	2		<u> </u>	1	2				<u> </u>			1		30
Library Information Technology				<u> </u>				! !		! !		<u> </u>		! !			1		1
M&R - Buildings				1		2													3
M&R - Grounds		1		1		1		<u> </u>		1		<u> </u>		<u> </u>					4
M&R - Scheduled Maintenance		<u> </u>		<u> </u>		1		ļ		ļ		<u> </u>		ļ					1
Mail Services		1		<u> </u>		_		2		<u> </u>		<u> </u>		<u> </u>				1	4
Mathematics		<u> </u>	1	<u> </u>	1	2		<u> </u>		1		<u> </u>		<u> </u>			2		7
Matriculation Office		<u> </u>	1	1				1		 		 		! !				1	4
Music	1	<u> </u>	-	<u> </u>	1			ļ	ļ .	1		<u> </u>		ļ					2
New Student Counseling	2	<u> </u>	1	<u> </u>	.			-	1	-		<u> </u>		-					4
NSF-Biolink-MPICT		-		 	1	-		-		-		 		 					1
Nursing - Licensed Vocational		<u> </u>		<u> </u>		l		ļ		ļ		<u> </u>		ļ					1
Nursing-RN		ļ	1	<u> </u>				<u> </u>		<u> </u>		<u> </u>		<u> </u>					1
Other Services		ļ		3		5		ļ		1				<u> </u>					9
Outreach & Recruitment Services	1	<u> </u>						ļ 1						ļ 1					1
Payroll	1		6	1	1	1	1	-	1	3				-					15
Physical Education & Dance	1	1	1	1	1	1		<u> </u>		<u> </u>		<u> </u>		-		1			7
Professional Development		.		4			1			10								-	1
Public Safety	2	4	1	4		7	1	1	1	10				1				2	34
Purchasing				1	1	1				1									4
Research and Planning	-			1		1			1			<u> </u>							3
Retention Program		-	1	<u> </u>				<u> </u>		<u> </u>		<u> </u>		<u> </u>			I		1
School of Behav Sci, Soc Sci & Mult		-	1				1	<u> </u>		<u> </u>				<u> </u>					1
School of Bus, Tech, Fashion & Hosp		<u> </u>		<u> </u>			1	<u> </u>	1	<u> </u>		<u> </u>		<u> </u>					1
School of English & Foreign Languag		!	1					-	1	-				-					1
School of ESL, Intl Ed & Trans Stud	-		1	<u> </u> 	-			<u> </u>		<u> </u>		<u> </u> 		<u> </u>					1
School of Health, PE & Social Servs	-	<u> </u>		<u> </u>	1			<u> </u>		<u> </u>		<u> </u>		<u> </u>					1
School of Science, Tech, Engr&Math School of Vis&Perf Arts, Jour&Speec	1				1														2
	1	-			1			<u> </u>	1	<u> </u>				<u> </u>					1
Social Sciences Southeast Campus	2	<u> </u>		<u> </u> 			1	! !	1	! !		<u> </u> 	-	! !					3
Student Activities				<u> </u>	1		1	<u> </u>		<u> </u>		<u> </u>		<u> </u>					1
Student Affairs		-		<u> </u>	1			! !	1	! !		<u> </u>		! !					2
Student Affairs Office		 		 	1			 	1	 		 	1	 					1
Student Health	-	 	2	 		2		1		 		 	1	 					5
Student Services - Chntwn/NB				<u> </u>		-		1		<u> </u>		<u> </u>		<u> </u>				1	1
Student Services - Childwin NB Student Services - Dwntwn	1	1	1	<u> </u>				<u> </u>		<u> </u>		<u> </u>		<u> </u>					2
Student Services - John Adams	1		1					<u> </u>		<u> </u>				<u> </u>					1
Study Abroad Program		<u> </u>	1	<u> </u>	1			<u> </u>		<u> </u>		<u> </u>							1
Tenure Review				<u>: </u>	1			1		!		<u>: </u>		!					2
Testing	1	 		1	1		1	1	1	-		 		-					4
Theater Arts		 				1			 			 		 					1
Title 5/EEO/ADA Compliance Office	1	<u> </u>					1	 		 				 					1
Transfer Counseling			1	 				ļ		ļ		 		<u> </u>					1
Transitional Studies					1														1
TRC/SLIAG(ABE)		<u> </u>		 				İ		İ		 		<u> </u>			1		1
VETS - Veteran Resource Center				 				<u> </u>		1		 		<u> </u>					1
Vice Chancellor Academic Affairs	1		2	!	1		1					!							4
Vice Chancellor Admn/Finance													1						1
Vice Chancellor Student Development				<u> </u>			2	ļ		ļ		<u> </u>		ļ					2
SUB-TOTAL	42	27	124	62	52	62	35	32	43	41	0	0	9	4	2	3	14	12	<u> </u>
TOTAL		59		86	1			57		34		0	_	3		5		6	564

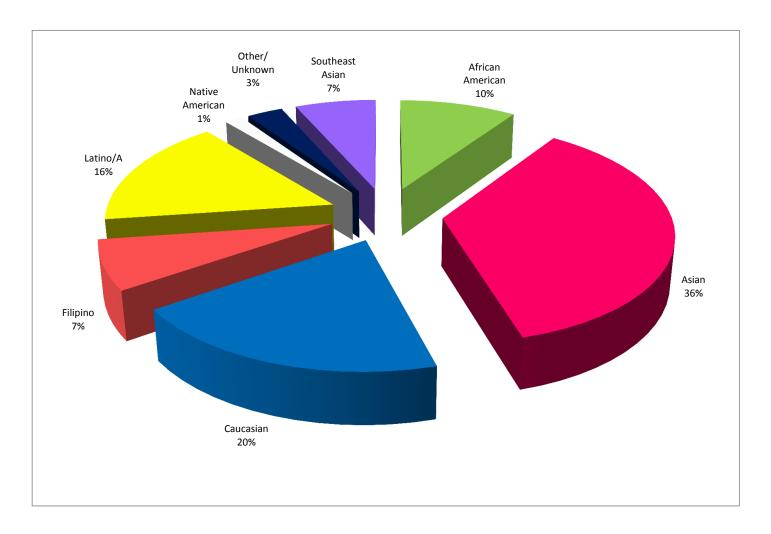
					F	ULL-1	TIME C	LASS	IFIED										
					Fall So	emeste	r 2015 -	Emplo	oyee Da	ta *									
	Ethnic/Gender Nation Other/ Southeast																		
Department / Program African Native Other/ Southeast												Total							
Department / 1 logram	Ame	rican	Asi	an	Cauc	asian	Filip	ino	Latin	no/a	Ame	rican	Unkn	own	Pacific	Island	Asi	an	Total
	Female	Male	Female	Male	Female	Male	Female	Male	Female	Male	Female	Male	Female	Male	Female	Male	Female	Male	
PERCENTAGE	12	%	33	%	20)%	12	%	15	%	00	%	29	6	19	6	59	%	

PART-TIME CLASSIFIED

(Fall 2015 Staff Data)

ETHNIC / GENDER / AFFIRMATIVE ACTION DATA

	AFR	ICAN									NAT	TIVE	OTI	IER/	PAC	CIFIC	SOUT	HEAST	TOTAL	FILLED
	AMEI	RICAN	AS	IAN	CAUC	ASIAN	FILI	PINO	LATI	NO/A	AMEI	RICAN	UNKN	NOWN	ISLA	NDER	AS	IAN	POSI	TIONS
	#	PCT.	#	PCT.	#	PCT.	#	PCT.	#	PCT.	#	PCT.	#	PCT.	#	PCT.	#	PCT.	#	PCT.
FEMALE	9	7%	31	23%	15	11%	8	6%	14	10%	1	1%	3	2%	0	0%	7	5%	88	65%
MALE	4	3%	18	13%	12	9%	2	1%	8	6%	1	1%	1	1%	0	0%	2	1%	48	35%
TOTAL	13	10%	49	36%	27	20%	10	7%	22	16%	2	1%	4	3%	0	0%	9	7%	136	100%
DISABLED	1	1%	2	1%	1	1%	0	0%	0	0%	0	0%	0	0%	0	0%	1	1%	5	4%
VETERAN	0	0%	2	1%	0	0%	0	0%	0	0%	0	0%	0	0%	0	0%	0	0%	2	1%
GAY/LESBIA	0	0%	0	0%	1	1%	0	0%	0	0%	0	0%	0	0%	0	0%	0	0%	1	1%



						ART-T				4 14									
	1				Fall S	emester	2015 -		oyee Da										
D / D	Ethnic/Gender															Total			
Department / Program		ican		Asian		Caucasian		Filipino		Latino/a		Native		Other/		Pacific Island		 	
	Female	Male			Female	Male	Female	Male	Female	Male	Female	Male	Female	Male	Female	Male	Female	Male	
A & R Dean's Office - Credit	1	į	1	1		į		<u> </u>	1	<u> </u>		<u> </u>		<u> </u>		į		<u> </u>	4
Academic Admin - Chnatwn/NB		<u> </u>		1				<u> </u>		<u> </u>		<u> </u>		<u> </u>		<u>i</u> I		<u> </u>	1
Academic Admin - John Adams			-	İ		1		<u> </u>		-		-		-		<u> </u>		 	1
Academic Senate		<u> </u>	-	<u> </u>		<u> </u>								<u> </u>		<u> </u>	1	<u> </u>	1
Admin of Justice/Fire Science		} }	-			<u> </u>	1	<u> </u>								ļ			1
Administrative Services - Regular		<u> </u>		1		į		 	1	1		-		<u> </u>		<u> </u>		1	4
Articulation		<u> </u>	1			<u> </u>		ļ		ļ		ļ		ļ		ļ		<u> </u>	1
Associate Dean A (Non Credit)		<u> </u>	3	1		<u> </u>		<u> </u>						-		<u> </u>	1	<u> </u>	5
Automotive		1	1	2		<u> </u>	1	1								<u> </u>		<u> </u>	6
Biological Sciences		<u> </u>		<u> </u>	1	<u> </u>		<u> </u>		ļ		ļ		ļ		<u> </u>		<u> </u>	1
Broadcast Electronic Media Arts		1		<u> </u>		<u> </u>		<u> </u>		<u> </u>		<u> </u>		<u> </u>		<u> </u>		<u> </u>	1
Buildings & Grounds				1		į		ļ								ļ .		<u> </u>	1
Business-NC		<u> </u>	1	ļ		ļ				<u> </u>		<u> </u>		<u> </u>				<u> </u>	1
Child Development & Family Studies	4	<u> </u>	4	<u> </u>		<u> </u>		<u> </u>	4	<u> </u>		<u> </u>		<u> </u>		<u> </u>	2	<u> </u>	14
Citizenship	-	<u> </u>	1	<u> </u>		<u> </u>									<u> </u>	<u> </u>	<u> </u>	<u> </u>	1
Continuing Student Counseling		<u> </u>		<u> </u>		<u> </u>		<u> </u>	1	<u> </u>		<u> </u>		<u> </u>		<u> </u>		<u> </u>	1
Culinary Arts & Hospitality		<u> </u>	1	2				1		<u> </u>	3								
Disabled Students Program		ļ	2	<u> </u>	4	2	2	<u> </u>		1		<u> </u>		<u> </u>		ļ	1	<u> </u>	12
Engineering & Technology		<u> </u>		<u> </u>		<u> </u>				1						<u> </u>			1
English		į	2	į	2	1			1							į		<u> </u>	6
ESL		ļ	2	ļ		ļ				ļ		ļ		ļ				Ì	2
GED/Assessment Center		ļ								1				1				İ	1
Health Care Tech				İ		İ							1					İ	1
Health Education				ļ		1													1
Human Resources - General		ļ		l		l	1											1	1
Inst Res - Broadcasting		į		į		į		Ì	1	į		į		į		į		İ	1
Institute for International Student				1		į										į		ļ .	1
Institutional Sup - Chntwn/NB				2		ļ												İ	2
Interdisciplinary Studies (IDST)		į	1	İ		İ										İ		İ	1
ITS		<u> </u>	1	1		<u> </u>		ļ		ļ		ļ		ļ		<u> </u>		!	2
ITS-Administration		!		!		1		1		1		1		!		!		<u> </u>	1
Learning Assistance Programs		ļ	1	ļ		1		l		ļ		ļ	1	ļ		ļ		1	3
Library		į	1	į		<u> </u>							<u> </u>	İ		į		!	1
Mathematics	1				1			 		2		1		-				<u> </u>	5
MESA Program	1 -		1	 	1	 		1		-		1				<u> </u>		!	1
Mission Campus		<u> </u>	1	ļ		ļ			2							ļ		!	2
New Student Counseling		<u> </u>	2	ļ		ļ		 	_	<u> </u>		<u> </u>		<u> </u>		<u> </u>		 	2
NSF-Biolink-MPICT	1	ļ		ļ		ļ		 								<u> </u>		<u> </u>	1
Payroll	+ -	<u> </u>	1	<u> </u>		<u> </u>		 		<u> </u>		<u> </u>		<u> </u>		<u> </u>		 	1
Physical Education & Dance	+	1	+ -					 	1	 		 		 		 		 	2
Public Safety		<u> </u>	1	2		<u>i</u>		<u> </u>	1	<u> </u>		<u> </u>		<u> </u>		<u>i </u>		<u> </u>	2
Southeast Campus		-	1			-		 		 		 		 		-		<u> </u>	1
Student Activities		1	1	1	1	<u> </u> 		 		-		-		 		<u> </u>		 	4
Student Health		1	1	1	1	<u> </u>		-		1		-		-		<u> </u>		 	2
	1	 		1		<u> </u>		<u> </u>		1		<u> </u>		<u> </u>		 	1	 	1
Student Services - John Adams Student Services - Mission	-	<u> </u>	+	<u> </u>		<u> </u>		 		1		 		 		<u> </u>	1	<u> </u>	1
Student Services - Mission	1	<u> </u>	1	<u> </u>	1	<u> </u>		1		1		 		 		<u> </u>		<u> </u>	4
Testing Theater Arts	1	<u> </u>	1	ļ	1	ļ		1		 		 		1		ļ		 	1
Theater Arts Transitional Studies	1	<u> </u>	1	<u> </u>	3	2		<u> </u>	2	<u> </u>		<u> </u>		1		<u> </u>		<u> </u>	9
Transitional Studies	1	<u> </u>	1	4	3	2	1	 					1	 		<u> </u>		1	
TRC/SLIAG(ABE)	-	 		1		 	1	 		-		-	1	 		 		1	4
Tulay	-	 		<u> </u>		<u> </u>	2	<u> </u>		<u> </u>	<u> </u>	<u> </u>		<u> </u>	ļ	<u> </u>	ļ	 	2
VETS - Veteran Resource Center	-	į	1	į	<u> </u>	<u> </u>		<u> </u>		<u> </u>	1	<u> </u>		<u> </u>		į		<u> </u>	1
Vice Chancellor Student Development	-	<u> </u>		<u> </u>	2	3		<u> </u>		<u> </u>		<u> </u>		<u> </u>		<u> </u>		<u> </u>	5
Workforce-Job Development	<u> </u>	<u> </u>		<u> </u>	<u> </u>	<u> </u>			<u> </u>	<u> </u>	<u> </u>	<u> </u>		<u> </u>		<u> </u>	1	<u> </u>	1
SUB-TOTAL	9	4	31	18	15	12	8	2	14	8	1	1	3	1	0	0	7	2	_
TOTAL	13		49		27		10		22		2		4		0		9		136
PERCENTAGE	1	0%	3	6%	2	0%	7	'%	16	6%	1	.%	3	%	C)%	7	7%	